

State Fiscal Year 2022 Individual Quality Review

Metro Region #2 Findings

FINAL: 1.5.2022



Class Members: 133 (Metro region at the time the sample was selected)

FY22 Metro 2 Sample: 9 (6.8%)

[one class member was re-scheduled for the Metro 3 round]

6 Case Management Agencies in the Sample

Agency	# in sample
A New Vision	1
A Step Above	1
NMQCM	2
Cariño	1
Peak	1
Unidas	3



11 Community Inclusion (CI) and Residential Providers in the sample:

Provider:	<u>CI #:</u>	<u>RES #:</u>
Adelante	1	1
Active Solutions	1	0
Advocacy Partners	1	0
Alegria	0	1
At Home Advocacy	0	1
Bright Horizons	0	1
CFC	1	0
Expressions of Life	0	1
LLCP	2	2
Solana Care	1	1
The New Beginnings	0	1
None	2	0



Class Members with Immediate or Special Needs

Individuals Needing Immediate Attention: 2 (22% of sample)

Individuals for whom urgent health, safety, environment and/or abuse/neglect/exploitation issues were identified which the team is not successfully and actively in the process of addressing in a timely fashion

Individuals Needing Special Attention: 5 (56% of sample)

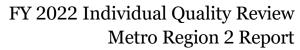
Individuals for whom issues have been identified that, if not effectively addressed, are likely to become an urgent health and safety concern

In 2020 (FY2021) the Metro sample had 11 Immediate Attention (28.6%) and 18 Special Attention (51.4%) (35 people in the sample)
In 2019 the Metro sample had 22 Immediate Attention (46%) and 23 Special Attention (48%) (48 people in the sample)
In 2018 the Metro sample had 17 Immediate Attention (35%) and 20 Special Attention (35%). (47 people in the sample)
In 2017 the Metro sample had 9 Immediate Attention (35%) and 9 Special Attention (35%). (26 people in the sample)
In 2016 the Metro sample had 2 Immediate Attention (4%) and 9 Special Attention (18%). (49 people in the sample)
In 2015 there were 10 Immediate Attention (20%); 16 Special Attention (32%) and 2 IRs filed (4%). (50 people in the sample)
In 2014 there were 5 Immediate Attention (11%), 6 Special Attention (13%) and 1 IR filed (2%). (47 people in the sample)
In 2013 there were 3 Immediate Attention (6%) and 12 Special Attention (26%). (47 people in the sample)
In 2010 there were 6 Immediate Attention (12%) and 9 Special Attention (18%). (50 people in the sample)
In 2010 there were 7 Immediate Attention (14%) and 10 Special Attention (20%). (49 people in the sample)
In 2008 there were 5 Immediate Attention (11%) and 10 Special Attention (21%). (47 people in the sample)
In 2007 there were 2 Immediate Attention (4%) and 5 Special Attention (10%). (49 people in the sample)
In 2006 there were 0 Immediate Attention and 8 Special Attention (16%). (49 people in the sample)
In 2005 there were 3 Immediate Attention (7%) and 7 Special Attention (16%). (43 people in the sample)





	CASE MANAGEMENT								
Question	2017 (sample=26)	2018 (sample=47)	2019 (sample=48)	2020 (sample=33 DDW)	2021 (sample=10)	2022 (Sample = 9)			
24. Does the case manager "know" the person? CPRQ26; '17IQR#8c, '18IQR24	69% Yes (18) 15% Many (4) 15% Need Impv (4)	85% Yes (40) 11% Many (5) 4% Needs Impv (2)	85% Yes (41) 15% Many (7)	78.8% Yes (26) 21.2% Many (7)	90% Yes (9) 10% Many (1)	88.9% Yes (8) 11.1% Many (1)			
25. Does the case manager understandhis/her role/job? CPRQ27 '17IQR#16, '18IQR25	4% Yes (1) 58% Many (15) 38% Need Impv (10)	26% Yes (12) 49% Many (23) 26% Needs Impv (12)	29% Yes (14) 54% Many (26) 17% Needs Impv (8)	9.1% Yes (3) 72.7% Many (24) 18.2% Needs Impv (6)	20% Yes (2) 60% Many (6) 20% Needs Impv (2)	0% Yes 77.8% Many (7) 22.2% Needs Impv (2)			
26. Is the case manager available to the person? CPRQ29; '17IQR#16a, '18IQR27	81% Yes (21) 12% Many (3) 8% Need Impv (2)	66% Yes (31) 32% Many (15) 2% Needs Impv (1)	90% Yes (43) 10% Many (5)	78.8% Yes (26) 21.2% Many (7)	70% Yes (7) 30% Many (3)	77.8% Yes (7) 22.2% Many (2)			
27. Was the case manager able to describe the person's health related needs? CPRQ30, ,'18IQR28		66% Yes (31) 23% Many (11) 11% Needs Impv (5)	54% Yes (26) 35% Many (17) 10% Needs Impv (5)	33.3% Yes (11) 60.6% Many (20) 6.1% Needs Impv (2)	40% Yes (4) 60% Many (6)	66.7% Yes (6) 33.3% Many (3)			
28. Does the case manager have an appropriate expectation of growth for this person? CPRQ31, '18IQR29		70% Yes (33) 26% Many (12) 2% Needs Impv (1) 2% No (1)	83% Yes (40) 17% Many (8)	81.8% Yes (27) 9.1% Many (3) 6.1% Needs Impv (2) 3% No (1)	90% Yes (9) 10% Many (1)	88.9% Yes (8) 11.1% Many (1)			
29. Does the case management record contain documentation that the case manager is monitoring and tracking the delivery of services as outlined in the ISP? CPRQ32; '17IQR#16b, '18IQR30	8% Yes (2) 35% Many (9) 46% Need Impv (12) 12% No (3)	11% Yes (5) 49% Many (23) 40% Needs Impv (19)	21% Yes (10) 54% Many (26) 25% Needs Impv (12)	9.1% Yes (3) 72.7% Many (24) 18.2% Needs Impv (6)	20% Yes (2) 60% Many (6) 20% Needs Impv (2)	22.2% Yes (2) 55.6% Many (5) 22.2% Needs Impv (2)			
30. Does the case manager provide case management services at the level needed by this person? CPRQ33; '17IQR#16c, '18IQR31	38% Yes (10) 31% Many (8) 31% Need Impv (8)	19% Yes (9) 51% Many (24) 30% Needs Impv (14)	29% Yes (14) 56% Many (27) 15% Needs Impv (7)	6.1% Yes (2) 75.8% Many (25) 18.1% Needs Impv (6)	10% Yes (1) 70% Many (7) 20% Needs Impv (2)	11.1% Yes (1) 66.7% Many (6) 22.2% Needs Impv (2)			



XOR

	EMPLOYMENT AND DAY									
Question	2017 (sample=26)	2018 (sample=47)	2019 (sample=48)	2020 (sample=33 DDW)	2021 (sample=10)	2022 (Sample = 9)				
31. Does the direct services staff "know" the person? CPRQ35; '17IQR#8a, '18IQR33	79% Yes (19) 13% Many (3) 8% Need Impv (2) (2 N/A)	96% Yes (43) 2% Many (1) 2% Needs Impv (1)	89% Yes (42) 9% Many (4) 2 Needs Impv (1) (1 not scored)	87.1% Yes (27) 12.9% Many (4) (2 N/A)	87.5% Yes (7) 12.5% Many (1) (2 CND)	66.7% Yes (4) 33.3% Many (2) (3 NA)				
32. Does the direct service staff have input into the person's ISP? CPRQ36, '18IQR34		76% Yes (34) 13% Many (6) 9% Needs Impv (4) 2% No (1)	60% Yes (28) 34% Many (16) 2% Needs Impv (1) 4% No (2) (1 not scored)	83.9% Yes (26) 12.9% Many (4) 3.2% Needs Impv (1) (2 N/A)	87.5% Yes (7) 12.5% Many (1) (2 CND)	66.6% Yes (4) 16.7% Needs Impv (1) 16.7% No (1) (3 NA)				
33. Did the direct service staff receive training on implementing this person's ISP? CPRQ37, '18IQR35		78% Yes (35) 20% Many (9) 2% Needs Imp (1)	62% Yes (29) 32% Many (15) 6% Needs Impv (3) (1 not scored)	28.1% Yes (9) 59.4% Many (19) 9.4% Needs Impv (3) 3.1% No (1) (1 N/A)	62.5% Yes (5) 25% Many (2) 12.5% Needs Impv (1) (2 CND)	50% Yes (3) 50% Many (3) (3 NA)				
34. Was the direct service staff able to describe this person's health-related needs? CPRQ38, '18IQR36		58% Yes (26) 22% Many (10) 20% Needs Impv (9)	53% Yes (25) 28% Many (13) 19% Needs Impv (9) (1 not scored)	15.6% Yes (5) 75% Many (24) 9.4% Needs Impv (3) (1 N/A)	12.5% Yes (1) 62.5% Many (5) 25% Needs Impv (2) (2 CND)	16.7% Yes (1) 83.3% Many (5) (3 NA)				
35. Was the direct service staff able to describe his/her responsibilities in providing daily care/supports to the person? CPRQ39, '18IQR37		67% Yes (30) 29% Many (13) 4% Needs Impv (2)	66% Yes (31) 30% Many (14) 4% Needs Impv (2) (1 not scored)	28.2% Yes (9) 65.6% Many (21) 3.1% Needs Impv (1) 3.1% No (1) (1 N/A)	50% Yes (4) 50% Many (4) (2 CND)	0% Yes 100% Many (6) (3 NA)				
35a. Was the direct service staff able to provide specific information regarding the person's daily activities? CPRQ39a, '18IQR37a		93% Yes (42) 4% Many (2) 2% No (1)	91% Yes (43) 6% Many (3) 2% Needs Impv (1) (1 not scored)	83.9% Yes (26) 16.1% Many (5) (2 N/A)	75% Yes (6) 25% Many (2) (2 CND)	50% Yes (3) 50% Many (3) (3 NA)				
35b. Can the direct service staff describe his/her responsibilities in implementing this person's ISP, including outcomes, action plans, and WDSIs? CPRQ39b, '18IQR37b		69% Yes (31) 20% Many (9) 11% Needs Impv (5)	68% Yes (32) 26% Many (12) 6% Needs Impv (3) (1 not scored)	38.7% Yes (12) 54.8% Many (17) 6.5% Needs Impv (2) (2 N/A)	62.5% Yes (5) 25% Many (2) 12.5% Needs Impv (1) (2 CND)	16.7% Yes (1) 66.6% Many (4) 16.7% Needs Impv (1) (3 NA)				



EMPLOYMENT AND DAY (continued)								
Question	2017 (sample=26)	2018 (sample=47)	2019 (sample=48)	2020 (sample=33 DDW)	2021 (sample=10)	2022 (Sample = 9)		
36. Did the direct service staff have training on the provider's complaint process and how to report abuse, neglect and exploitation? CPRQ41, '18IQR39		82% Yes (37) 18% Many (8)	96% Yes (45) 2% Many (1) 2% No (1) (1 not scored)	100% Yes (31) (2 N/A)	75% Yes (6) 12.5% Needs Impv (1) 12.5% No (1) (2 CND)	83.3% Yes (5) 16.7% No (1) (3 NA)		
37. Does the direct service staff have an appropriate expectation of growth for this person? CPRQ42, '18IQR40		71% Yes (32) 20% Many (9) 7% Needs Impv (3) 2% No (1)	70% Yes (33) 17% Many (8) 6% Needs Impv (3) 6% No (3) (1 not scored)	93.6% Yes (29) 3.2% Many (1) 3.2% No (1) (2 N/A)	87.5% Yes (7) 12.5% Many (1) (2 CND)	66.7% Yes (4) 33.3% Many (2) (3 NA)		
38. Does the person's day/work environment generally clean, free of safety hazards and conducive to the work/activity intended? CPRQ43, '18IQR41		93% Yes (42) 7% Many (3)	82% Yes (32) 8% Many (3) 10% Needs Impv (4) (8 CND, 1 not scored)	100% Yes (6) (27 CND)	(10 CND)	100% Yes (1) (3 NA) (5 CND)		



FY 2022 Individual Quality Review Metro Region 2 Report

Findings by Area

Question	2017 (sample=26)	2018 (sample=47)	2019 (sample=48)	2020 (sample=33 DDW)	2021 (sample=10)	2022 (Sample = 9)
39. Does the residential direct services staff "know" the person? CPRQ44; '17IQR#8b, '18IQR42	85% Yes (22) 8% Many (2) 8% Need Impv (2)	94% Yes (44) 4% Many (2) 2% Needs Impv (1)	88% Yes (42) 10% Many (5) 2% Needs Impv (1)	93.9% Yes (31) 6.1% Many (2)	90% Yes (9) 10% Many (1)	77.8% Yes (7) 22.2% Many (2)
40. Does the direct service staff have input into the person's ISP? CPRQ45, '18IQR43		83% Yes (39) 6% Many (3) 4% Needs Impv (2) 6% No (3)	83% Yes (40) 2% Many (1) 15% No (7)	78.8% Yes (26) 18.2% Many (6) 3% No (1)	70% Yes (7) 20% Many (2) 10% Needs Impv (1)	100% Yes (9)
41. Did the direct service staff receive training on implementing this person's ISP? CPRQ46, '18IQR44		87% Yes (41) 9% Many (4) 4% Needs Impv (2)	63% Yes (30) 23% Many (11) 15% Needs Impv (7)	33.3% Yes (11) 63.6% Many (21) 3.1% Needs Impv (1)	50% Yes (5) 50% Many (5)	33.3% Yes (3) 66.7% Many (6)
42. Is the residence safe for individuals (void of hazards)? CPRQ47, '18IQR45		87% Yes (41) 9% Many (4) 4% Needs Impv (2)	88% Yes (37) 7% Many (3) 5% Needs Impv (2) (6 CND)	90.9% Yes (30) 6.1% Many (2) 3% No (1)	70% Yes (7) 30% Many (3)	100% Yes (9)
43. Was the residential direct service staff able to describe this person's health-related needs? CPRQ48, '18IQR46		57% Yes (27) 34% Many (16) 9% Needs Impv (4)	54% Yes (26) 33% Many (16) 13% Needs Impv (6)	24.2% Yes (8) 63.6% Many (21) 12.2% Needs Impv (4)	20% Yes (2) 60% Many (6) 20% Needs Impv (2)	22.2% Yes (2) 77.8% Many (7)
44. Was the direct service staff able to describe his/her responsibilities in providing daily care/supports to the person? CPRQ49, '18IQR47		74% Yes (35) 23% Many (11) 2% Needs Impv (1)	60% Yes (29) 29% Many (14) 10% Needs Impv (5)	27.3% Yes (9) 72.7% Many (24)	50% Yes (5) 50% Many (5)	22.2% Yes (2) 77.8% Many (7)
44a. Was the direct service staff able to provide specific information regarding the person's daily activities? CPRQ49a, '18IQR47a		91% Yes (43) 9% Many (4)	88% Yes (42) 10% Many (5) 2% No (1)	93.9% Yes (31) 6.1% Many (2)	80% Yes (8) 20% Many (2)	88.9% Yes (8) 11.1% Many (1)
44b. Can the direct service staff describe his/her responsibilities in implementing this person's ISP, including outcomes, action plans, and WDSIs? CPRQ49b, '18IQR47b		74% Yes (35) 23% Many (11) 2% No (1)	60% Yes (29) 25% Many (12) 13% Needs Impv (6) 2% No (1)	27.3% Yes (9) 69.7% Many (23) 3% Needs Impv (1)	50% Yes (5) 50% Many (5)	22.2% Yes (2) 66.7% Many (6) 11.1% Needs Impv (1) 8

RESIDENTIAL



RESIDENTIAL (continued)								
Question	2017 (sample=26)	2018 (sample=47)	2019 (sample=48)	2020 (sample=33 DDW)	2021 (sample=10)	2022 (Sample = 9)		
45. Did the direct service staff have training on the provider's complaint process and how to report abuse, neglect and exploitation? CPRQ51, '18IQR49		98% Yes (46) 2% Needs Impv (1)	94% Yes (45) 6% No (3)	90.9% Yes (30) 6.1% Many (2) 3% Needs Impv (1)	100% Yes (10)	88.9% Yes (8) 11.1% No (1)		
46. Does the residential direct service staff have an appropriate expectation of growth for this person? CPRQ52, '18IQR50		74% Yes (35) 17% Many (8) 4% Needs Impv (2) 4% No (2)	83% Yes (39) 11% Many (5) 6% Needs Impv (3) (1 CND)	84.8% Yes (28) 3% Many (1) 6.1% Needs Impv (2) 6.1% No (2)	80% Yes (8) 10% Many (1) 10% No (1)	100% Yes (9)		
47. Does the person's residential environment offer a minimal level of quality of life? CPRQ53, '18IQR51		83% Yes (39) 13% Many (6) 4% Needs Impv (2)	88% Yes (36) 5% Many (2) 7% Needs Impv (3) (7 CND)	81.8% Yes (27) 15.2% Many (5) 3% Needs Impv (1)	80% Yes (8) 20% Many (2)	66.7% Yes (6) 33.3% Many (3)		



		HEA	LTH			
Question	2017 (sample=26)	2018 (sample=47)	2019 (sample=48)	2020 (sample=33 DDW)	2021 (sample=10)	2022 (Sample = 9)
48. Overall, were the team members interviewed able to describe the person's health-related needs? CPRQ54; '17IQR#21b, '18IQR52	73% Yes (19) 19% Many (5) 8% Need Impv (2)	34% Yes (16) 57% Many (27) 9% Needs Impv (4)	33% Yes (16) 56% Many (27) 10% Needs Impv (5)	9.1% Yes (3) 84.8% Many (28) 6.1% Needs Impv (2)	10% Yes (1) 80% Many (8) 10% Needs Impv (1)	11.1% Yes (1) 88.9% Many (8)
49. Is there evidence that the IDT discussed the person's health related issues? CPRQ55; '17IQR#21, '18IQR53	12% Yes (3) 69% Many (8) 19% Need Impv (5)	28% Yes (13) 47% Many (22) 26% Needs Impv (12)	42% Yes (20) 40% Many (19) 19% Needs Impv (9)	9.1% Yes (3) 72.7% Many (24) 18.2% Needs Impv (6)	10% Yes (1) 90% Many (9)	33.3% Yes (3) 66.7% Many (6)
50. Was the eChat updated timely? '17IQR#18g, '18IQR54	23% Yes (6) 42% Many (11) 35% Need Impv (9)	51% Yes (24) 15% Many (7) 26% Needs Impv (12) 9% No (4)	19% Yes (9) 71% Many (34) 8% Needs Impv (4) 2% No (1)	9.1% Yes (3) 87.9% Many (29) 3% Needs Impv (1)	20% Yes (2) 80% Many (8)	22.2% Yes (2) 77.8% Many (7)
50a. Is the eChat updated timely with the ISP and after changes in condition?			65% Yes (31) 19% Many (9) 10% Needs Impv (5) 6% No (3)	78.8% Yes (26) 15.2% Many (5) 3% Needs Impv (1) 3% No (1)	80% Yes (8) 10% Many (1) 10% No (1)	66.7% Yes (6) 22.2% Many (2) 11.1% No (1)
50b. Is the eChat complete?			40% Yes (19) 52% Many (25) 8% Needs Impv (4)	36.4% Yes (12) 57.5% Many (19) 6.1% Needs Impv (2)	50% Yes (5) 50% Many (5)	33.3% Yes (3) 66.7% Many (6)
50c. Is the eChat accurate?			38% Yes (18) 46% Many (22) 15% Needs Impv (7) 2% No (1)	21.2% Yes (7) 45.5% Many (15) 33.3% Needs Impv (11)	30% Yes (3) 60% Many (6) 10% Needs Impv (1)	33.3% Yes (3) 66.7% Many (6)



	HEALTH (continued)								
Question	2017 (sample=26)	2018 (sample=47)	2019 (sample=48)	2020 (sample=33 DDW)	2021 (sample=10)	2022 (Sample = 9)			
51. Are all of the individual's needed medical treatments, including routine, scheduled and chronic needs, timely received? 17IQR#19, '18IQR55	23% Yes (6) 46% Many (12) 31% Need Impv (8)	32% Yes(15) 45% Many (21) 21% Needs Impv (10) 2% No (1)	38% Yes (18) 56% Many (27) 6% Needs Impv (3)	27.2% Yes (9) 66.7% Many (22) 6.1% Needs Impv (2)	50% Yes (5) 40% Many (4) 10% Needs Impv (1)	33.3% Yes (3) 55.6% Many (5) 11.1% Needs Impv (1)			
52. Has the individual received all age and gender appropriate health screening/immunizations in accordance with national best practice and/or as recommended(Does the individual receive routine/scheduled medical treatment? 17IQR#19a, '18IQR56)	56% Yes (14) 28% Many (7) 16% Need Impv (4) (1 CND)	43% Yes (20) 43% Many (20) 15% Needs Impv (7)	27% Yes (13) 52% Many (25) 17% Needs Impv (8) 4% No (2)	9.1% Yes (3) 72.7% Many (24) 18.2% Needs Impv (6)	0% Yes 90% Many (9) 10% Needs Impv (1)	11.1% Yes (1) 66.7% Many (6) 11.1% Needs Impv (1) 11.1% No (1)			
53. Does the individual receive medication as prescribed? 17IQR#19e, '18IQR57	68% Yes (17) 8% Many (8) 24% Need Impv (6) (1 CND)	45% Yes (21) 36% Many (17) 17% Needs Impv (8) 2% No (1)	42% Yes (20) 23% Many (11) 35% Needs Impv (17)	12.1% Yes (4) 51.5% Many (17) 36.4% Needs Impv (12)	0% Yes 70% Many (7) 30% Needs Impv (3)	11.1% Yes (1) 55.6% Many (5) 33.3% Needs Impv (3)			
54. Are nursing services provided as needed by the individual? 17IQR#20, '18IQR59	4% Yes (1) 35% Many (9) 62% Needs Impv (16)	30% Yes (14) 30% Many (14) 38% Needs Impv (18) 2% No (1)	15% Yes (7) 46% Many (22) 40% Needs Impv (19)	0% Yes 78.8% Many (26) 21.2% Needs Impv (7)	10% Yes (1) 90% Many (9)	0% Yes 55.6% Many (5) 44.4% Needs Impv (4)			
55. Is the CARMP consistent with recommendations in other healthcare documents? (Is the CARMP is accurate? '17IQR#21f, '18IQR60)	64% Yes (14) 9% Many (2) 27% Needs Impv (6) (2 N/A, 2 CND)	34% Yes (14) 46% Many (19) 15% Needs Impv (6) 5% No (2) (6 N/A)	40% Yes (17) 29% Many (12) 29% Needs Impv (12) 2% No (1) (6 N/A)	10.3% Yes (3) 62.1% Many (18) 24.2% Needs Impv (7) 3.4% No (1) (4 N/A)	30% Yes (3) 60% Many (6) 10% Needs Impv (1)	55.6% Yes (5) 33.3% Many (3) 11.1% No (1)			
56. Is the CARMP consistently implemented as intended? '18IQR61		65% Yes (26) 28% Many (11) 8% Needs Impv (3) (6 N/A 1 CND)	50% Yes (21) 40% Many (17) 10% Needs Impv (4) (6 N/A)	34.5% Yes (10) 55.2% Many (16) 10.3% Needs Impv (3) (4 N/A)	60% Yes (6) 40% Many (4)	62.5% Yes (5) 37.5% Many (3)			



	HEALTH (continued)									
Question	2017 (sample=26)	2018 (sample=47)	2019 (sample=48)	2020 (sample=33 DDW)	2021 (sample=10)	2022 (Sample = 9)				
57. Are the person's health supports / needs being adequately addressed? CPRQ56; '17IQR#19, '18IQR62		6% Yes (3) 45% Many (21) 47% Needs Impv (22) 2% No (1)	13% Yes (6) 81% Many (39) 6% Needs Impv (3)	12.2% Yes (4) 84.8% Many (28) 3% Needs Impv (1)	0% Yes 100% Many (10)	11.1% Yes (1) 88.9% Many (8)				
57a. Are assessment recommendations followed up on in a timely way?			46% Yes (22) 48% Many (23) 6% Needs Impv (3)	24.2% Yes (8) 63.7% Many (21) 12.1% Needs Impv (4)	10% Yes (1) 70% Many (7) 20% Needs Impv (2)	22.2% Yes (2) 55.6% Many (5) 22.2% Needs Impv (2)				
57b. Were needed equipment/communication devices delivered timely?			66% Yes (27) 22% Many (9) 12% Needs Impv (5) (7 N/A)	65.4% Yes (17) 26.9% Many (7) 7.7% Needs Impv (2) (7 N/A)	14.3% Yes (1) 57.1% Many (4) 28.6% Needs Impv (2) (3 N/A)	75% Yes (3) 25% Many (1) (5 NA)				
57c. Were medical specialist appointments attended timely?			56% Yes (27) 33% Many (16) 6% Needs Impv (3) 4% No (2)	39.4% Yes (13) 51.5% Many (17) 9.1% Needs Impv (3)	40% Yes (4) 40% Many (4) 20% Needs Impv (2)	33.3% Yes (3) 55.6% Many (5) 11.1% No (1)				
57d. Were changes in personal condition, if any, responded to timely?			71% Yes (30) 26% Many (11) 2% Needs Impv (1) (6 N/A)	74.2% Yes (23) 22.6% Many (7) 3.2% Needs Impv (1) (2 N/A)	90% Yes (9) 10% Many (1)	88.9% Yes (8) 11.1% Many (1)				
57e. Were Health Care Plans available, accurate and consistently implemented?			26% Yes (12) 39% Many (18) 35% Needs Impv (16) (2 N/A)	15.2% Yes (5) 72.7% Many (24) 12.1% Needs Impv (4)	10% Yes (1) 80% Many (8) 10% Needs Impv (1)	33.3% Yes (3) 44.4% Many (4) 22.3% Needs Impv (2)				



	ASSESSMENTS								
Question	2017 (sample=26)	2018 (sample=47)	2019 (sample=48)	2020 (sample=33 DDW)	2021 (sample=10)	2022 (Sample = 9)			
58. Did the team arrange for and obtain the needed, relevant assessments? CPRQ58; '17IQR#18, '18IQR65	4% Yes (1) 65% Many (17) 31% Need Impv (8)	19% Yes (9) 64% Many (30) 15% Needs Impv (7) 2% No (1)	46% Yes (22) 52% Many (25) 2% Needs Impv (1)	27.3% Yes (9) 69.7% Many (23) 3% Needs Impv (1)	10% Yes (1) 90% Many (9)	22.2% Yes (2) 77.8% Many (7)			
59. Are the assessments adequate for planning? CPRQ59; '17IQR#4f, '18IQR66	15% Yes (4) 54% Many (14) 31% Need Impv (8)	13% Yes (6) 49% Many (23) 36% Needs Impv (17) 2% No (1)	8% Yes (4) 83% Many (40) 8% Needs Impv (4)	3% Yes (1) 84.8% Many (28) 12.2% Needs Impv (4)	0% Yes 100% Many (10)	0% Yes 100% Many (9)			
59a. Were assessments provided timely?			10% Yes (5) 73% Many (35) 17% Needs Impv (8)	15.2% Yes (5) 75.8% Many (25) 9% Needs Impv (3)	20% Yes (2) 80% Many (8)	11.1% Yes (1) 77.8% Many (7) 11.1% Needs Impv (1)			
59b. Did assessments contain accurate information?			27% Yes (13) 63% Many (30) 10% Needs Impv (5)	21.2% Yes (7) 75.8% Many (25) 3% Needs Impv (1)	30% Yes (3) 60% Many (6) 10% Needs Impv (1)	44.5% Yes (4) 33.3% Many (3) 22.2% Needs Impv (2)			
59c. Did assessments contain information accurate to guide planning?			10% Yes (5) 69% Many (33) 19% Needs Impv (9) 2% No (1)	3% Yes (1) 78.8% Many (26) 18.2% Needs Impv (6)	0% Yes 90% Many (9) 10% Needs Impv (1)	22.2% Yes (2) 77.8% Many (7)			
59d. Did assessments contain recommendations?			44% Yes (21) 50% Many (24) 4% Needs Impv (2) 2% No (1)	33.3% Yes (11) 57.6% Many (19) 9.1% Needs Impv (3)	80% Yes (8) 20% Many (2)	88.9% Yes (8) 11.1% Many (1)			
60. Were the recommendations from assessments used in planning? CPRQ60; '17IQR#5, '18IQR67	19% Yes (5) 38% Many (10) 42% Need Impv (11)	28% Yes (13) 32% Many (15) 26% Needs Impv (12) 15% No (7)	35% Yes (17) 48% Many (23) 15% Need Impv (7) 2% No (1)	36.4% Yes (12) 54.5% Many (18) 9.1% Needs Impv (3)	60% Yes (6) 40% Many (4)	44.4% Yes (4) 55.6% Many (5)			



ADEQUACY OF PLANNING AND ADEQUACY OF SERVICES									
Question	2017 (sample=26)	2018 (sample=47)	2019 (sample=48)	2020 (sample=33 DDW)	2021 (sample=10)	2022 (Sample = 9)			
61. For medical, clinical or health related rec's, has a DCF been completed if the individual and/or their guardian/health care decision maker have decided not to follow all or part of an order, rec, or suggestion? '17IQR#5c, '18IQR68	14% Yes(2) 21% Many (3) 36% Needs Impv (5) 29% No (4) (6 N/A)	45% Yes (13) 10% Many (3) 7% Needs Impv (2) 38% No (11) (18 N/A)	45% Yes (15) 21% Many (7) 21% Needs Impv (7) 12% No (4) (15 N/A)	42.9% Yes (9) 14.3% Many (3) 9.5% Needs Impv (2) 33.3% No (7) (12 N/A)	60% Yes (3) 20% Many (1) 20% No (1) (5 N/A)	57.1% Yes (4) 28.6% Many (2) 14.3% No (1) (2 NA)			
62. Is there a document called an Individual Service Plan (ISP) that was developed within the past year? CPRQ61; '17IQR#9, '18IQR69	88% Yes (23) 12% Many (3)	100% Yes (47)	100% Yes (48)	97% Yes (32) 3% No (1)	100% Yes (10)	100% Yes (9)			
63. Was the ISP developed by an appropriately constituted IDT? CPRQ62; '17IQR#3, '18IQR70	38% Yes (10) 38% Many (10) 23% Need Impv (6)	43% Yes (20) 47% Many (22) 11% Needs Impv (5)	58% Yes (28) 40% Many (19) 2% No (1)	39.4% Yes (13) 51.5% Many (17) 6.1% Needs Impv (2) 3% No (1)	50% Yes (5) 50% Many (5)	55.6% Yes (5) 33.3% Many (3) 11.1% Needs Impv (1)			
64. For any team members not physically present at the IDT meeting, is there evidence of their participation in the development of the ISP? CPRQ63; '17IQR#3d, '18IQR71	57% Yes (12) 14% Many (3) 19% Need Impv (4) 10% No (2) (5 N/A)	55% Yes (22) 18% Many (7) 13% Needs Impv (5) 15% No (6) (7 N/A)	55% Yes (18) 27% Many (9) 9% Needs Impv (3) 9% No (3) (15 N//A)	45.4% Yes (10) 27.3% Many (6) 9.1% Needs Impv (2) 18.2% No (4) (11 N/A)	66.6% Yes (4) 16.7% Needs Impv (1) 16.7% No (1) (4 N/A)	33.4% Yes (2) 33.3% Many (2) 33.3% No (2) (3 NA)			
65. Does my ISP contain current and accurate information? '17IQR#6, '18IQR72	15% Yes (4) 38% Many (10) 46% Need Impv (12)	23% Yes (11) 38% Many (18) 38% Needs Impv (18)	17% Yes (8) 58% Many (28) 23% Needs Impv (11) 2% No (1)	15.2% Yes (5) 51.5% Many (17) 30.3% Needs Impv (10) 3% No (1)	30% Yes (3) 40% Many (4) 30% Needs Impv (3)	22.2% Yes (2) 55.6% Many (5) 22.2% Needs Impv (2)			
66. Does the long term vision show expectations for growth and skill building? CPRQ64; '17IQR#7b, '18IQR73	46% Yes (12) 19% Many (5) 35% Need Impv (9)	40% Yes (19) 32% Many (15) 23% Needs Impv (11) 4% No (2)	69% Yes (33) 19% Many (9) 10% Needs Impv (5) 2% No (1)	42.4% Yes (14) 27.3% Many (9) 24.2% Needs Impv (8) 6.1% No (2)	40% Yes (4) 30% Many (3) 20% Needs Impv (2) 10% No (1)	55.6% Yes (5) 44.4% Many (4)			



ADEQUACY OF PLANNING AND ADEQUACY OF SERVICES (continued)									
Question	2017 (sample=26)	2018 (sample=47)	2019 (sample=48)	2020 (sample=33 DDW)	2021 (sample=10)	2022 (Sample = 9)			
67. Does the ISP give adequate guidance to achieving the person's long-term vision? CPRQ65; '17IQR#7c, '18IQR74	31% Yes (8) 23% Many (6) 46% Need Impv (12)	51% Yes (24) 19% Many (9) 19% Need Impv (9) 11% No (5)	69% Yes (33) 21% Many (10) 10% Needs Impv (5)	42.4% Yes (14) 21.2% Many (7) 15.2% Needs Impv (5) 21.2% No (7)	20% Yes (2) 50% Many (5) 20% Needs Impv (2) 10% No (1)	33.3% Yes (3) 55.6% Many (5) 11.1% No (1)			
68. Is measurable data kept which verifies the consistent implementation of each of the action steps? '17IQR#12a, '18IQR75	12% Yes (3) 35% Many (9) 46% Need Impv (12) 8% No (2)	17% Yes (8) 26% Many (12) 38% Needs Impv (18) 19% No (9)	17% Yes (8) 33% Many (16) 40% Needs Impv (19) 10% No (5)	21.2% Yes (7) 27% Many (9) 45.5% Needs Impv (15) 6.1% No (2)	10% Yes (1) 30% Many (3) 40% Needs Impv (4) 20% No (2)	22.2% Yes (2) 22.2% Many (2) 55.6% Needs Impv (5)			
69. Does the data kept identify what the person does so a determination regarding progress/lack of progress can be made? '17IQR#12b, '18IQR76	4% Yes (1) 8% Many (2) 65% Need Impv (17) 23% No (6)	11% Yes (5) 21% Many (10) 28% Needs Impv (13) 40% No (19)	23% Yes (11) 27% Many (13) 31% Needs Impv (15) 19% No (9)	9.1% Yes (3) 21.2% Many (7) 45.5% Needs Impv (15) 24.2% No (8)	30% Yes (3) 40% Many (4) 20% Needs Impv (2) 10% No (1)	33.3% Yes (3) 33.4% Many (3) 33.3% No (3)			
70. Is each action step in the ISP implemented at a frequency that enables the person to learn new skills? '17IQR#12c, '18IQR77	8% Yes (2) 15% Many (4) 65% Need Impv (17) 12% No (3)	6% Yes (3) 28% Many (13) 43% Needs Impv (20) 23% No (11)	25% Yes (12) 19% Many (9) 33% Needs Impv (16) 23% No (11)	6.1% Yes (2) 30.3% Many (10) 54.5% Needs Impv (18) 9.1% No (3)	20% Yes (2) 20% Many (2) 40% Needs Impv (4) 20% No (2)	22.2% Yes (2) 22.2% Many (2) 33.4% Needs Impv(3) 22.2% No (2)			
71. If the person is not successful in achieving actions steps, has the team tried to determine why, and change their approach if needed? '18IQR78	21% Yes (5) 8% Many (2) 63% Need Impv (15) 8% No (2) (1 N/A, 1 CND)	41% Yes (15) 8% Many (3) 22% Needs Impv (8) 30% No (11) (10 N/A)	31% Yes (11) 19% Many (7) 19% Needs Impv (7) 31% No (11) (12 N/A)	12.9% Yes (4) 22.5% Many (7) 32.3% Needs Impv (10) 32.2% No (10) (2 N/A)	37.5% Yes (3) 12.5% Needs Impv (1) 50% No (4) (2 N/A)	14.3% Yes (1) 85.7% No (6) (2 NA)			
72. If the person achieves action steps, does the team move to the next in the progression of steps or develops a new one? '17IQR#12c, '18IQR79	26% Yes (6) 4% Many (1) 48% Need Impv (11) 22% No (5) (2 N/A, 1 CND)	12% Yes (5) 12% Many (5) 24% Needs Impv (10) 51% No (21) (6 N/A)	26% Yes (10) 26% Many (10) 18% Needs Impv (7) 29% No (11) (10 N/A)	23.8% Yes (5) 42.9% Many (9) 19% Needs Impv (4) 14.3% No (3) (12 N/A)	16.7% Yes (1) 16.7% Many (1) 33.3% Needs Impv (2) 33.3% No (2) (4 N/A)	60% Yes (3) 20% Many (1) 20% No (1) (4 NA)			



ADEQUACY OF PLANNING AND ADEQUACY OF SERVICES (continued)									
Question	2017 (sample=26)	2018 (sample=47)	2019 (sample=48)	2020 (sample=33 DDW)	2021 (sample=10)	2022 (Sample = 9)			
73. Has the person made measurable progress on actions steps during this past year?'17IQR#13b, '18IQR80	0% Yes 23% Many (6) 62% Need Impv (16) 15% No (4)	6% Yes (3) 21% Many (10) 36% Needs Impv (17) 36% No (17)	17% Yes (8) 23% Many (11) 31% Needs Impv (15) 29% No (14)	0% Yes 30.3% Many (10) 45.5% Needs Impv (15) 24.2% No (8)	20% Yes (2) 20% Many (2) 20% Needs Impv (2) 40% No (4)	22.2% Yes (2) 33.3% Many (3) 11.2% Needs Impv (1) 33.3% No (3)			
74. Do the outcomes in the ISP include criteria by which the team can determine when the outcome(s) have been achieved? CPRQ67; '17IQR#7e, '18IQR81	31% Yes (8) 8% Many (2) 50% Need Impv (13) 12% No (3)	23% Yes (11) 19% Many (9) 32% Needs Impv (15) 26% No (12)	52% Yes (25) 17% Many (8) 17% Needs Impv (8) 15% No (7)	21.2% Yes (7) 45.5% Many (15) 21.2% Needs Impv (7) 12.1% No (4)	20% Yes (2) 60% Many (6) 20% Needs Impv (2)	55.6% Yes (5) 33.3% Many (3) 11.1% Needs Impv (1)			
75. Are the ISP outcomes related to achieving the person's long-term vision? CPRQ68; '17IQR#7d, '18IQR82	42% Yes (11) 12% Many (3) 46% Need Impv (12)	74% Yes (35) 13% Many (6) 11% Needs Impv (5) 2% No (1)	77% Yes (37) 13% Many (6) 4% Needs Impv (2) 6% No (3)	57.6% Yes (19) 33.3% Many (11) 6.1% Needs Impv (2) 3% No (1)	80% Yes (8) 20% Many (2)	66.7% Yes (6) 33.3% Many (3)			
76. Do the ISP outcomes and related action plans and teaching strategies address the person's major needs as identified in the Personal Challenges and Obstacles That Need to be Addressed In Order to Achieve the Desired Outcomes section of the ISP/Action plans?" CPRQ69; '17IQR#7g, '18IQR83	35% Yes (9) 19% Many (5) 46% Need Impv (12)	53% Yes (25) 23% Many (11) 21% Needs Impv (10) 2% No (1)	58% Yes (28) 31% Many (15) 6% Needs Impv (3) 4% No (2)	39.4% Yes (13) 33.3% Many (11) 15.2% Needs Impv (5) 12.1% No (4)	40% Yes (4) 50% Many (5) 10% No (1)	55.6% Yes (5) 44.4% Many (4)			
77. Are the Teaching and Support Strategies sufficient to ensure consistent implementation of the services planned? CPRQ71; '17IQR#7i, '18IQR84	15% Yes (4) 23% Many (6) 54% Need Impv (14) 8% No (2)	19% Yes (9) 26% Many (12) 40% Needs Impv (19) 15% No (7)	27% Yes (13) 35% Many (17) 27% Needs Impv (13) 10% No (5)	27.3% Yes (9) 48.5% Many (16) 18.1% Needs Impv (6) 6.1% No (2)	20% Yes (2) 50% Many (5) 30% Needs Impv (3)	66.7% Yes (6) 22.2% Many (2) 11.1% Needs Impv (1)			
78. Are the recommendations and/or objectives/strategies of ancillary providers integrated into the ISP? CPRQ72; '17IQR#7m, '18IQR85	15% Yes (4) 19% Many (5) 58% Need Impv (15) 8% No (2)	26% Yes (12) 21% Many (10) 32% Needs Impv (15) 21% No (10)	38% Yes (18) 29% Many (14) 17% Needs Impv (8) 17% No (8)	27.3% Yes (9) 54.5% Many (18) 15.2% Needs Impv (5) 3% No (1)	30% Yes (3) 60% Many (6) 10% Needs Impv (1)	55.6% Yes (5) 44.4% Many (4)			



	ADEQUACY OF PLANNING AND ADEQUACY OF SERVICES (continued)								
Question	2017 (sample=26)	2018 (sample=47)	2019 (sample=48)	2020 (sample=33 DDW)	2021 (sample=10)	2022 (Sample = 9)			
79. Has the person made measurable progress in therapy this year? '17IQR#13a, '18IQR86	8% Yes (2) 23% Many (6) 65% Need Impv (17) 4% No (1)	23% Yes (11) 23% Many (11) 34% Needs Impv (16) 19% No (9)	15% Yes (7) 36% Many (17) 43% Need Impv (20) 6% No (3) (1 N/A)	6% Yes (2) 75.8% Many (25) 15.2% Needs Impv (5) 3% No (1)	10% Yes (1) 60% Many (6) 20% Needs Impv (2) 10% No (1)	11.1% Yes (1) 55.6% Many (5) 33.3% Needs Impv (3)			
80. If needed, does the ISP contain a specific Medical Emergency Response Plan (MERP)? CPRQ73b '17IQR#20c, '18IQR87	38% Yes (10) 31% Many (8) 31% Need Impv (8)	55% Yes (26) 26% Many (12) 17% Needs Impv (8) 2% No (1)	46% Yes (22) 35% Many (17) 17% Needs Impv (8) 2% No (1)	27.3% Yes (9) 60.6% Many (20) 9.1% Needs Impv (3) 3% No (1)	40% Yes (4) 60% Many (6)	22.2% Yes (2) 55.6% Many (5) 22.2% Needs Impv (2)			
81. Does the ISP contain information regarding primary health (medical) care? CPRQ74, '18IQR88		87% Yes (41) 11% Many (5) 2% No (1)	88% Yes (42) 8% Many (4) 4% Needs Impv (2)	81.8% Yes (27) 15.2% Many (5) 3% No (1)	60% Yes (6) 20% Many (2) 20% Needs Impv (2)	77.8% Yes (7) 22.2% Many (2)			
81a. Does the ISP face sheet contain contact information for the PCP? CPRQ74a, '18IQR88a		94% Yes (44) 6% Many (3)	96% Yes (46) 4% Many (2)	84.8% Yes (28) 6.1% Many (2) 9.1% No (3)	80% Yes (8) 20% Needs Impv (2)	77.8% Yes (7) 11.1% Many (1) 11.1% Needs Impv (1)			
81b. Is the Healthcare coordinator's name and contact information listed in the ISP? CPRQ74b, '18IQR88b		96% Yes (45) 2% Many (1) 2% Needs Impv (1)	92% Yes (44) 4% Many (2) 4% No (2)	90.9% Yes (30) 3% Many (1) 6.1% No (2)	70% Yes (7) 10% Needs Impv (1) 20% No (2)	88.9% Yes (8) 11.1% Many (1)			
82. Does the ISP reflect how the person will obtain prescribed medications? CPRQ76, '18IQR89		89% Yes (42) 9% Many (4) 2% No (1)	79% Yes (38) 13% Many (6) 8% No (4)	75.8% Yes (25) 18.2% Many (6) 3% Needs Impv (1) 3% No (1)	50% Yes (5) 30% Many (3) 10% Needs Impv (1) 10% No (1)	77.8% Yes (7) 22.2% Many (2)			
83. Based on the evidence, is adequate transportation available for the person? (Does the ISP reflect how the person will get to work/day activities, shopping, and social activities? CPRQ75, '18IQR90)		66% Yes (31) 21% Many (10) 4% Needs Impv (2) 9% No (4)	88% Yes (42) 10% Many (5) 2% Needs Impv (1)	100% Yes (33)	90% Yes (9) 10% Needs Impv (1)	100% Yes (9)			



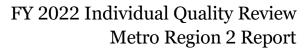
ADEQUACY OF PLANNING AND ADEQUACY OF SERVICES (continued)									
Question	2017 (sample=26)	2018 (sample=47)	2019 (sample=48)	2020 (sample=33 DDW)	2021 (sample=10)	2022 (Sample = 9)			
84. Does the ISP contain a list of adaptive equipment needed and who will provide it? CPRQ77; '17IQR#25a, '18IQR91	27% Yes (7) 27% Many (7) 42% Need Impv (11) 4% No (1)	34% Yes (16) 43% Many (20) 13% Needs Impv (6) 4% No (2)	40% Yes (17) 44% Many (19) 12% Needs Impv (5) 5% No (2) (5 N/A)	31.2% Yes (10) 37.5% Many (12) 21.9% Needs Impv (7) 9.4% No (3) (1 N/A)	30% Yes (3) 40% Many (4) 30% Needs Impv (3)	50% Yes (4) 37.5% Many (3) 12.5% Needs Impv (1) (1 NA)			
85. Overall, is the ISP adequate to meet the person's needs? CPRQ78; '17IQR#7, '18IQR92	0% Yes 27% Many (7) 73% Need Impv (19)	0% Yes 55% Many (26) 45% Needs Impv (21)	2% Yes (1) 65% Many (31) 33% Needs Impv (16)	0% Yes 75.8% Many (25) 21.2% Needs Impv (7) 3% No (1)	10% Yes (1) 90% Many (9)	11.1% Yes (1) 55.6% Many (5) 33.3% Needs Impv (3)			
86. Is the ISP being implemented? (If 85 is "3") CPRQ79 '17IQR#12, '18IQR93	0% Yes 19% Many (5) 77% Need Impv (20) 4% No (1)	0% Yes (47 N/A)	100% Yes (1) (47 N/A)	0% Yes 100% Many (2) (31 N/A)	0% Yes 100% Many (1) (9 N/A)	100% Yes (1) (8 NA)			
87a. Is the ISP being implemented? (If 85 is "0", "1", or "2") CPRQ80a '17IQR#12, '18IQR94a	0% Yes 19% Many (5) 77% Need Impv (20) 4% No (1)	9% Yes (4) 45% Many (21) 43% Needs Impv (20) 4% No (2)	4% Yes (2) 55% Many (26) 36% Needs Impv (17) 4% No (2) (1 N/A)	0% Yes 51.5% Many (17) 48.5% Needs Impv (16)	11.1% Yes (1) 33.3% Many (3) 55.6% Needs Impv (5) (1 N/A)	50% Many (4) 50% Needs Impv (4) (1 NA)			
87b. Are current services adequate to meet the person's needs? CPRQ80b '17IQR#11, '18IQR94b	4% Yes (1) 54% Many (14) 42% Need Impv (11)	23% Yes (11) 47% Many (22) 30% Needs Impv (14)	47% Yes (22) 34% Many (16) 19% Needs Impv (9) (1 N/A)	0% Yes 60.6% Many (20) 39.4% Needs Impv (13)	0% Yes 77.8% Many (7) 22.2% Needs Impv (2) (1 N/A)	62.5% Many (5) 37.5% Needs Impv (3) (1 NA)			
88. Was the direct service staff trained on the implementation of this person's ISP? CPRQ81, '18IQR95		74% Yes (35) 23% Many (11) 2% Needs Impv (1)	54% Yes (26) 38% Many (18) 6% Needs Impv (3) 2% No (1)	15.2% Yes (5) 72.7% Many (24) 9.1% Needs Impv (3) 3% No (1)	20% Yes (2) 80% Many (8)	33.3% Yes (3) 66.7% Many (6)			
89. Were the direct service staff able to describe their responsibilities in providing daily care/supports to the person? CPRQ82, '18IQR96		72% Yes (34) 26% Many (12) 2% Needs Impv (1)	65% Yes (31) 33% Many (16) 2% Needs Impv (1)	18.2% Yes (6) 78.8% Many (26) 3% Needs Impv (1)	10% Yes (1) 90% Many (9)	22.2% Yes (2) 77.8% Many (7)			



	EXPECTATIONS FOR GROWTH, QUALITY OF LIFE, SATISFACTION								
Question	2017 (sample=26)	2018 (sample=47)	2019 (sample=48)	2020 (sample=33 DDW)	2021 (sample=10)	2022 (Sample = 9)			
90. Based on all of the evidence, has the person achieved progress in the past year? CPRQ84; '17IQR#13, '18IQR98	0% Yes 35% Many (39) 65% Need Impv (17)	15% Yes (7) 51% Many (24) 28% Needs Impv (13) 6% No (3)	17% Yes (8) 44% Many (21) 38% Needs Impv (18) 2% No (1)	0% Yes 63.6% Many (21) 36.4% Needs Impv (12)	10% Yes (1) 50% Many (5) 40% Needs Impv (4)	0% Yes 55.6% Many (5) 44.4% Needs Impv (4)			
91. Overall, does the IDT have an appropriate expectation of growth for this person? CPRQ85; '17IQR#8d, '18IQR99	69% Yes (18) 15% Many (4) 15% Need Impv (4)	49% Yes (23) 45% Many (21) 6% Needs Impv (3)	54% Yes (26) 42% Many (20) 4% Needs Impv (2)	69.7% Yes (23) 24.2% Many (8) 6.1% Needs Impv (2)	60% Yes (6) 40% Many (4)	66.7% Yes (6) 33.3% Many (3)			
92. Was the person provided the assistance and support needed to participate meaningfully in the planning process? CPRQ86; '17IQR#1b, '18IQR100	65% Yes (17) 27% Many (7) 8% Need Impv (2)	62% Yes (29) 26% Many (12) 6% Needs Impv (3) 6% No (3)	75% Yes (36) 23% Many (11) 2% No (1)	42.4% Yes (14) 51.5% Many (17) 6.1% Needs Impv (2)	70% Yes (7) 30% Many (3)	77.8% Yes (7) 22.2% Many (2)			
93. Is the person offered a range of opportunities for participation in each life area? CPRQ87, '18IQR101		62% Yes (29) 23% Many (11) 9% Needs Impv (4) 6% No (3)	73% Yes (35) 19% Many (9) 8% Needs Impv (4)	78.8% Yes (26) 21.2% Many (7)	100% Yes (10)	55.6% Yes (5) 33.3% Many (3) 11.1% Needs Impv (1)			
94. Does the person have the opportunity to make informed choices? CPRQ88; '17IQR#30, '18IQR102	46% Yes (12) 35% Many (9) 19% Need Impv (5)	76% Yes (13) 18% Many (3) 6% No (1) (30 CND)	61% Yes (17) 32% Many (9) 7% Needs Impv (2) (20 CND)	82.8% Yes (24) 13.8% Many (4) 3.4% Needs Impv (1) (4 N/A)	66.7% Yes (6) 33.3% Many (3) (1 CND)	85.7% Yes (6) 14.3% Many (1) (2 CND)			
94a. About where and with whom to live? CPRQ89; '17IQR#23c, '18IQR102a	33% Yes (1) 33% Need Impv (1) 33% No (1) (23 CND)	78% Yes (7) 22% No (2) (38 CND)	74% Yes (14) 11% Many (2) 11% Needs Impv (2) 5% No (1) (29 CND)	85.7% Yes (24) 10.7% Many (3) 3.6% Needs Impv (1) (5 N/A)	66.7% Yes (6) 33.3% Many (3) (1 CND)	100% Yes (7) (2 CND)			

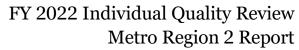


EXPECTATIONS FOR GROWTH, QUALITY OF LIFE, SATISFACTION (continued)									
Question	2017 (sample=26)	2018 (sample=47)	2019 (sample=48)	2020 (sample=33 DDW)	2021 (sample=10)	2022 (Sample = 9)			
94b. About where and with whom to work/spend his/her day? CPRQ90; '17IQR#23d, '18IQR102b	80% Yes (4) 20% Need Impv (1) (21 CND)	71% Yes (15) 14% Many (3) 5% Needs Impv (1) 10% No (2) (26 CND)	88% Yes (21) 8% Many (2) 4% Needs Impv (1) (24 CND)	92% Yes (23) 4% Many (1) 4% Needs Impv (1) (8 CND)	88.9% Yes (8) 11.1% Many (1) (1 CND)	100% Yes (7) (2 CND)			
94c. About where and with whom to socialize/spend leisure time? CPRQ91, '18IQR102c		83% Yes (15) 11% Many (2) 6% Needs Impv (1) (29 CND)	80% Yes (20) 8% Many (2) 12% Needs Impv (3) (23 CND)	92.6% Yes (25) 3.7% Many (1) 3.7% Needs Impv (1) (6 CND)	88.9% Yes (8) 11.1% Many (1) (1 CND)	85.7% Yes (6) 14.3% Many (1) (2 CND)			
95. Does the evidence support that providers do not prevent the person from pursuing relationships? CPRQ92; '17IQR#31f, '18IQR103 (and are respecting the rights of this person)	94% Yes (16) 6% Need Impv (1) (7 N/A, 2 CND)	96% Yes (45) 2% Many (1) 2% Needs Impv (1)	94% Yes (45) 6% Many (3)	93.9% Yes (31) 6.1% Many (2)	100% Yes (10)	100% Yes (9)			
96. Overall, were all team members interviewed trained or knowledgeable on how to report abuse, neglect and exploitation? CPR 93*; '17IQR#35a, '18IQR105	46% Yes (12) 27% Many (7) 27% Need Impv (7)	87% Yes (41) 13% Many (6)	83% Yes (40) 15% Many (7) 2% Needs Impv (1)	48.5% Yes (16) 51.5% Many (17)	40% Yes (4) 60% Many (6)	33.3% Yes (3) 66.7% Many (6)			
97. Does this person and/or guardian have access to the complaint processes/procedures? CPRQ94, '18IQR106		89% Yes (42) 4% Many (2) 6% No (3)	90% Yes (43) 4% Many (2) 4% Needs Impv (2) 2% No (1)	81.8% Yes (27) 15.2% Many (5) 3% No (1)	90% Yes (9) 10% Many (1)	77.8% Yes (7) 22.2% Many (2)			
98. Does the individual have restrictions that should be reviewed by a Human Rights Committee? '17IQR#34h, '18IQR107		72% Yes (34) 28% No (13)	63% Yes (30) 38% No (18)	78.8% Yes (26) 21.2% No (7)	100% Yes (10)	88.9% Yes (8) 11.1% No (1)			



\
2K

EXPECTATIONS FOR GROWTH, QUALITY OF LIFE, SATISFACTION (continued)							
Question	2017 (sample=26)	2018 (sample=47)	2019 (sample=48)	2020 (sample=33 DDW)	2021 (sample=10)	2022 (Sample = 9)	
99. If there are restrictions that should be reviewed by HRC, have the restrictions been reviewed (quarterly) and approved (annually) by the HRC? If no, describe why. '17IQR#34i, '18IQR108	44% Yes (8) 28% Need Impv (5) 28% No (5) (8 N/A)	50% Yes (17) 12% Many (4) 32% Needs Impv (11) 6% No (2) (13 N/A)	67% Yes (20) 10% Many (3) 7% Needs Impv (2) 17% No (5) (18 N/A) 21	42.3% Yes (11) 30.8% Many (8) 15.4% Needs Impv (4) 11.5% No (3) (7 N/A)	55.6% Yes (5) 44.4% Many (4) (1 N/A)	25% Yes (2) 12.5% Many (1) 12.5% Needs Impv (1) 50% No (4)	
100. If there are restrictions that should be reviewed by HRC, is a plan in place to enable the individual to regain his/her rights and reduce or eliminate these restrictions? '17IQR#34j, '18IQR109	0% Yes () 57% Need Impv (8) 43% No (6) (12 N/A)	16% Yes (5) 13% Many (4) 3% Needs Impv (1) 69% No (22) (15 N/A)	22% Yes (6) 15% Many (4) 11% Needs Impv (3) 52% No (14) (21 N/A)	28.6% Yes (6) 38.1% Many (8) 9.5% Needs Impv (2) 23.8% No (5) (12 N/A)	42.9% Yes (3) 42.9% Many (3) 14.2% No (1) (3 N/A)	25% Yes (2) 12.5% Many (1) 12.5% Needs Impv (1) 50% No (4)	
101. Is the person protected from abuse, neglect and exploitation? '17IQR#35, '18IQR110	38% Yes (10) 42% Many (11) 19% Need Impv (5)	70% Yes (33) 19% Many (9) 4% Needs Impv (2) 6% No (3)	58% Yes (28) 19% Many (9) 19% Needs Impv (9) 4% No (2)	57.6% Yes (19) 39.4% Many (13) 3% Needs Impv (1)	60% Yes (6) 40% Many (4)	66.7% Yes (6) 22.2% Many (2) 11.1% Needs Impv (1)	
102. Have all incidents of suspected abuse, neglect and exploitation been reported and investigated? '17IQR#35b, '18IQR111	70% Yes (14) 5% Many (1) 25% Need Impv (5)	54% Yes (15) 18% Many (5) 21% Needs Impv (6) 7% No (2) (19 N/A)	66% Yes (21) 16% Many (5) 16% Needs Impv (5) 3% No (1) (16 N/A)	80% Yes (16) 15% Many (3) 5% No (1) (13 N/A)	85.7% Yes (6) 14.3% Many (1) (3 N/A)	100% Yes (5) (4 NA)	
103. Is the individual safe? '17IQR#24, '18IQR112	46% Yes (12) 46% Many (12) 8% Need Impv (2)	79% Yes (37) 13% Many (6) 9% Needs Impv (4)	65% Yes (31) 19% Many (9) 15% Needs Impv (7) 2% No (1)	69.7% Yes (23) 24.2% Many (8) 6.1% Needs Impv (2)	50% Yes (5) 40% Many (4) 10% Needs Impv (1)	77.8% Yes (7) 22.2% Many (2)	
104. What is the level of participation of the legal guardian in this person's life and service planning? CPRQ 97; '17IQR#15a, '18IQR113	54% Active (14) 23% Moderate (6) 19% Limited (5) 4% None (1)	32% Active (15) 34% Moderate (16) 34% Limited (16)	32% Active (15) 51% Moderate (24) 17% Limited (8) (1 N/A)	36.4% Active (12) 54.5% Moderate (18) 9.1% Limited (3)	30% Active (3) 70% Moderate (7)	11.2% Active (1) 44.4% Moderate (4) 44.4% Limited (4)	



1	~		D
		U	K

	EXPECTATION	NS FOR GROWTH, QUA	LITY OF LIFE, SATISF	ACTION (continued)		
Question	2017 (sample=26)	2018 (sample=47)	2019 (sample=48)	2020 (sample=33 DDW)	2021 (sample=10)	2022 (Sample = 9)
105. If the person is retired, does he/she have opportunities to engage in activities of interest during the day? CPRQ 100; '17IQR#29b, '18IQR114	40% Yes (2) 40% Many (2) 20% No (1) (21 N/A)	56% Yes (9) 25% Many (4) 19% Needs Impv (3) (31 N/A)	77% Yes (17) 14% Many (3) 9% Needs Impv (2) (26 N/A)	78.6% Yes (11) 21.4% Many (3) (19 N/A)	100% Yes (4) (6 N/A)	100% Yes (6) (3 NA)
106. Does the person have daily choices/appropriate autonomy over his/her life? CPRQ101 '17IQR#30, '18IQR115	46% Yes (12) 35% Many (9) 19% Need Impv (5)	91% Yes (43) 4% Many (2) 4% Needs Impv (2)	88% Yes (42) 8% Many (4) 4% Needs Impv (2)	81.8% Yes (27) 15.2% Many (5) 3% Needs Impv (1)	100% Yes (10)	88.9% Yes (8) 11.1% Many (1)
107. Have the person's cultural preferences been accommodated? CPRQ102; '17IQR#31e, '18IQR116	83% Yes (20) 13% Many (3) 4% Need Impv (1) (1 N/A, 1 CND)	94% Yes (44) 6% Many (3)	88% Yes (42) 13% Many (6)	90.9% Yes (30) 9.1% Many (3)	100% Yes (10)	100% Yes (9)
108. Is the person treated with dignity and respect? CPRQ103; '17IQR#34c, '18IQR117	50% Yes (13) 31% Many (8) 19% Need Impv (5)	36% Yes (17) 43% Many (20) 21% Needs Impv (10)	44% Yes (21) 38% Many (18) 19% Needs Impv (9)	15.2% Yes (5) 69.6% Many (23) 15.2% Needs Impv (5)	40% Yes (4) 60% Many (6)	11.1% Yes (1) 55.6% Many (5) 33.3% Needs Impv (3)
109. Does the person have food and drink available according to their specific nutritional needs and recommendations? CPRQ108; 17IQR#23e, 18IQR118	100% Yes (25) (1 CND)	94% Yes (44) 4% Many (2) 2% Needs Impv (1)	95% Yes (42) 5% Many (2) (4 CND)	93.9% Yes (31) 3.1% Many (1) 3% Needs Impv (1)	100% Yes (10)	100% Yes (9)
110. Does the person have sufficient personal money? CPRQ110 '17IQR#34f, '18IQR119	96% Yes (25) 4% Many (1)	98% Yes (46) 2% Many (1)	94% Yes (45) 4% Many (2) 2% Needs Impv (1)	90.9% Yes (30) 9.1% Many (3)	100% Yes (10)	88.9% Yes (8) 11.1% Many (1)
111. Does the person get along with their day program/employment provider staff? CPRQ111, '18IQR120		100% Yes (35) (12 CND)	97% Yes (32) 3% Many (1) (1 N/A, 14 CND)	100% Yes (27) (1 N/A) (5 CND)	100% Yes (9) (1 CND)	85.7% Yes (6) 14.3% No (1) (2 NA)
112. Does the person get along with their residential provider staff? CPRQ112, '18IQR121		100% Yes (40) (7 CND)	97% Yes (36) 3% Many (1) (11 CND)	100% Yes (28) (5 CND)	100% Yes (10)	100% Yes (9)



	TEAM PROCESS								
Question	2017 (sample=26)	2018 (sample=47)	2019 (sample=48)	2020 (sample=33 DDW)	2021 (sample=10)	2022 (Sample = 9)			
113. Are the individual members of the IDT following up on their responsibilities? CPRQ 114; '17IQR#10, '18IQR122	31% Yes (8) 58% Many (15) 12% Need Impv (3)	17% Yes (8) 53% Many (25) 30% Needs Impv (14)	25% Yes (12) 50% Many (24) 25% Needs Impv (12)	0% Yes 69.7% Many (23) 30.3% Needs Impv (10)	0% Yes 70% Many (7) 30% Needs Impv (3)	0% Yes 55.6% Many (5) 44.4% Needs Impv (4)			
114. If there is evidence of situations in which the team failed to reach a consensus on the person's service and support needs, has the team made efforts to build consensus? CPRQ 115; '17IQR#17c, '18IQR123	57% Yes (4) 43% Many (3) (19 N/A)	89% Yes (8) 11% Many (1) (38 N/A)	31% Yes (4) 46% Many (6) 15% Needs Impv (2) 8% No (1) (35 N/A)	33.3% Yes (1) 33.3% Many (1) 33.4% Needs Impv (1) (30 N/A)	(10 N/A)	0% Yes 33.3% Many (1) 66.7% Needs Impv (2) (6 NA)			
115. Do records or facts exist to indicate that the team convened meetings as needed due to changed circumstances and/or needs? CPRQ 116; '17IQR#17d, '18IQR124	75% Yes (15) 5% Many (1) 15% Need Impv (3) 5% No (1) (6 N/A)	44% Yes (20) 38% Many (17) 9% Needs Impv (4) 9% No (4) (2 N/A)	43% Yes (18) 29% Many (12) 19% Needs Impv (8) 10% No (4) (6 N/A)	21.2% Yes (7) 63.6% Many (21) 9.1% Needs Impv (3) 6.1% No (2)	50% Yes (5) 50% Many (5)	22.2% Yes (2) 44.5% Many (4) 11.1% Needs Impv (1) 22.2% No (2)			
116. Is there adequate communication among team members between meetings to ensure the person's program can be/is being implemented? CPRQ117, '18IQR125		85% Yes (40) 9% Many (4) 6% Needs Impv (3)	75% Yes (36) 19% Many (9) 6% Needs Impv (3)	30.3% Yes (10) 42.5% Many (14) 24.2% Needs Impv (8) 3% No (1)	40% Yes (4) 40% Many (4) 20% Needs Impv (2)	22.2% Yes (2) 55.6% Many (5) 22.2% Needs Impv (2)			
117. Do you recommend Dispute Resolution for this IDT? CPRQ118, '18IQR126		2% Yes (1) 98% No (46)	8% Yes (4) 92% No (44)	3% Yes (1) 97% No (32)	0% Yes 100% No (10)	11.1% Yes (1) 88.9% No (8)			
118. Is there evidence or documentation of physical regression in the last year? CPRQ119 '17IQR#17d, '18IQR127	35% Yes (9) 65% No (17)	36% Yes (17) 64% No (30)	33% Yes (16) 67% No (32)	30.3% Yes (10) 69.7% No (23)	50% Yes (5) 50% No (5)	33.3% Yes (3) 66.7% No (6)			



TEAM PROCESS (continued)								
Question	2017 (sample=26)	2018 (sample=47)	2019 (sample=48)	2020 (sample=33 DDW)	2021 (sample=10)	2022 (Sample = 9)		
119. Is there evidence or documentation of behavioral or functional regression in the last year? CPRQ120; '17IQR14c, '18IQR128	15% Yes (4) 85% No (22)	28% Yes (13) 72% No (34)	17% Yes (8) 83% No (40)	9.1% Yes (3) 90.9% No (30)	10% Yes (1) 90% No (9)	22.2% Yes (2) 77.8% No (7)		
120. If #118 OR #119 is scored "Yes", is the IDT adequately addressing the regression? CPRQ121; '18IQR129		70% Yes (14) 30% No (6) (27 N/A)	67% Yes (12) 33% No (6) (30 N/A)	90.9% Yes (10) 9.1% No (1) (22 N/A)	100% Yes (5) (5 N/A)	60% Yes (3) 40% No (2) (4 NA)		
121. Has the person changed residential/day services in the last year? CPRQ122, '18IQR130		21% Yes (10) 79% No (37)	31% Yes (15) 69% No (33)	18.2% Yes (6) 81.8% No (27)	30% Yes (3) 70% No (7)	22.2% Yes (2) 77.8% No (7)		
122. If #121 is Yes, was the change Planned by the IDT? CPRQ122a, '18IQR131		80% Yes (8) 20% No (2) (37 N/A)	47% Yes (7) 53% No (8) (33 N/A)	71.4% Yes (5) 28.6% No (2) (26 N/A)	100% Yes (3) (7 N/A)	100% Yes (2) (7 NA)		
123. If #121 is Yes, did the change meet the person's needs and/or preferences? CPRQ122b, '18IQR132		90% Yes (9) 10% No (1) (37 N/A)	80% Yes (12) 20% No (3) (33 N/A)	85.7% Yes (6) 14.3% No (1) (26 N/A)	100% Yes (3) (7 N/A)	50% Yes (1) 50% No (1) (7 NA)		
124. Overall, has the IDT process been adequate for assessing, planning, implementing and monitoring of services for this person? CPRQ123; '17IQR#7n, '18IQR133	4% Yes (1) 42% Many (11) 54% Need Impv (14)	6% Yes (3) 49% Many (23) 45% Needs Impv (21)	2% Yes (1) 79% Many (38) 19% Needs Impv (9)	0% Yes 78.8% Many (26) 21.2% Needs Impv (7)	0% Yes 80% Many (8) 20% Needs Impv (2)	0% Yes 77.8% Many (7) 22.2% Needs Impv (2)		



SUPPORTED EMPLOYMENT									
Question	2017 (sample=26)	2018 (sample=47)	2019 (sample=48)	2020 (sample=33 DDW)	2021 (sample=10)	2022 (Sample = 9)			
125. Does (Name) have a current Person-Centered Assessment? '18IQR134		9% Yes (4) 13% Many (6) 60% Needs Impv (27) 18% No (8)	41% Yes (19) 43% Many (20) 15% Needs Impv (7) (2 N/A)	69.7% Yes (23) 30.3% Many (10)	90% Yes (9) 10% Many (1)	100% Yes (8) (1 NA)			
126. Did this assessment address vocational interests, abilities and needs? CPRQ126; '17IQR#26a, '18IQR135	9% Yes (2) 22% Many (3) 22% Need Impv (5) 57% No (13) (3 N/A)	7% Yes (2) 28% Needs Impv (7) 68% No (19) (17 N/A)	37% Yes (13) 26% Many (9) 6% Needs Impv (2) 31% No (11) (13 N/A)	39.2% Yes (9) 30.4% Many (7) 8.7% Needs Impv (2) 21.7% No (5) (10 N/A)	14.3% Yes (1) 85.7% Many (6) (3 N/A)	40% Yes (2) 60% No (3) (4 NA)			
127. Did the individual participate personally in the Person Centered Assessment? '18IQR136		31% Yes (14) 69% No (31)	59% Yes (27) 41% No (19) (2 N/A)	36.4% Yes (12) 63.6% No (21)	80% Yes (8) 20% No (2)	75% Yes (6) 25% No (2) (1 NA)			
128. Did the Guardian participate in the Person Centered Assessment? '18IQR137		20% Yes (9) 80% No (36)	42% Yes (20) 58% No (28)	66.7% Yes (22) 33.3% No (11)	80% Yes (8) 20% No (2)	66.7% Yes (6) 33.3% No (3)			
129. Is the individual engaged in the Informed Choice Project? '18IQR138		9% Yes (4) 91% No (43)	13% Yes (6) 87% No (40) (2 Not Scored)	100% N/A	(10 N/A)				
130. Has the individual been offered the opportunity to participate in work or job exploration including volunteer work and/or trial work opportunities? '17IQR#26e, '18IQR139	0% Yes 9% Many (2) 26% Need Impv (6) 65% No (15) (3 N/A)	24% Yes (7) 76% No (22) (16 N/A)	40% Yes (12) 60% No (18) (18 N/A)	57.1% Yes (12) 42.9% No (9) (12 N/A)	75% Yes (6) 25% No (2) (2 N/A)	50% Yes (2) 50% No (2) (5 NA)			
131. If #130 is Yes, are these new experiences clearly documented in the ISP Work, Education and/or Volunteer History section? '18IQR140		29% Yes (2) 14% Many (1) 43% Needs Impv (3) 14% No (1) (38 N/A)	75% Yes (9) 8% Many (1) 17% No (2) (36 N/A)	66.7% Yes (8) 16.7% Many (2) 8.3% Needs Impv (1) 8.3% No (1) (21 N/A)	66.7% Yes (4) 33.3% Many (2) (4 N/A)	50% Yes (1) 50% Many (1) (7 NA)			



SUPPORTED EMPLOYMENT (continued)							
Question	2017 (sample=26)	2018 (sample=47)	2019 (sample=48)	2020 (sample=33 DDW)	2021 (sample=10)	2022 (Sample = 9)	
132. If #131 is No, is the individual trying new discovery experiences in the community to determine interests, abilities, skills and needs? '18IQR141		0% Yes 14% Needs Impv (3) 86% No (19) (23 N/A)	33% Yes (6) 11% Many (2) 6% Needs Impv (1) 50% No (9) (30 N/A)	62.5% Yes (5) 25% Many (2) 12.5% Needs Impv (1) (25 N/A)	66.7% Yes (2) 33.3% Many (1) (7 N/A)	100% Yes (1) (8 NA)	
133. Has the Guardian had the opportunity to gain information on how the individual responded during job exploration activities such as volunteering and/or trial work experiences? '18IQR142		18% Yes (5) 4% Many (1) 7% Needs Impv (2) 71% No (20) (17 N/A)	46% Yes (13) 11% Many (3) 11% Needs Impv (3) 32% No (9) (20 N/A)	76.2% Yes (16) 14.3% Many (3) 9.5% Needs Impv (2) (12 N/A)	62.5% Yes (5) 25% Many (2) 12.5% Needs Impv (1) (2 N/A)	75% Yes (3) 25% Many (1) (5 NA)	
134. Has the individual received information regarding the range of employment options available to him/her? '17IQR#26c, '18IQR143	4% Yes (1) 52% Need Impv (12) 43% No (10) (3 N/A)	7% Yes (2) 4% Many (1) 14% Needs Impv (4) 75% No (21) (17 N/A)	38% Yes (11) 14% Many (4) 3% Needs Impv (1) 45% No (13) (19 N/A)	81% Yes (17) 14.2% Many (3) 4.8% No (1) (12 N/A)	87.5% Yes (7) 12.5% Many (1) (2 N/A)	75% Yes (3) 25% Many (1) (5 NA)	
135. Has the Guardian received information regarding the range of employment options available for the individual? '18IQR144		14% Yes (4) 29% Needs Impv (8) 57% No (16) (17 N/A)	50% Yes (14) 11% Many (3) 14% Needs Impv (4) 25% No (7) (20 N/A)	81% Yes (17) 14.3% Many (3) 4.7% Needs Impv (1) (12 N/A)	87.5% Yes (7) 12.5% Needs Impv (1) (2 N/A)	100% Yes (4) (5 NA)	
136. If there are barriers to employment, has the Team, including the individual, addressed how to overcome those barriers to employment and integrating clinical info., AT, & therapies as necessary '17IQR#27b, '18IQR145	4% Yes (1) 13% Many (3) 9% Need Impv (2) 79% No (17)	11% Yes (3) 18% Needs Impv (5) 71% No (20) (17 N/A)	41% Yes (12) 21% Many (6) 7% Needs Impv (2) 31% No (9) (19 N/A)	60% Yes (12) 20% Many (4) 5% Needs Impv (1) 15% No (3) (13 N/A)	87.5% Yes (7) 12.5% Many (1) (2 N/A)	100% Yes (4) (5 NA)	
137. If there are barriers to employment, has the Team addressed with the Guardian how to overcome those barriers to employment and integrating clinical info., AT, & therapies as necessary? '18IQR146		11% Yes (3) 7% Many (2) 82% No (23) (17 N/A)	43% Yes (12) 7% Many (2) 4% Needs Impv (1) 46% No (13) (20 N/A)	68.4% Yes (13) 15.8% Many (3) 5.3% Needs Impv (1) 10.5% No (2) (14 N/A)	87.5% Yes (7) 12.5% Many (1) (2 N/A)	100% Yes (4) (5 NA)	



SUPPORTED EMPLOYMENT (continued)								
Question	2017 (sample=26)	2018 (sample=47)	2019 (sample=48)	2020 (sample=33 DDW)	2021 (sample=10)	2022 (Sample = 9)		
138. Has the individual participated in work or volunteer activities during the past year? '18IQR147		18% Yes (5) 50% Needs Impv (14) 32% No (9) (17 N/A)	40% Yes (12) 7% Many (2) 3% Needs Impv (1) 50% No (15) (18 N/A)	50% Yes (9) 27.8% Many (5) 5.5% Needs Impv (1) 16.7% No (3) (15 N/A)	42.9% Yes (3) 57.1% Many (4) (3 N/A)	0% Yes 50% Many (2) 50% No (2) (5 NA)		
139. Has the individual identified what type of work or volunteer activities he/she would like to do? '18IQR148		11% Yes (3) 4% Many (1) 25% Needs Impv (7) 61% No (17) (17 N/A)	43% Yes (13) 13% Many (4) 3% Needs Impv (1) 42% No (13) (17 N/A)	50% Yes (10) 35% Many (7) 15% Needs Impv (3) (13 N/A)	28.6% Yes (2) 57.1% Many (4) 14.3% Needs Impv (1) (3 N/A)	25% Yes (1) 75% Many (3) (5 NA)		
140. Does the Guardian support him/her working? '18IQR149		39% Yes (11) 61% No (17) (17 N/A)	41% Yes (12) 59% No (17) (19 N/A)	57.1% Yes (12) 42.9% No (9) (12 N/A)	66.7% Yes (4) 33.3% No (2) (4 N/A)	50% Yes (2) 50% No (2) (5 NA)		
142. Is the individual engaged in Supported Employment? CPRQ129, '18IQR151		14% Yes (4) 86% No (24) (17 N/A)	21% Yes (6) 79% No (22) (20 N/A)	15% Yes (3) 85% No (17) (13 N/A)	14.3% Yes (1) 85.7% No (6) (3 N/A)	0% Yes 100% No (4) (5 NA)		
144. Does the person have a Career Development Plan? CPRQ128 17IQR#26e, '18IQR153	0% Yes 9% Many (2) 26% Need Impv (6) 65% No (15) (3 N/A)	0% Yes 33% Many (2) 17% Needs Impv (1) 50% No (3) (39 N/A)	75% Yes (6) 25% No (2) (40 N/A)	60% Yes (3) 40% No (2) (28 N/A)	100% Yes (1) (9 N/A)	(9 NA)		



BEHAVIOR								
Question	2017 (sample=26)	2018 (sample=47)	2019 (sample=48)	2020 (sample=33 DDW)	2021 (sample=10)	2022 (Sample = 9)		
145. Is the person considered by the IDT to need behavior services now? CPRQ131; '17IQR#5d, '18IQR154	38% Yes (10) 62% No (62)	57% Yes (27) 43% No (20)	46% Yes (22) 54% No (26)	57.6% Yes (19) 42.4% No (14)	50% Yes (5) 50% No (5)	50% Yes (4) 50% No (4) (1 NA)		
146. Does the person need behavior services now? CPRQ132 '17IQR#11e, '18IQR155	42% Yes (11) 58% Many (15)	62% Yes (29) 38% No (18)	48% Yes (23) 52% No (25)	57.6% Yes (19) 42.4% No (14)	50% Yes (5) 50% No (5)	62.5% Yes (5) 37.5% No (3) (1 NA)		
147. Have behavioral assessments been completed? CPRQ133, '18IQR156		54% Yes (15) 21% Many (6) 18% Needs Impv (5) 7% No (2) (19 N/A)	43% Yes (10) 52% Many (12) 4% No (1) (25 N/A)	35% Yes (7) 50% Many (10) 10% Needs Impv (2) 5% No (1) (13 N/A)	80% Yes (4) 20% Needs Impv (1) (5 N/A)	80% Yes (4) 20% No (1) (4 NA)		
148. Does the person have a positive behavior support plan developed out of the behavior assessments that meets the person's needs? CPRQ134 '17IQR#5g, '18IQR157	70% Yes (16) 20% Many (2) 10% Need Impv (1) (16 N/A)	81% Yes (22) 11% Many (3) 7% No (2) (20 N/A)	87% Yes (20) 9% Many (2) 4% No (1) (25 N/A)	50% Yes (10) 35% Many (7) 10% Needs Impv (2) 5% No (1) (13 N/A)	80% Yes (4) 20% Many (1) (5 N/A)	60% Yes (3) 20% Many (1) 20% No (1) (4 NA)		
149. Has the staff been trained on the Positive Behavior Support Plan? CPRQ135; '17IQR#10d, '18IQR158	70% Yes (7) 20% Many (2) 10% Need Impv (2) (16 N/A)	85% Yes (22) 12% Many (3) 4% Needs Impv (1) (21 N/A)	83% Yes (19) 9% Many (2) 4% Needs Impv (1) 4% No (1) (25 N/A)	75% Yes (15) 10% Many (2) 10% Needs Impv (2) 5% No (1) (13 N/A)	80% Yes (4) 20% Many (1) (5 N/A)	80% Yes (4) 20% No (1) (4 NA)		



BEHAVIOR (continued)								
Question	2017 (sample=26)	2018 (sample=47)	2019 (sample=48)	2020 (sample=33 DDW)	2021 (sample=10)	2022 (Sample = 9)		
150. If needed, does the person have a Behavior Crisis Intervention Plan that meets the person's needs? CPRQ 73a; '17IQR#5h, '18IQR159	83% Yes (5) 17% Many (1) (20 N/A)	69% Yes (9) 23% Many (3) 8% No (1) (34 N/A)	58% Yes (7) 25% Many (3) 17% Needs Impv (2) (36 N/A)	40% Yes (4) 60% Many (6) (23 N/A)	50% Yes (1) 50% Many (1) (8 N/A)	50% Yes (1) 50% Many (1) (7 NA)		
151. Does the person receive behavioral services consistent with his/her needs? CPRQ 136 '17IQR#5i, '18IQR160	55% Yes (6) 18% Many (2) 27% Need Impv (3) (15 N/A)	68% Yes (19) 14% Many (4) 7% Needs Impv (2) 11% No (3) (19 N/A)	52% Yes (12) 43% Many (10) 4% No (1) (25 N/A)	30% Yes (6) 60% Many (12) 5% Needs Impv (1) 5% No (1) (13 N/A)	40% Yes (2) 60% Many (3) (5 N/A)	80% Yes (4) 20% No (1) (4 NA)		
152. Are behavior support services integrated into the ISP? CPRQ 137; '17IQR#11d, '18IQR161	40% Yes (4) 10% Many (1) 50% Need Impv (5)	57% Yes (16) 14% Many (4) 4% Needs Imp (1) 25% No (7) (19 N/A)	35% Yes (8) 35% Many (8) 17% Needs Impv (4) 13% No (3) (25 N/A)	55% Yes (11) 30% Many (6) 10% Needs Impv (2) 5% No (1) (13 N/A)	20% Yes (1) 80% Many (4) (5 N/A)	80% Yes (4) 20% No (1) (4 NA)		



ADAPTIVE EQUIPMENT / AUGMENTATIVE COMMUNICATION								
Question	2017 (sample=26)	2018 (sample=47)	2019 (sample=48)	2020 (sample=33 DDW)	2021 (sample=10)	2022 (Sample = 9)		
153. Has the person received all adaptive equipment needed? CPRQ138; '17IQR#25b, '18IQR162	48% Yes (12) 28% Many (7) 24% Need Impv (6) (1 N/A)	59% Yes (26) 30% Many (13) 11% Needs Impv (5) (3 N/A)	70% Yes (30) 26% Many (11) 5% Needs Impv (2) (5 N/A)	58.1% Yes (18) 25.8% Many (8) 16.1% Needs Impv (5) (2 N/A)	44.4% Yes (4) 55.6% Many (5) (1 N/A)	75% Yes (6) 25% Many (2) (1 NA)		
154. Has the person received all assistive technology needed? CPRQ139; '17IQR#25c, '18IQR163	57% Yes (8) 21% Many (3) 14% Need Impv (2) 7% No (1) (12 N/A)	78% Yes (28) 8% Many (3) 14% Needs Impv (5) (11 N/A)	76% Yes (25) 21% Many (7) 3% No (1) (15 N/A)	60.7% Yes (17) 35.7% Many (10) 3.6% Needs Impv (1) (5 N/A)	70% Yes (7) 30% Many (3)	16.7% Yes (1) 83.3% Many (5) (3 NA)		
155. Do direct care staff know how to appropriately help the person use his/her equipment? '17IQR#25f, '18IQR164	84% Yes (21) 4% Many (1) 12% Need Impv (3)	93% Yes (41) 5% Many (2) 2% Needs Impv (1) (3 N/A)	93% Yes (37) 3% Many (1) 5% Needs Impv (2) (7 N/A, 1 CND)	62.5% Yes (20) 31.3% Many (10) 6.2% Needs Impv (2) (1 N/A)	90% Yes (9) 10% Many (1)	87.5% Yes (7) 12.5% Many (1) (1 NA)		
156. Is the person's equipment and technology in good repair?'17IQR#25d, '18IQR165	68% Yes (17) 20% Many (5) 12% Need Impv (3) (1 CND)	77% Yes (33) 16% Many (7) 7% Needs Impv (3) (4 N/A)	85% Yes (34) 10% Many (4) 5% Needs Impv (2) (7 N/A, 1 CND)	71.9% Yes (23) 25% Many (8) 3.1% Needs Impv (1) (1 N/A)	80% Yes (8) 20% Many (2)	100% Yes (8) (1 NA)		
157. Is the person's equipment/technology available in all appropriate environments? '17IQR#25e, '18IQR166	56% Yes (14) 24% Many (6) 20% Need Impv (5) (1 CND)	54% Yes (28) 32% Many (14) 5% Needs Impv (2) (3 N/A)	75% Yes (30) 23% Many (9) 3% Needs Impv (1) (7 N/A, 1 CND)	65.7% Yes (21) 28.1% Many (9) 6.2% Needs Impv (2) (1 N/A)	50% Yes (5) 50% Many (5)	75% Yes (6) 25% Many (2) (1 NA)		
158. Has the person received all communication assessments and services? CPRQ140; '17IQR#10b, '18IQR167	88% Yes (21) 4% Many (1) 8% Need Impv (2) (2 N/A)	71% Yes (30) 24% Many (10) 5% Needs Impv (2) (5 N/A)	70% Yes (30) 28% Many (12) 2% No (1) (5 N/A)	43.3% Yes (13) 56.7% Many (17) (3 N/A)	40% Yes (4) 50% Many (5) 10% No (1)	50% Yes (4) 50% Many (4) (1 NA)		



INDIVIDUAL SERVICE PLANNING								
Question	2017 (sample=26)	2018 (sample=47)	2019 (sample=48)	2020 (sample=33 DDW)	2021 (sample=10)	2022 (Sample = 9)		
159. Does the person have an ISP that addresses live, work/learn, fun/relationships and health/other that correlates with the person's desires and capabilities, in accordance with DOH Regulations? CPRQ141 '17IQR#70, '18IQR168	92% Yes (24) 4% Need Impv (1) 4% No (1)	100% Yes (47)	85% Yes (41) 15% Many (7)	81.8% Yes (27) 15.2% Many (5) 3% No (1)	80% Yes (8) 20% Many (2)	88.9% Yes (8) 11.1% Needs Impv (1)		
160. Does the person have an ISP that contains a complete Vision Section that is based on a long-term view? CPRQ142 '17IQR#7a, '18IQR169	50% Yes (13) 19% Many (5) 31% Need Impv (8)	47% Yes (22) 21% Many (10) 28% Needs Impv (13) 4% No (2)	65% Yes (31) 23% Many (11) 13% Needs Impv (6)	39.4% Yes (13) 36.4% Many (12) 12.1% Needs Impv (4) 12.1% No (4)	40% Yes (4) 50% Many (5) 10% Needs Impv (1)	77.8% Yes (7) 22.2% Many (2)		
161. Does the person receive services and supports recommended in the ISP? CPRQ143; '17IQR#11a, '18IQR170	50% Yes (13) 31% Many (8) 19% Need Impv (5)	81% Yes (38) 11% Many (5) 9% Needs Impv (4)	79% Yes (38) 19% Many (9) 2% Needs Impv (1)	78.8% Yes (26) 15.2% Many (5) 3% Needs Impv (1) 3% No (1)	90% Yes (9) 10% Needs Impv (1)	66.7% Yes (6) 33.3% Many (3)		
162. Does the person have adequate access to and use of generic services and natural supports? CPRQ144; '17IQR#33f, '18IQR171	58% Yes (15) 23% Many (6) 19% Need Impv (5)	57% Yes (27) 26% Many (12) 17% Needs Impv (8)	67% Yes (32) 31% Many (15) 2% Needs Impv (1)	81.8% Yes (27) 18.2% Many (6)	100% Yes (10)	100% Yes (9)		
163. Is the person integrated into the community? CPRQ145; '17IQR#29g, '18IQR172	28% Yes (7) 16% Many (4) 40% Need Impv (10) 16% No (4)	32% Yes (15) 17% Many (8) 47% Needs Impv (22) 4% No (2)	58% Yes (28) 23% Many (11) 17% Needs Impv (8) 2% No (1)	72.7% Yes (24) 18.2% Many (6) 9.1% Needs Impv (3)	70% Yes (7) 30% Many (3)	55.6% Yes (5) 22.2% Many (2) 22.2% Needs Impv (2)		
164. Is the total program of the level of intensity adequate to meet this person's needs? CPRQ147; '17IQR#36, '18IQR174	0% Yes 46% Many (12) 54% Need Impv (14)	2% Yes (1) 66% Many (31) 32% Needs Impv (15)	13% Yes (6) 67% Many (32) 21% Needs Impv (10)	0% Yes 75.8% Many (25) 24.2% Needs Impv (8)	0% Yes 80% Many (8) 20% Needs Impv (2)	0% Yes 77.8% Many (7) 22.2% Needs Impv (2)		



Thank you!

Lundy Tvedt
DHI IQR Supervisor
Lundy.Tvedt@state.nm.us
Phone: 505-231-9047