2012 HOSPITAL INPATIENT DISCHARGE DATA

Health Systems Epidemiology Program
Epidemiology and Response Division
New Mexico Department of Health
Revised March 2014

The New Mexico Department of Health

Secretary of Health

Retta Ward, MPH

Deputy Secretary

Lynn Gallagher

State Epidemiologist

Michael Landen, MD MPH

ACKNOWLEDGEMENTS

The 2012 Hospital Inpatient Discharge Data report was produced by the New Mexico Department of Health (NMDOH) Epidemiology and Response Division. The NMDOH would like to specifically thank Sandeep Patel with the Information Technology Services Division of DOH for the collection and reporting of the 2012 hospital inpatient discharge data.

Hospital Inpatient Discharge Data Report Team Members

Department of Health: Nicole Katz, Abubakar Ropri, Michael Landen, Sandeep Patel, Gabriel Worley, and Brian Woods.

Sources of Data

New Mexico Hospital Inpatient Discharge Data: All New Mexico general and specialty hospitals are required to report hospital inpatient discharge data quarterly to the NMDOH. The NMDOH maintains the Hospital Inpatient Discharge Database (HIDD). The 2012 New Mexico data presented in this report was generated from the HIDD.

United States Hospital Inpatient Discharge Data: U.S. data used for comparison with New Mexico data was provided by the National Center for Health Statistics' National Health Statistics Reports. The report presents the most current nationally representative data on inpatient care, excluding newborns, in the U.S. Data are from the 2010 National Hospital Discharge Survey, the longest continuously running nationally representative survey of hospital utilization.

State Population Estimates: State population estimates used for the denominator in hospitalization discharge rates were generated by the NM Population Estimates, Geospatial and Population Studies (GPS) Program, University of New Mexico. The GPS evaluates all input data and employs a housing unit-based methodology, validated by building permits and birth/death records. Population denominators for 2012 were used. Rates were age-adjusted to the 2000 U.S. standard population, when indicated.

Definitions: Definitions for diagnoses and procedures presented in this report may be found at http://icd9.chrisendres.com.

Revision of 2012 Hospital Inpatient Discharge Data Report

This is a revised version of the 2012 HIDD Report published in January 2014. Exclusion criteria were revised slightly resulting in minimal changes to the data.

TABLE OF CONTENTS

EXECUTIVE SUMMARY1
NEW MEXICO HEALTH AND HUMAN SERVICES REGIONS
NEW MEXICO HOSPITALS REPORTING HOSPITAL INPATIENT DISCHARGE DATA IN 20124
OVERALL HOSPITAL INPATIENT DISCHARGES5
Percent Distribution of Hospital Inpatient Discharges by Average Length of Stay and Age5
Number, Rate, and Average Length of Stay for Discharges by Age, Region and Gender6
Hospital Inpatient Discharge Rates by Age and Gender7
Hospital Inpatient Discharges by Category of First-listed Diagnosis and Age8
Hospital Inpatient Discharges by Category of First-listed Diagnosis and Gender9
Hospital Inpatient Discharges by Category of First-listed Diagnosis and Region10
NM and U.S. Hospital Inpatient Discharge Rates by Category of First-listed Diagnosis11
Hospital Inpatient Discharge Rates by Category of First-listed Diagnosis and Age12
Hospital Inpatient Discharge Rates by Category of First-listed Diagnosis and Gender13
Hospital Inpatient Discharge Rates by Category of First-listed Diagnosis and Region14
APPENDIX TABLES
Appendix Table 1: Number of Discharges by First-listed Diagnosis and Age, New Mexico, 2012 – Expanded Listing
Appendix Table 2: Number of Discharges by First-listed Diagnosis and Gender, New Mexico, 2012 -Expanded Listing
Appendix Table 3: Number of Discharges by First-listed Diagnosis and Region, New Mexico, 2012 – Expanded Listing
Appendix Table 4: Rate of Discharges by First-listed Diagnosis, New Mexico (2012) and U.S. (2010) - Expanded Listing
Appendix Table 5: Rate of Discharges by First-listed Diagnosis and Age, New Mexico, 2012 – Expanded Listing

Appendix Table 6: Rate of Discharges by First-listed Diagnosis and Gender, New Mexico, 2012 -

Expanded Listing

- Appendix Table 7: Rate of Discharges by First-listed Diagnosis and Region, New Mexico, 2012 Expanded Listing
- Appendix Table 8: Average Length of Stay by First-listed Diagnosis and Age, New Mexico, 2012 Expanded Listing
- Appendix Table 9: Average Length of Stay by First-listed Diagnosis and Gender, New Mexico, 2012

 Expanded Listing
- Appendix Table 10: Average Length of Stay by First-listed Diagnosis and Region, New Mexico, 2012

 Expanded Listing

EXECUTIVE SUMMARY

The New Mexico Health Information System (HIS) was established in 1989 pursuant to the Health Information System Act, Section 24-14A-1 through Section 24-14A-10 NMSA 1978. The NMDOH is charged with creating rule regarding the collection, use and reporting of these data (NMAC 7.1.27). The rule relates to several specific areas, including specific information to be reported by state licensed general and specialty hospitals, the data access policy and public reporting requirements.

The NMDOH maintains the Hospital Inpatient Discharge Database (HIDD). This report is based on data generated from the HIDD. The hospital inpatient diagnoses contained in the database were coded using the International Classification of Diseases, Ninth Revision, Clinical Modification (ICD-9-CM). General and specialty hospitals in the state are required to report hospital inpatient discharge data quarterly to the NMDOH. Federal facilities are not required to report HIDD data to the NMDOH. Therefore, data from Indian Health Service (IHS) facilities and the Veterans Affairs (VA) Hospital are not included. However, the NMDOH is exploring ways to access IHS and VA Hospital data.

An inpatient discharge occurs when a patient is admitted overnight to a hospital and leaves that hospital. Thus, an individual who is transferred from hospital A to hospital B would be included in the discharges from hospital A with a second discharge from hospital B.

This report presents overall New Mexico hospital inpatient discharge numbers, rates, and average lengths of stay by age, gender and region. In 2012, 37 general and 13 specialty hospitals reported hospital inpatient discharge data to the NMDOH. These 50 non-federal hospitals reported a total of 161,711 discharges for New Mexico residents. Duplicate records and records with out-of-state or unknown zip codes, unknown age, unknown gender, unknown or invalid primary diagnosis codes and discharges that were not inpatient discharges were excluded from this count. Discharges of newborns were also excluded to be consistent with federal reporting standards.

Of the 161,711 reported discharges, approximately 60 percent were among females and 40 percent were among males. Thirty-five percent of all discharges occurred among residents over the age of 65 years. The highest discharge rate by region was 832.9 discharges per 10,000 population in the Southeast region, and the lowest rates were in the Southwest region, reporting 721.6 discharges per 10,000 population.

Disclaimer

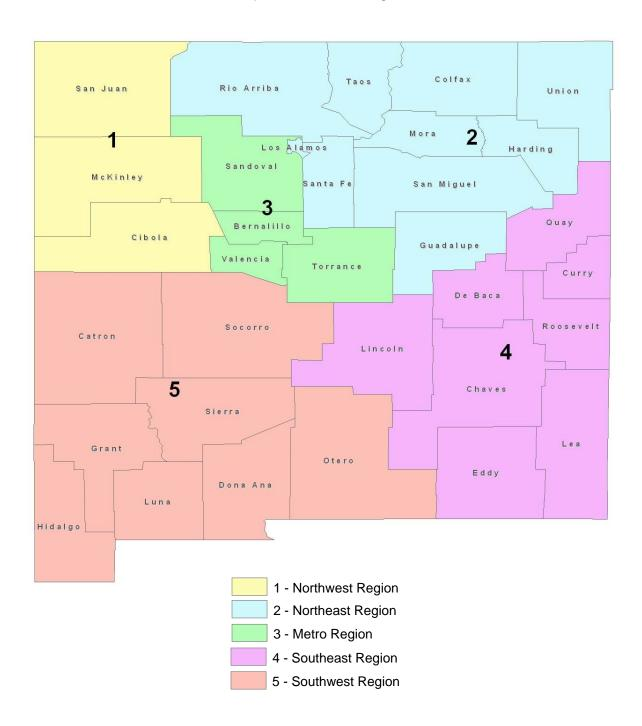
This report is intended to be a reference document for researchers and planners and does not include interpretation or hypotheses. Although data is verified with the submitting hospital, all data and information presented in this report are as submitted by reporting hospitals to the NMDOH. The original data is the responsibility of the submitting hospital.

Several records were excluded from the data reported in this report. As indicated in the table below, duplicate records and records with out-of-state or unknown zip codes, unknown age, unknown gender, unknown or invalid primary diagnosis codes and discharges that were not inpatient discharges or discharges from specialty hospitals were excluded. Discharges of newborns were excluded to be consistent with federal reporting standards.

Excluded Records 2012 HIDD	
Total Records Collected	228,699
Specialty Hospital Discharges	5,931
Duplicates	3,330
Not Inpatient	26,549
Unknown Gender	9
Unknown Age	0
Invalid Diagnosis Code (Primary Diagnosis = 000.8)	29
Unknown Primary Diagnosis	536
Newborns	24,221
Out-of-State or Unknown Zip Codes	6,383
Remaining Records used in 2012 HIDD Reporting	161,711

NEW MEXICO HEALTH REGIONS

The data in this report is presented by age, gender, and New Mexico Health Regions in 2012. Below is a map of the Health Regions.



NEW MEXICO HOSPITALS REPORTING HOSPITAL INPATIENT DISCHARGE DATA IN 2012

General Hospitals	Specialty Hospitals
Advanced Care Hospital of Southern NM	AMG Specialty Hospital-Albuquerque
Alta Vista Regional Hospital	Healthsouth Rehabilitation Hospital
Artesia General Hospital	Kindred Hospital Albuquerque
Carlsbad Medical Center	NM Behavioral Health Institute
CHRISTUS St. Vincent Regional Medical	NM Rehabilitation Center
Cibola General Hospital	Peak Behavioral Health Services
Dr. Dan C Trigg Memorial Hospital	San Juan Regional Rehabilitation Hospital
Eastern NM Medical Center	Turquoise Lodge
Gerald Champion Regional Medical Center	UNM Children's Psychiatric Center
Gila Regional Medical Center	UNM Psychiatric Center
Guadalupe County Hospital	Mesilla Valley Hospital
Holy Cross Hospital	Lovelace Rehabilitation Hospital
Lea Regional Hospital	Rehabilitation Hospital of Southern NM
Lincoln County Medical Center	
Los Alamos Medical Center	
Lovelace Medical Center/Heart Hospital of NM	
Lovelace Regional Hospital-Roswell	
Lovelace Westside Hospital	
Lovelace Women's Hospital	
Memorial Medical Center	
Mimbres Memorial Hospital	
Miners' Colfax Medical Center	
Mountain View Regional Medical Center	
Nor-Lea General Hospital	
Plains Regional Medical Center - Clovis	
Presbyterian Hospital	
Presbyterian Espanola Hospital	
Presbyterian Kaseman Hospital	
Presbyterian Rio Rancho Emergency Center	
Rehoboth McKinley Christian Health	
Roosevelt General Hospital	
San Juan Regional Medical Center	
Sierra Vista Hospital	
Socorro General Hospital	
Union County General Hospital	
UNM Hospital	
UNM Sandoval Regional Medical Center	

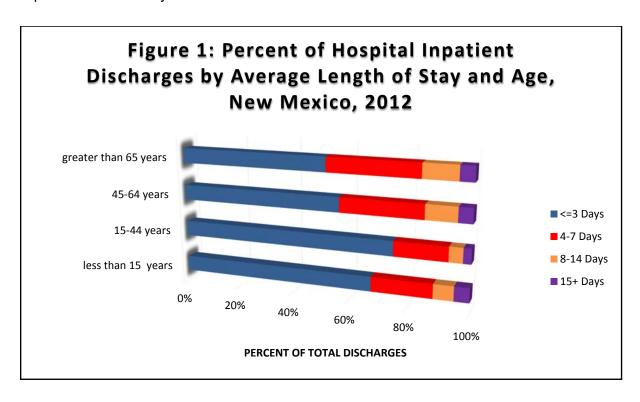
OVERALL HOSPITAL INPATIENT DISCHARGES

This section provides hospital inpatient discharge numbers, rates, and average lengths of stay by age, gender and region for New Mexico in 2012. Included in this section are a series of tables by first-listed diagnosis and a series of tables by all-listed procedures. The first-listed diagnosis refers to a mention of a specific disease or injury ICD-9-CM code in the first of 18 diagnostic fields of a patient's medical record or the first recorded final diagnosis on a patient's medical record.

Percent Distribution of Hospital Inpatient Discharges by Average Length of Stay and Age

The percent distributions of hospital inpatient discharges by average length of stay and age for New Mexico in 2012 are provided in Figure 1:

- 67.7 percent of patients less than 15 years of age, 75.0 percent of patients 15-44 years of age, 56.7 percent of patients 45-64 years of age, and 52.1 percent of patients 65 and older were hospitalized for three days or less;
- 20.6 percent of patients less than 15 years of age, 17.9 percent of patients 15-44 years of age, 28.2 percent of patients 45-64 years of age, and 31.5 percent of patients 65 and older were hospitalized for four to seven days;
- 6.7 percent of patients less than 15 years of age, 4.5 percent of patients 15-44 years of age, 10.4 percent of patients 45-64 years of age, and 11.6 percent of patients 65 and older were hospitalized for eight to 14 days; and
- 5.0 percent of patients less than 15 years of age, 2.6 percent of patients 15-44 years of age,
 4.7 percent of patients 45-64 years of age, and 4.8 percent of patients 65 and older were hospitalized for 15 days or more.



Number, Rate, and Average Length of Stay for Discharges by Age, Region and Gender

161,711 inpatients were discharged from non-federal general and specialty hospitals in New Mexico in 2012 and are described in Table 1.

- Approximately 60 percent were female and 40 percent were male;
- Six percent of people hospitalized were less than 15 years of age, 33 percent were 15-44 years of age, 26 percent were 45-64 years of age, and 35 percent were 65 and older;
- Among males, those greater than 45 years of age had the longest average length of stay (5.1 days), and among females, those greater than 65 years of age had the longest average length of stay (4.9 days);
- The highest discharge rate by region was 832.9 discharges per 10,000 population in the Southeast Region while the lowest rates were in the Metro (715.6 discharges per 10,000 population).
- The average length of stay ranged from 3.9 days in the Southeast Region to 4.7 days in the Metro Region.

Table 1: Number, Rate and Average Length of Stay for Hospital Inpatient Discharges by Age, Region and Gender, New Mexico, 2012

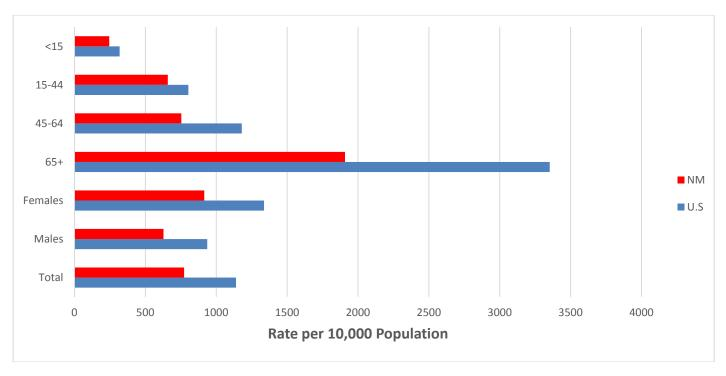
Discharges by Age, Region and	i Gender, New Mexic	0, 2012	
Number of Discharges by Age Group	Total	Males	Females
All Ages	161,711	64,819	96,892
< 15	10,562	5,686	4,876
15-44	53,511	13,272	40,239
45-64	41,721	20,936	20,785
65+	55,917	24,925	30,992
Number of Discharges by All Regions	Total	Males	Females
Northwest	17,573	7,564	10,009
Northeast	24,599	10,571	14,028
Metro	66,132	25,787	40,345
Southeast	24,518	9,224	15,294
Southwest	28,889	11,673	17,216
Rates of Discharge by Age Group	Total	Males	Females
All Ages	773.2	627.6	915.2
< 15	244.6	258.6	230.1
15-44	658.2	321.9	1,004.4
45-64	753.5	779.3	729.2
65+	1,908.4	1,890.0	1,923.5
Rates of Discharge by Region	Total	Males	Females
All Regions	748.8	622.6	881.2
Northwest	797.0	733.0	870.5
Northeast	776.2	666.0	901.3
Metro	715.6	589.8	842.9
Southeast	832.9	644.3	1,035.9
Southwest	721.6	589.3	859.2
Average Length of Stay by Age Group	Total	Males	Females
All Ages	4.4	5.0	4.1
< 15	4.6	4.6	4.5
15-44	3.5	4.9	3.0
45-64	4.9	5.1	4.7
65+	5.0	5.1	4.9
Average Length of Stay by Region	Total	Males	Females
All Regions	4.4	5.0	4.1
Northwest	4.6	5.1	4.3
Northeast	4.2	4.6	4.0
Metro	4.7	5.4	4.3
Southeast	3.9	4.4	3.6
Southwest	4.3	4.9	3.9

Hospital Inpatient Discharge Rates by Age and Gender

As shown in Figure 2 below:

- The total hospital inpatient discharge rate per 10,000 population was 773.2 for New Mexico in 2011 and 1,139.6 for the U.S. in 2010;
- The discharge rate was lower for both males (627.6) and females (915.2) in New Mexico than males (936.2) and females (1,337.1) in the U.S; and
- The largest age-specific difference occurred among those 65 years and older. The New Mexico rate was 1,908.4 while the U.S. rate was 3,352.6.

Figure 2: Hospital Inpatient Discharge Rates by Age and Gender, New Mexico (2012) and United States (2010)



Note: Except for age-specific rates, all New Mexico rates are age-adjusted to the 2000 U.S. standard population.

Discharges by Category of First-listed Diagnosis and Age

The top three reasons for hospitalization among all age groups in New Mexico in 2012 were Diseases of the Circulatory System (20,116), Diseases of the Digestive System (18,960), and Diseases of Respiratory System (15,583) (Table 2). The top three reasons for hospitalization by age group were as follows:

- For inpatients less than 15 years of age, Diseases of the Respiratory System (3,580), Diseases of the Digestive System (1,033), and Injury and Posioning (870);
- For inpatients 15-44 years of age, Supplementary Classifications (22,823), Diseases
 of the Digestive System (5,152) and Mental Disorders (4,857);
- For inpatients 45-64 years of age, Diseases of the Digestive System (6,454), Diseases of the Circulatory System (6,134) and Injury and Poisoning (3,965); and
- For inpatients 65 years and older, Diseases of the Circulatory System (12,515), Diseases of the Respiratory System (6,869), and Diseases of the Digestive System (6,321).

Table 2: Number of Hospital Inpatient Discharges by Category of First-listed Diagnosis and Age, New Mexico, 2012

Diagnosis Codes 45 - 64 < 15 15 - 44 65 + **NM Total** Category of First-listed Diagnosis (ICD-9-CM Codes) Years Years Years Years 401 1,514 Infectious and Parasitic Diseases 001-139 8,683 2,777 3,991 5.978 2.420 Neoplasms 140-239 118 881 2.559 475 Endocrine, Nutritional and Metabolic Diseases, and 6,050 1,631 1,902 2,042 240-279 Immunity Disorders 1.478 421 637 Diseases of the Blood and Blood-Forming Organs 280-289 159 261 9.611 574 4.857 2.966 1.214 Mental Disorders 290-319 Diseases of the Nervous System and Sense Organs 320-389 3,142 400 845 919 978 20,116 78 1.389 6,134 12,515 390-459 Diseases of the Circulatory System 15.583 3.580 1.436 3.698 6.869 Diseases of the Respiratory System 460-519 18.960 1.033 5.152 6.454 6.321 Diseases of the Digestive System 520-579 8.554 392 2,126 2,354 3.682 Diseases of the Genitourinary System 580-629 3,698 11 3.681 6 Complications of Pregnancy, Childbirth, and Puerperium 630-677 3,630 332 1.120 1,216 962 Diseases of the Skin and Subcutaneous Tissue 680-709 116 930 3,773 4,665 9,484 Diseases of the Musculoskeletal System and Connective 710-739 Tissue 385 97 740-759 642 gg 61 Congenital Anomalies 847 847 0 0 0 Certain Conditions Originating in the Perinatal Period 760-779 472 5.629 916 1.846 2.395 Symptoms, Signs, and III-Defined Conditions 780-799 14.201 870 3.846 3.965 5.520 Injury and Poisoning 800-999 25,396 318 22,823 770 1,485 Supplementary Classifications V01-V84

Hospital Inpatient Discharges by Category of First-listed Diagnosis and Gender

The top five reasons for hospitalization by category of first-listed diagnosis for males in New Mexico in 2012 were Diseases of the Circulatory System (10,862), Diseases of the Digestive System (9,045), Diseases of the Respiratory System (7,715), Injury and Poisoning (6,936), and Mental Disorders (4,973), (Table 3).

The top five reasons for hospitalization by category of first-listed diagnosis for females were Supplementary Classifications (24,058), Diseases of the Digestive System (9,915), Diseases of the Circulatory System (9,254), Diseases of Respiratory System (7,868) and Injury and Poisoning (7,265).

Table 3: Number of Hospital Inpatient Discharges by Category of First-listed Diagnosis and Gender, New Mexico, 2012

Category of First-listed Diagnosis	Diagnosis Codes (ICD-9-CM Codes)	NM Total	Males	Females
Infectious and Parasitic Diseases	001-139	8,683	4,242	4,441
Neoplasms	140-239	5,978	2,453	3,525
Endocrine, Nutritional and Metabolic Diseases, and Immunity Disorders	240-279	6,050	2,953	3,097
Diseases of the Blood and Blood-Forming Organs	280-289	1,478	630	848
Mental Disorders	290-319	9,611	4,973	4,638
Diseases of the Nervous System and Sense Organs	320-389	3,142	1,428	1,714
Diseases of the Circulatory System	390-459	20,116	10,862	9,254
Diseases of the Respiratory System	460-519	15,583	7,715	7,868
Diseases of the Digestive System	520-579	18,960	9,045	9,915
Diseases of the Genitourinary System	580-629	8,554	2,835	5,719
Complications of Pregnancy, Childbirth, and Puerperium	630-677	3,698	0	3,698
Diseases of the Skin and Subcutaneous Tissue	680-709	3,630	1,947	1,683
Diseases of the Musculoskeletal System and Connective Tissue	710-739	9,484	4,185	5,299
Congenital Anomalies	740-759	642	318	324
Certain Conditions Originating in the Perinatal Period	760-779	847	477	370
Symptoms, Signs, and III-Defined Conditions	780-799	5,629	2,465	3,164
Injury and Poisoning	800-999	14,201	6,936	7,265
Supplementary Classifications	V01-V84	25,396	1,338	24,058

Hospital Inpatient Discharges by Category of First-listed Diagnosis and Region

The top three reasons for hospitalization by category of first-listed diagnosis by region in New Mexico in 2012 (Table 4) were as follows:

- Northwest Region Supplementary Classifications (2,415), Diseases of the Digestive System (2,202), and Diseases of the Circulatory System (2,190);
- Northeast Region Supplementary Classifications (3,352), Diseases of the Digestive System (3,140), and Diseases of the Circulatory System (2,858);
- Metro Region Supplementary Classifications (11,021), Diseases of the Circulatory System (8,234), and Diseases of the Digestive System (7,555);
- Southeast Region Supplementary Classifications (4,306), Diseases of the Respiratory System (3,048), and Diseases of the Digestive System (2,664);
- Southwest Region—Supplementary Classifications (4,302), Diseases of the Circulatory System (4,269), and Diseases of the Digestive System (3,399);

Table 4: Number of Hospital Inpatient Discharges by Category of First-listed Diagnosis and Region, New Mexico, 2012

Category of First-listed Diagnosis	Diagnosis Codes (ICD-9-CM Codes)	NM Total	NW Region	NE Region	Metro Region	SE Region	SW Region
Infectious and Parasitic Diseases	001-139	8,683	932	1,225	3,665	1,392	1,469
Neoplasms	140-239	5,978	534	961	2,772	637	1,074
Endocrine, Nutritional and Metabolic Diseases, and Immunity Disorders	240-279	6,050	741	853	2,177	1,062	1,217
Diseases of the Blood and Blood-Forming Organs	280-289	1,478	173	210	546	230	319
Mental Disorders	290-319	9,611	1,200	1,191	3,647	2,029	1,544
Diseases of the Nervous System and Sense Organs	320-389	3,142	311	447	1,353	379	652
Diseases of the Circulatory System	390-459	20,116	2,190	2,858	8,234	2,565	4,269
Diseases of the Respiratory System	460-519	15,583	1,851	2,369	5,394	3,048	2,921
Diseases of the Digestive System	520-579	18,960	2,202	3,140	7,555	2,664	3,399
Diseases of the Genitourinary System	580-629	8,554	785	1,390	3,056	1,596	1,727
Complications of Pregnancy, Childbirth, and Puerperium	630-677	3,698	349	432	1,819	556	542
Diseases of the Skin and Subcutaneous Tissue	680-709	3,630	385	629	1,366	614	636
Diseases of the Musculoskeletal System and Connective Tissue	710-739	9,484	834	1,726	4,487	976	1,461
Congenital Anomalies	740-759	642	87	104	314	46	91
Certain Conditions Originating in the Perinatal Period	760-779	847	184	164	290	115	94
Symptoms, Signs, and III-Defined Conditions	780-799	5,629	742	1,041	2,101	747	998
Injury and Poisoning	800-999	14,201	1,658	2,506	6,309	1,554	2,174
Supplementary Classifications	V01-V84	25,396	2,415	3,352	11,021	4,306	4,302

NM and U.S. Hospital Inpatient Discharge Rates by Category of First-listed Diagnosis

Hospital inpatient discharge rates by category of first-listed diagnosis for New Mexico in 2012 and the U.S. in 2010 are provided in Table 5. Data highlights include the following:

- The first-listed diagnosis category with the highest rate in New Mexico was Supplementary Classifications at 126.5 per 10,000 population while the U.S. rate for the same diagnosis was 164.1;
- The first-listed diagnosis category with the highest rate in the U.S. was Diseases of the Circulatory System at 196.0 while the New Mexico rate for the same diagnosis was 87.8;
- While most U.S. rates were higher than New Mexico rates, New Mexico's rate for Complications of Pregnancy, Childbirth and Puerperium was higher than the U.S. rate (NM rate 19.0,U.S rate 16.6) as was the New Mexico rate for Symptoms, Signs, and Ill Defined Conditions (NM rate 25.4, US rate 6.3).

Table 5: Hospital Inpatient Discharge Rates per 10,000 Population by Category of First-listed Diagnosis, New Mexico, 2012 and United States, 2010

Diagnosis, New Mexico, 2012 and Officed States, 2010 Rate per 10,0							
Category of First-listed Diagnosis	Diagnosis Codes (ICD-9-CM Codes)	•	U.S. Rate				
Infectious and Parasitic Diseases	001-139	39.2	40.0				
Neoplasms	140-239	26.4	53.2				
Endocrine, Nutritional and Metabolic Diseases, and Immunity Disorders	240-279	28.0	60.4				
Diseases of the Blood and Blood-Forming Organs	280-289	6.7	17.5				
Mental Disorders	290-319	46.9	79.4				
Diseases of the Nervous System and Sense Organs	320-389	14.6	26.4				
Diseases of the Circulatory System	390-459	87.8	196.0				
Diseases of the Respiratory System	460-519	70.3	109.8				
Diseases of the Digestive System	520-579	87.5	109.5				
Diseases of the Genitourinary System	580-629	40.0	69.6				
Complications of Pregnancy, Childbirth, and Puerperium	630-677	19.0	16.6				
Diseases of the Skin and Subcutaneous Tissue	680-709	17.1	25.0				
Diseases of the Musculoskeletal System and Connective Tissue	710-739	40.4	62.6				
Congenital Anomalies	740-759	3.0	6.2				
Certain Conditions Originating in the Perinatal Period	760-779	4.0	5.7				
Symptoms, Signs, and III-Defined Conditions	780-799	25.4	6.3				
Injury and Poisoning	800-999	65.8	95.0				
Supplementary Classifications	V01-V84	126.5	164.1				

Note: New Mexico rates are age-adjusted to the 2000 U.S. standard population.

^{*}Figure does not meet standards of reliability or precision

Hospital Inpatient Discharge Rates by Category of First-listed Diagnosis and Age

The highest discharge rates per 10,000 population by category of first-listed diagnosis and age group for New Mexico in 2012 (Table 6) were as follows:

- For inpatients less than 15 years of age, Diseases of the Respiratory System (82.9), Diseases of the Digestive System (23.9) and Injury and Poisoning (20.2);
- For inpatients 15-44 years of age, Supplementary Classifications (280.8), Diseases of the Digestive System (63.4) and Mental Disorders (59.8);
- For inpatients 45-64 years of age, Diseases of the Digestive System (116.6), Diseases of the Circulatory System (110.8) and Injury and Poisoning (71.6); and
- For inpatients 65 years and older, Diseases of the Circulatory System (427.1), Diseases of the Respiratory System (234.4) and Diseases of the Digestive System (215.7).

Table 6: Hospital Inpatient Discharge Rates per 10,000 Population by Category of First-listed Diagnosis and Age, New Mexico, 2012

	Diagnosis Codes		Rate p	er 10,00	0 Popul	ation
Category of First-listed Diagnosis	(ICD-9-CM Codes)	NM	< 15	15 - 44		65 +
	· ·	Rate	Years	Years	Years	Years
Infectious and Parasitic Diseases	001-139	39.2	9.3	18.6	50.2	136.2
Neoplasms	140-239	26.4	2.7	10.8	43.7	87.3
Endocrine, Nutritional and Metabolic Diseases, and Immunity	240-279	28.0	11.0	20.1	34.4	69.7
Disorders	240-213					
Diseases of the Blood and Blood-Forming Organs	280-289	6.7	3.7	3.2	7.6	21.7
Mental Disorders	290-319	46.9	13.3	59.8	53.6	41.4
Diseases of the Nervous System and Sense Organs	320-389	14.6	9.3	10.4	16.6	33.4
Diseases of the Circulatory System	390-459	87.8	1.8	17.1	110.8	427.1
Diseases of the Respiratory System	460-519	70.3	82.9	17.7	66.8	234.4
Diseases of the Digestive System	520-579	87.5	23.9	63.4	116.6	215.7
Diseases of the Genitourinary System	580-629	40.0	9.1	26.2	42.5	125.7
Complications of Pregnancy, Childbirth, and Puerperium	630-677	19.0	0.2†	45.3	0.1	0.0
Diseases of the Skin and Subcutaneous Tissue	680-709	17.1	7.7	13.8	22.0	32.8
Diseases of the Musculoskeletal System and Connective	710-739	40.4	2.7	11.4	68.1	159.2
Tissue	710-739					
Congenital Anomalies	740-759	3.0	8.9	1.2	1.8	2.1
Certain Conditions Originating in the Perinatal Period	760-779	4.0	19.6	0.0	0.0	0.0
Symptoms, Signs, and III-Defined Conditions	780-799	25.4	10.9	11.3	33.3	81.7
Injury and Poisoning	800-999	65.8	20.2	47.3	71.6	188.4
Supplementary Classifications	V01-V84	126.5	7.4	280.8	13.9	50.7

Note: New Mexico rates are age-adjusted to the 2000 U.S. standard population. Rates by age group are crude rates.

Hospital Inpatient Discharge Rates by Category of First-listed Diagnosis and Gender

The top five discharge rates by category of first-listed diagnosis for males in New Mexico in 2012 were attributable to Diseases of the Circulatory System (103.1), Diseases of the Digestive System (87.2), Diseases of the Respiratory System (74.5), Injury and Poisoning (67.9), and Mental Disorders (49.4) (Table 7).

The top five discharge rates by category of first-listed diagnosis for females were attributable to Supplementary Classifications (244.5), Diseases of the Digestive System (87.7), Diseases of the Circulatory System (74.3), Diseases of the Respiratory System (67.1), and Injury and Poisoning (62.8).

Table 7: Hospital Inpatient Discharge Rates per 10,000 Population by Category of First-listed Diagnosis and Gender, New Mexico, 2012

Category of First-listed Diagnosis	Diagnosis Codes	Rates pe	r 10,000 P	opulation
Category of First-listed Diagnosis	(ICD-9-CM Codes)	NM Rate	Male	Female
Infectious and Parasitic Diseases	001-139	39.2	41.3	37.6
Neoplasms	140-239	26.4	22.3	30.6
Endocrine, Nutritional and Metabolic Diseases, and Immunity Disorders	240-279	28.0	28.5	27.5
Diseases of the Blood and Blood-Forming Organs	280-289	6.7	6.0	7.4
Mental Disorders	290-319	46.9	49.4	44.2
Diseases of the Nervous System and Sense Organs	320-389	14.6	13.8	15.5
Diseases of the Circulatory System	390-459	87.8	103.1	74.3
Diseases of the Respiratory System	460-519	70.3	74.5	67.1
Diseases of the Digestive System	520-579	87.5	87.2	87.7
Diseases of the Genitourinary System	580-629	40.0	27.7	52.0
Complications of Pregnancy, Childbirth, and Puerperium	630-677	19.0	0.0	38.6
Diseases of the Skin and Subcutaneous Tissue	680-709	17.1	19.0	15.2
Diseases of the Musculoskeletal System and Connective Tissue	710-739	40.4	38.0	42.5
Congenital Anomalies	740-759	3.0	3.0	3.0
Certain Conditions Originating in the Perinatal Period	760-779	4.0	4.4	3.6
Symptoms, Signs, and III-Defined Conditions	780-799	25.4	23.6	27.0
Injury and Poisoning	800-999	65.8	67.9	62.8
Supplementary Classifications	V01-V84	126.5	12.7	244.5

Note: Rates are age-adjusted to the 2000 U.S. standard population.

Hospital Inpatient Discharge Rates by Category of First-listed Diagnosis and Region

Hospital inpatient discharge rates per 10,000 population by category of first- listed diagnosis and region for New Mexico in 2012 are listed in Table 8. Among all five regions:

- The Northeast Region had the highest rate for Injury and Poisoning (78.9) followed by the Northwest Region (76.1), Metro Region (68.4), Southeast Region (52.4) and Southwest Region (54.0);
- The Metro Region had the highest rate for Complications due to Pregnancy, Childbirth and Pueriperium (20.9), followed by the Southeast Region (20.1), Northeast Region (18.2), Southwest Region (15.7), and Northwest Region (15.5);
- The Southeast Region had the highest rate for Diseases of the Respiratory System (98.1) followed by the Northwest Region (81.0), Northeast Region (72.2), Southwest Regions (69.0), and Metro Region (58.2);
- The Northwest Region had the highest rate for Diseases of the Circulatory System (103.9) followed by the Southwest Region (96.5), Metro Region (86.9), Southeast Region (82.2), and Northeast Region (76.7).

Table 8: Hospital Inpatient Discharge Rates per 10,000 Population by Category of First-listed Diagnosis and Region, New Mexico, 2012

				Rates p	er 10,000	Populati	on
Category of First-listed Diagnosis	Diagnosis Codes (ICD-9-CM Codes)	NM Rate	NW Region	NE Region	Metro Region	SE Region	SW Region
Infectious and Parasitic Diseases	001-139	39.2	43.3	36.2	39.1	46.1	35.1
Neoplasms	140-239	26.4	24.3	26.8	28.9	21.6	25.4
Endocrine, Nutritional and Metabolic Diseases, and Immunity Disorders	240-279	28.0	33.9	26.4	23.5	36.5	30.6
Diseases of the Blood and Blood-Forming Organs	280-289	6.7	7.8	6.2	5.9	7.6	7.6
Mental Disorders	290-319	46.9	55.6	42.0	40.4	73.5	42.6
Diseases of the Nervous System and Sense Organs	320-389	14.6	13.9	14.3	14.7	12.9	16.6
Diseases of the Circulatory System	390-459	87.8	103.9	76.7	86.9	82.2	96.5
Diseases of the Respiratory System	460-519	70.3	81.0	72.2	58.2	98.1	69.0
Diseases of the Digestive System	520-579	87.5	100.6	96	81.2	91.7	85.9
Diseases of the Genitourinary System	580-629	40.0	37.1	43.4	33.2	56.1	43.8
Complications of Pregnancy, Childbirth, and Puerperium	630-677	19.0	15.5	18.2	20.9	20.1	15.7
Diseases of the Skin and Subcutaneous Tissue	680-709	17.1	17.6	20.3	15.0	21.5	16.1
Diseases of the Musculoskeletal System and Connective Tissue	710-739	40.4	37.7	45.2	45.8	31.2	32.8
Congenital Anomalies	740-759	3.0	3.4	3.7	3.5	1.5	2.4
Certain Conditions Originating in the Perinatal Period	760-779	4.0	6.7	6.8	3.3	3.5	2.5
Symptoms, Signs, and III-Defined Conditions	780-799	25.4	33.2	30.3	22.4	24.8	24.7
Injury and Poisoning	800-999	65.8	76.1	78.9	68.4	52.4	54.0
Supplementary Classifications	V01-V84	126.5	105.3	132.6	124.2	151.6	120.4

Note: Rates are age-adjusted to the 2000 U.S. standard population.

Appendix

Category of First Listed Diagnosis	Diagnosis Codes (ICD- 9-CM Codes)	NM Total	<15 years	15-44 years	45-64 years	65+ years
Infectious and Parasitic Diseases	000-139	8,683	401	1,514	2,777	3,991
Septicemia	38	6106	52	967	2006	3081
Neoplasms	140-239	5,978	118	881	2,420	2,559
Malignant Neoplasms	140 - 208, 230 - 234	4,340	89	389	1,697	2,165
Malignant Neoplasms of Large Intestine and Rectum	153 - 154, 197.5	651	0	31	260	360
Malignant Neoplasms of Trachea, Bronchi and Lung	162, 176.4, 197.0, 197.3	501	1	11	162	327
Benign Neoplasms	210 - 229	1328	15	445	608	260
Benign Neoplasms of Uterus	218 - 219	647	0	301	337	9
Endocrine, Nutritional and Metabolic Diseases, and Immunity Disorders	240-279	6,050	475	1,631	1,902	2,042
Diabetes Mellitus	250	3,063	123	1,138	1,092	710
Volume Depletion	276.5	1,045	264	140	178	463
Diseases of the Blood and Blood-Forming Organs	280-289	1,478	159	261	421	637
Anemias	280-285	920	36	154	255	475
Mental Disorders	290-319	9,611	574	4,857	2,966	1,214
Psychoses	290-299	7,795	397	3,852	2,471	1,075
Schizophrenic Disorders	295	1,140	13	696	372	59
Major Depressive Disorder	296.2, 296.3	1,687	102	718	583	284
Diseases of the Nervous System and Sense Organs	320-389	3,142	400	845	919	978
Diseases of the Circulatory System	390-459	20,116	78	1,389	6,134	12,515
Essential Hypertension	401	388	2	52	146	188
Heart Disease	391 - 392.0, 393 - 398, 402,410-416, 420-429	12,939	31	747	3,936	8,225
Acute Myocardial Infarction	410	2,918	0	159	1,114	1,645
Coronary Atherosclerosis	414	1,929	1	58	733	1,137
Other Ischemic Heart Disease	411 - 413, 414.1 - 414.9	209	1	20	96	92
Cardiac Dysrhythmias	427	2,539	12	130	574	1,823
Congestive Heart Failure	428.0, 428.2 - 428.4	3,211	2	109	730	2,370
Cerebrovascular Disease	430 - 438	3,590	9	193	993	2,395
Diseases of the Respiratory System	460-519	15,583	3,580	1,436	3,698	6,869
Acute Bronchitis and Bronchiolitis	466	1,732	1,466	49	78	139
Pneumonia Chronic Bronchitis	480-486 491	5,348 2,474	759 1	470 42	1,264 845	2,855 1,586
Asthma	493	1,833	818	325	390	300
Diseases of the Digestive System	520-579	18,960	1,033	5,152	6,454	6,321
Appendicitis	540-543	1,651	476	687	339	149
Non-Infectious Enteritis and Colitis	555-558	1,311	126	328	373	484
Intestinal Obstruction	560	1,687	55 1	214	566	852
Diverticula of Intestine Cholelithiasis	562 574	1,379 2,183	12	211 901	480 675	687 595
Acute Pancreatitis	577	1,942	32	799	708	403
Diseases of the Genitourinary System	580-629	8,554	392	2,126	2,354	3,682
Calculus of Kidney and Ureter	592	808	8	276	316	208
Urinary Tract Infection	599	1,967	114	135	334	1,384
Complications of Pregnancy, Childbirth, and Puerperium Diseases of the Skin and Subcutaneous Tissue	630-677 680-709	3,698	11 322	3,681	6 1,216	0 962
Cellulitis and Abscess	680-709 681-682	3,630 3,094	262	1,120 1,008	1,216	799
Diseases of the Musculoskeletal System and	710-739	9,484	116	930	3,773	4,665
Connective Tissue Osteoarthrosis and Allied Disorders	715	4,796	0	87	1,984	2,725
Intervertebral Disc Disorders	722	1,061	1	243	489	328
Congenital Anomalies	740-759	642	385	99	489 97	61
Certain Conditions Originating in the Perinatal Period	760-779	847	847	0	0	0
Symptoms, Signs, and III-Defined Conditions	780-799	5,629	472	916	1,846	2,395
Injury and Poisoning Fractures, All sites	800-999 800-829	7,028 5,339	401 293	1,626 964	1,542 1,121	3,459
Fractures, All sites Fracture of Neck of Femur	800-829 820	1,816	293 14	37	205	2,961 1,560
Poisonings	960-989	1,991	109	1,028	640	214
Certain Complications of Surgical and Medical Care	996-999	4,264	192	898	1,564	1,610
Supplementary Classifications	V01-V84	25,396	318	22,823	770	1,485
Females with Deliveries	V27	23,429	157	23,248	24	0

Appendix Table 2: Number of Discharges by First-listed Diagnosis and Gender, New Mexico, 2012 - Expanded Listing

Category of First Listed Diagnosis	Diagnosis Codes (ICD-9-CM Codes)	NM Total	Males	Females
Infectious and Parasitic Diseases	,			
Operation and	000-139	8,683	4,242	4,441
Septicemia	38	6,106	3,041	3,065
Neoplasms Neoplasms	140-239	5,978	2,453	3,525
Malignant Neoplasms Malignant Neoplasms of Large Intestine and Rectum	140 - 208, 230 - 234 153 - 154, 197.5	4,340 651	2,080	2,260
Malignant Neoplasms of Carge Intestine and Rectum Malignant Neoplasms of Trachea, Bronchi and Lung	162, 176.4, 197.0, 197.3	501	347 247	304 254
Benign Neoplasms	210 - 229	1,328	239	1,089
Benign Neoplasms of Uterus	218 - 219	647	0	647
Endocrine, Nutritional and Metabolic Diseases, and Immunity Disorders		6,050		
Diabetes Mellitus	240-279 250	3,063	2,953	3,097
Volume Depletion	276.5	1,045	1,664 470	1,399 575
Diseases of the Blood and Blood-Forming Organs	276.5	1,478	630	848
Anemias	280-285	920	384	536
Mental Disorders	290-319	9,611	4,973	4,638
Psychoses	290-299	7,795	4,041	3,754
Schizophrenic Disorders	200 200	1,100	1,011	0,7.0.
23.112.001.1101.110 2.1301.1301.13	295	1,140	698	442
Major Depressive Disorder	296.2, 296.3	1,687	650	1,037
Diseases of the Nervous System and Sense Organs	320-389	3,142	1,428	1,714
Diseases of the Circulatory System	390-459	20,116	10,862	9,254
Essential Hypertension	401	388	147	241
Heart Disease	391 - 392.0, 393 - 398, 402,410-416, 420-			
	429	12,939	7,288	5,651
Acute Myocardial Infarction	410	2,918	1,896	1,022
Coronary Atherosclerosis	414	1,929	1,249	680
Other Ischemic Heart Disease	411 - 413, 414.1 - 414.9	209	106	103
Cardiac Dysrhythmias	427	2,539	1,307	1,232
Congestive Heart Failure	428.0, 428.2 - 428.4	3,211	1,689	1,522
Cerebrovascular Disease	430 - 438	3,590	1,713	1,877
Diseases of the Respiratory System	460-519	15,583	7,715	7,868
Acute Bronchitis and Bronchiolitis	466	1,732	916	816
Pneumonia	480-486	5,348	2,625	2,723
Chronic Bronchitis	491	2,474	1,195	1,279
Asthma	493	1,833	819	1,014
Diseases of the Digestive System	520-579	18,960	9,045	9,915
Appendicitis	540-543	1,651	932	719
Non-Infectious Enteritis and Colitis	555-558	1,311	517	794
Intestinal Obstruction	560	1,687	743	944
Diverticula of Intestine	562	1,379	605	774
Cholelithiasis	574	2,183	757	1,426
Acute Pancreatitis	577	1,942	1,015	927
Diseases of the Genitourinary System	580-629	8,554	2,835	5,719
Calculus of Kidney and Ureter	592	808	358	450
Urinary Tract Infection	599	1,967	598	1,369
Complications of Pregnancy, Childbirth, and Puerperium	630-677	3,698	0	3698
Diseases of the Skin and Subcutaneous Tissue	680-709	3,630	1,947	1,683
Cellulitis and Abscess	681-682	3,094	1,688	1,406
Diseases of the Musculoskeletal System and Connective Tissue	710-739	9,484	4,185	5,299
Osteoarthrosis and Allied Disorders	715	4,796	1,927	2,869
Intervertebral Disc Disorders Congenital Anomalies	722 740-759	1,061	522	539
Congenital Anomalies Certain Conditions Originating in the Perinatal Period		642	318	324
5 5	760-779	847	477	370
Symptoms, Signs, and III-Defined Conditions	780-799	5,629	2,465	3,164
Injury and Poisoning	800-999	14,201	6,936	7,265
Fractures, All sites		5,339		
Fractures, All sites Fracture of Neck of Femur	800-829		2,275	3,064
FIACULE OF NECK OF FEMALE	820 960-989	1,816 1,991	577 894	1,239 1,097
		1,991	094	1,097
Poisonings	300-309	· ·		
			2 091	2 172
Poisonings Certain Complications of Surgical and Medical Care	996-999	4,264	2,091	2,173
Poisonings	996-999	4,264		
Poisonings Certain Complications of Surgical and Medical Care			2,091 1,338	2,173 24,054 23,429

Category of First Listed Diagnosis	Appendix Table 3: Nu	mber of Discharges by First-lis	ted Diagnos	is and Region	New Mexico	, 2012 -	Expanded Lis	sting
Infectious and Parasitic Diseases 0,00,139 8,883 302 1,22 3,865 1,302 1,409		Diagnosis Codes (ICD-9-CM						SW
Septemma		,						_
Neoplasms	Septicemia		6106					
Malignami Nepolasma 140 - 200 230 - 224 4,340 370 689 2,094 4,331 784 Malignami Nepolasma of Large Installation 183 - 154, 197.5 651 51 109 309 75 107 75 75 75 75 75 75 75	•							
Malignant Neophasma of Large Intelline and 153 - 154 197.5 661 51 109 309 75 107	· · · · · · · · · · · · · · · · · · ·		· ·					,
Malignan Neoplasma of Traches, Bronchil 162, 176.4, 197.0, 197.3 501 31 84 219 72 95		,				,		
Benign Neoplasms		153 - 154, 197.5	651	51	109	309	75	107
Bernign Neoplasma 210 - 229 1328 136 212 578 177 225 258 250 2	Malignant Neoplasms of Trachea, Bronchi	100 170 1 107 0 107 0	504	0.4	0.4	040	70	0.5
Benigh Neoplasma of Uterus	and Lung			-				
Endocrino, Nutritional and Melabolic Diseases, and Immunity Disorders 240.279								
and Immunity Disorders		210 - 213		77	117	200	113	117
Disbess Helitus		240 270	,,,,,	7/1	052	2 177	1.062	1 217
Volume Depletion			3.063	1				
Diseases of the Blood and Blood-Forming Organs 280-289 1,478 173 210 546 230 319 Anomias 280-285 920 105 134 301 153 227 Mental Disorders 290-319 9,611 1,200 1,191 3,447 2,029 1,544 Psychoses 290-299 7,795 839 845 2,983 1,833 1,295 Schriophrenic Disorders 295 1,140 96 126 461 252 205 Major Depressive Disorder 296.2,296.3 1,687 236 172 616 2,39 425 Diseases of the Nervous System and Sense Organs 320-389 3,142 311 447 1,553 379 652 Diseases of the Circulatory System 390-489 2,0116 2,190 2,888 8,234 2,565 4,269 Essential Hypertension 401 386 27 71 143 78 69 Heart Disease 381-382,0,983-386,402,410 419 429 429 429 429 Acute Myocardial Infarction 410 2,918 354 397 1,371 264 532 Corronary Atheroselectors 414 1,929 234 223 225 160 694 Other Ischemic Heart Disease 411-413,314.1-414.9 209 30 26 76 31 46 Cardiac Dystrythmias 427 2,539 268 333 1,007 408 521 Congestive Hotal Failure 4280,428.2-428.4 3,211 355 454 1,197 587 618 Cerebrovascular Disease 430-438 3,590 333 555 1,596 4,299 77 1,140 Acute Brochemic System 480-519 15,583 1,861 2,389 5,394 3,048 2,921 Acute Brochemic 490-429 15,583 1,861 2,389 5,394 3,048 2,921 Acute Brochemic 490-429 15,583 1,861 2,389 5,394 3,048 2,921 Acute Brochemic 490-429 15,583 1,861 2,389 5,394 3,048 2,921 Acute Brochemic 490-429 15,583 1,861 2,389 3,941 3								
Organs		270.5	1,045	101	147	230	225	330
Animals		280-289	1.478	173	210	546	230	319
Mental Disorders 290-319 9,611 1,200 1,191 3,647 2,029 1,544								
Psychoses	Mental Disorders		9.611					
Schizophrenic Disorders 295								
Misjor Depressive Disorder 296.2, 296.3 1,687 236 172 615 239 425								
Diseases of the Nervous System and Sense 320-389 3,142 311 447 1,553 379 652		296.2. 296.3		236	172	615	239	425
Diseases of the Circulatory System 390-459 20,1116 2,190 2,858 8,234 2,565 4,269 Essential Hypertension 401 388 27 71 143 78 69 8 1460 1,792 1,2939 1,466 1,792 5,261 2,767 2,279 2,279 2,279 2,274 2,275 2,279 2,279 2,274 2,275 2,279 2,274 2,275	Diseases of the Nervous System and Sense	,						
Essential Hypertension	Organs	320-389	3,142	311	447	1,353	379	652
Heart Disease		390-459	20,116	2,190	2,858	8,234	2,565	4,269
Acute Myocardial Infarction 410 2,918 34. 4397 1,371 284 532 Coronary Atherosclerosis 414 1 1,929 234 232 628 160 884 Other Ischemic Heart Disease 411.413,414.1-414.9 209 30 26 76 31 466 Cardiac Pysrhythmias 427 2,539 288 335 1,007 408 521 Coronary Atherosclerosis 414.413,414.1-414.9 209 30 26 76 31 466 Cardiac Pysrhythmias 427 2,539 288 335 1,007 408 521 Coronagestive Heart Failure 428.0,428.2-428.4 3,211 355 454 1,197 587 618 Corectivovascular Disease 430.438 3,590 333 585 1,526 429 717 Diseases of the Respiratory System 460-519 15,583 1,851 2,366 5,394 3,048 2,921 Acute Bronchitis and Bronchiolitis 466 1,732 327 188 681 342 194 Pheumonia 480-486 5,348 604 943 1,595 1,092 1,118 Chronic Bronchitis 491 2,2474 192 403 638 607 638 Asthma 433 1,833 1,77 248 707 447 254 Diseases of the Digestive System 520-579 18,860 2,202 3,140 7,555 2,664 3,399 Appendicitis 540-543 1,651 200 2,544 613 270 306 Non-Infectious Enteritis and Colitis 555-558 1,311 113 157 508 225 278 Intestinal Obstruction 560 1,687 182 295 628 252 332 Diventicula of Intestinal Obstruction 560 1,687 1,942 26 353 586 315 279 Diseases of the Genotumiany System 562 1,379 118 200 562 182 267 Cholletitisis 574 2,183 288 316 882 290 407 Acute Parcentalisis 574 2,183 288 316 882 290 407 Acute Parcentalitis 577 1,942 268 353 586 315 279 Diseases of the Genotumiany System 580-629 8,554 785 1,390 3,066 1,598 1,727 Calculus of Kidney and Ureter 592 808 50 125 344 126 163 Uninary Tract Infection 599 1,967 213 278 689 362 426 Complications of Pregnancy, Childbirth, and Puerperium 630-677 3,698 349 432 1,819 556 542 Complications of Pregnancy, Childbirth, and Puerperium 630-677 3,698 349 432 1,819 556 542 Complications of Pregnancy, Childbirth, and Puerperium 630-679 847 184 164 290 115 94 Symptoms, Signs, and Ili-Cellina Conditions 740-759 542 877 148 164 290 115 94 Symptoms, Signs, and Ili-Cellina Conditions 740-759 542 539 545 981 2,336 636 81 91 547 747 998 191 191 187 376 845 253 330 191 15 547 530 191 191 187 376 845 253 330 191 191 187 376 845 253 330 191 19	Essential Hypertension		388	27	71	143	78	69
Acute Myocardial Infarction	Heart Disease							
Coronary Atherosolerosis		-						
Chref Ischemic Heart Disease	•							
Cardiac Dysrhythmias								
Congestive Heart Failure								
Cerebrovascular Disease						-		
Diseases of the Respiratory System								
Acute Bronchitis and Bronchiolitis 4666 1,732 327 188 681 342 194 Pneumonia 480-486 5,548 604 943 1,595 1,092 1,118 Chronic Bronchitis 491 2,474 192 403 636 607 636 Asthma 493 1,833 177 248 707 447 254 Diseases of the Digestive System 520-579 18,960 2,202 3,140 7,555 2,664 3,339 Appendicitis 540-543 1,651 208 254 613 270 306 Non-Infectious Ententis and Colitis 555-558 1,311 113 157 508 255 278 Intestinal Obstruction 560 1,687 182 295 626 252 332 Diverticula of Intestine 562 1,379 118 230 582 182 267 Cholelithiasis 574 2,183 288 316 882 290 407 Acute Pancreatitis 577 1,942 226 353 566 315 279 Diseases of the Genitourinary System 580-629 8,554 785 1,390 3,056 1,596 1,727 Calculus of Kindray and Ureter 592 808 50 125 344 126 163 Urinary Tract Infection 599 1,967 213 278 689 362 425 Complications of Perganacy, Childbirth, and Puerperium 630-677 3,698 349 432 1,819 556 542 Diseases of the Musculoskeletal System and Cellulist and Abscess 681-682 3,094 303 553 1,161 547 530 Diseases of the Musculoskeletal System and Cellulist and Abscess 681-682 3,094 834 1,726 4,487 976 1,461 Osteoarthrosis and Allied Disorders 715 4,796 369 749 2,450 517 711 Intervertebral Disc Disorders 722 1,061 85 221 466 85 204 Congenital Anomalies 740-759 847 184 290 115 94 Symptoms, Signs, and Ill-Defined Conditions 780-799 3,539 742 1,041 2,101 747 998 Injury and Poisoning 800-999 1,4201 1,658 2,506 6,309 1,554 2,774 Fractures, Allistes 800-899 1,967 9 3,630 300 776 275 340 Fracture of Neck of Fenur 820 1,816 123 300 776 275 340 Certain Complications of Senural 1820 1,536 330 340 340 340 3776 2,555 340 Certain Complications of Senural 1820 1,536 330 340 340 340 340 340 340 340 340 340								
Pneumonia			<u> </u>					
Chronic Bronchitis								
Asthma							·	
Diseases of the Digestive System		-						
Appendicitis								
Non-Infectious Enteritis and Colitis 555-558 1,311 113 157 508 255 278								
Intestinal Obstruction 560 1,687 182 295 626 252 332								
Diverticula of Intestine 562								
Cholelithiasis 574	Diverticula of Intestine		,					
Acute Pancreatitis								
Calculus of Kidney and Ureter 592 808 50 125 344 126 163 Urinary Tract Infection 599 1,967 213 278 689 362 425 Complications of Pregnancy, Childbirth, and Puerperium 630-677 3,698 349 432 1,819 556 542 Diseases of the Skin and Subcutaneous Tissue 680-709 3,630 385 629 1,366 614 636 Cellulitis and Abscess 681-682 3,094 303 553 1,161 547 530 Diseases of the Musculoskeletal System and Connective Tissue 710-739 9,484 834 1,726 4,487 976 1,461 Osteoarthrosis and Allied Disorders 715 4,796 369 749 2,450 517 711 Intervertebral Disc Disorders 722 1,061 85 221 466 85 204 Certain Conditions Originating in the Perinatal Period 760-779 847 184 164 290 115 94	Acute Pancreatitis	577		226	353	586	315	279
Urinary Tract Infection 599		580-629	8,554	785	1,390	3,056	1,596	
Complications of Pregnancy, Childbirth, and Puerperium								
Puerperium 630-677 3,698 349 432 1,819 556 542		599	1,967	213	278	689	362	425
Diseases of the Skin and Subcutaneous Tissue 680-709 3,630 385 629 1,366 614 636 Cellulitis and Abscess 681-682 3,094 303 553 1,161 547 530 Diseases of the Musculoskeletal System and Connective Tissue 710-739 9,484 834 1,726 4,487 976 1,461 Osteoarthrosis and Allied Disorders 715 4,796 369 749 2,450 517 711 Intervertebral Disc Disorders 722 1,061 85 221 466 85 204 Congenital Anomalies 740-759 642 87 104 314 46 91 Certain Conditions Originating in the Perinatal Period 760-779 847 184 164 290 115 94 Symptoms, Signs, and Ill-Defined Conditions 780-799 5,629 742 1,041 2,101 747 998 Injury and Poisoning 800-999 14,201 1,658 2,506 6,309 1,554 2,174 Fractures, All sites 800-829 5,339 545 981 2,358 636 819 Fracture of Neck of Femur 820 1,816 123 302 776 275 340 Poisonings 960-989 1,991 187 376 845 253 330 Certain Complications of Surgical and Medical Care 996-999 504 638 1,996 394 732 Supplementary Classifications V01-V84 25,396 2,415 3,352 11,021 4,306 4,302	1 3	620 677	2 600	240	400	4 040	550	F 40
Cellulitis and Abscess 681-682 3,094 303 553 1,161 547 530 Diseases of the Musculoskeletal System and Connective Tissue 710-739 9,484 834 1,726 4,487 976 1,461 Osteoarthrosis and Allied Disorders 715 4,796 369 749 2,450 517 711 Intervertebral Disc Disorders 722 1,061 85 221 466 85' 204 Congenital Anomalies 740-759 642 87 104 314 46 91 Certain Conditions Originating in the Perinatal Period 760-779 847 184 164 290 115 94 Symptoms, Signs, and Ill-Defined Conditions 780-799 5,629 742 1,041 2,101 747 998 Injury and Poisoning 800-999 14,201 1,658 2,506 6,309 1,554 2,174 Fractures, All sites 800-829 5,339 545 981 2,358 636 819	Diseases of the Skin and Subcutaneous Tissue							
Diseases of the Musculoskeletal System and Connective Tissue								
Connective Tissue 710-739 9,484 834 1,726 4,487 976 1,461 Osteoarthrosis and Allied Disorders 715 4,796 369 749 2,450 517 711 Intervertebral Disc Disorders 722 1,061 85 221 466 85 204 Congenital Anomalies 740-759 642 87 104 314 46 91 Certain Conditions Originating in the Perinatal Period 760-779 847 184 164 290 115 94 Symptoms, Signs, and Ill-Defined Conditions 780-799 5,629 742 1,041 2,101 747 998 Injury and Poisoning 800-999 14,201 1,658 2,506 6,309 1,554 2,174 Fractures, All sites 800-829 5,339 545 981 2,358 636 819 Fracture of Neck of Femur 820 1,816 123 302 776 275 340 Poisonings 960-989		001-002	3,094	303	333	1,101	347	330
Osteoarthrosis and Allied Disorders 715 4,796 369 749 2,450 517 711 Intervertebral Disc Disorders 722 1,061 85 221 466 85' 204 Congenital Anomalies 740-759 642 87 104 314 46 91 Certain Conditions Originating in the Perinatal Period 760-779 847 184 164 290 115 94 Symptoms, Signs, and Ill-Defined Conditions 780-799 5,629 742 1,041 2,101 747 998 Injury and Poisoning 800-999 14,201 1,658 2,506 6,309 1,554 2,174 Fractures, All sites 800-829 5,339 545 981 2,358 636 819 Fracture of Neck of Femur 820 1,816 123 302 776 275 340 Poisonings 960-989 1,991 187 376 845 253 330 Certain Complications of Surgical and Medical Care		710-739	9.484	834	1.726	4.487	976	1.461
Intervertebral Disc Disorders 722 1,061 85 221 466 85 204								
Congenital Anomalies 740-759 642 87 104 314 46 91 Certain Conditions Originating in the Perinatal Period 760-779 847 184 164 290 115 94 Symptoms, Signs, and III-Defined Conditions 780-799 5,629 742 1,041 2,101 747 998 Injury and Poisoning 800-999 14,201 1,658 2,506 6,309 1,554 2,174 Fractures, All sites 800-829 5,339 545 981 2,358 636 819 Fracture of Neck of Femur 820 1,816 123 302 776 275 340 Poisonings 960-989 1,991 187 376 845 253 330 Certain Complications of Surgical and Medical Care 996-999 504 638 1,996 394 732 Supplementary Classifications V01-V84 25,396 2,415 3,352 11,021 4,306 4,302			1.061					
Certain Conditions Originating in the Perinatal Period 760-779 847 184 164 290 115 94 Symptoms, Signs, and Ill-Defined Conditions 780-799 5,629 742 1,041 2,101 747 998 Injury and Poisoning 800-999 14,201 1,658 2,506 6,309 1,554 2,174 Fractures, All sites 800-829 5,339 545 981 2,358 636 819 Fracture of Neck of Femur 820 1,816 123 302 776 275 340 Poisonings 960-989 1,991 187 376 845 253 330 Certain Complications of Surgical and Medical Care 996-999 4,264 504 638 1,996 394 732 Supplementary Classifications V01-V84 25,396 2,415 3,352 11,021 4,306 4,302			· · · · · · · · · · · · · · · · · · ·					
Period 760-779 847 184 164 290 115 94 Symptoms, Signs, and Ill-Defined Conditions 780-799 5,629 742 1,041 2,101 747 998 Injury and Poisoning 800-999 14,201 1,658 2,506 6,309 1,554 2,174 Fractures, All sites 800-829 5,339 545 981 2,358 636 819 Fracture of Neck of Femur 820 1,816 123 302 776 275 340 Poisonings 960-989 1,991 187 376 845 253 330 Certain Complications of Surgical and Medical Care 996-999 504 638 1,996 394 732 Supplementary Classifications V01-V84 25,396 2,415 3,352 11,021 4,306 4,302		7.10.100	<u> </u>	, J	10-1	517	70	- 51
Symptoms, Signs, and Ill-Defined Conditions 780-799 5,629 742 1,041 2,101 747 998 Injury and Poisoning 800-999 14,201 1,658 2,506 6,309 1,554 2,174 Fractures, All sites 800-829 5,339 545 981 2,358 636 819 Fracture of Neck of Femur 820 1,816 123 302 776 275 340 Poisonings 960-989 1,991 187 376 845 253 330 Certain Complications of Surgical and Medical Care 4,264 4,264 638 1,996 394 732 Supplementary Classifications V01-V84 25,396 2,415 3,352 11,021 4,306 4,302		760-779	847	184	164	290	115	94
Injury and Poisoning 800-999 14,201 1,658 2,506 6,309 1,554 2,174	Symptoms, Signs, and III-Defined Conditions		5,629					998
Fractures, All sites 800-829 5,339 545 981 2,358 636 819 Fracture of Neck of Femur 820 1,816 123 302 776 275 340 Poisonings 960-989 1,991 187 376 845 253 330 Certain Complications of Surgical and Medical Care 4,264 504 638 1,996 394 732 Supplementary Classifications V01-V84 25,396 2,415 3,352 11,021 4,306 4,302	Injury and Poisoning		14,201					
Fracture of Neck of Femur 820 1,816 123 302 776 275 340 Poisonings 960-989 1,991 187 376 845 253 330 Certain Complications of Surgical and Medical Care 4,264 4,264 504 638 1,996 394 732 Supplementary Classifications V01-V84 25,396 2,415 3,352 11,021 4,306 4,302		800-829						819
Certain Complications of Surgical and Medical Care 4,264 504 638 1,996 394 732 Supplementary Classifications V01-V84 25,396 2,415 3,352 11,021 4,306 4,302				123		776		
Care 996-999 504 638 1,996 394 732 Supplementary Classifications V01-V84 25,396 2,415 3,352 11,021 4,306 4,302		960-989		187	376	845	253	330
Supplementary Classifications V01-V84 25,396 2,415 3,352 11,021 4,306 4,302			4,264			,		
			25.200					

Appendix Table 4: Rate of Discharges by First-listed Diagnosis, New Mexico (2012) and U.S (2010) - Expanded Listing

Infectious and Parasitic Diseases 000-139 39.2 26.1	Category of First Listed Diagnosis	Diagnosis Codes (ICD-9- CM Codes)	Rate per 10,000 Population		
Infectious and Parasitic Diseases 000-139 39.2 26.3			NM Rate	US Rate	
Neoplasms	Infectious and Parasitic Diseases	000-139			
Malignant Neoplasms 140 - 208 , 230 - 234 18.5 40.8	Septicemia		29.2	26.3	
Malignant Neoplasms of Large Intestine and Rectum 153-154, 197.5 2.8 4.4		140-239	26.4	51.9	
Malignant Neoplasms of Trachea, Bronchi and Lung	<u> </u>	140 - 208, 230 - 234	18.5	40.8	
Benign Neoplasms	3 .	153 - 154, 197.5	2.8	4.4	
Benign Neoplasms of Uterus	Malignant Neoplasms of Trachea, Bronchi and Lung	162, 176.4, 197.0, 197.3	2.1	5.8	
Endocrine, Nutritional and Metabolic Diseases, and Immunity Disorders 240-279 28.0 57.9		210 - 229	6.5	10.9	
Disorders 240-279 28.0 57.9		218 - 219	6.9	6.1	
Diabetes Mellitus	· · · · · · · · · · · · · · · · · · ·	240-279	28.0	57.9	
Diseases of the Blood and Blood-Forming Organs 280-289 6.7 17.2					
Diseases of the Blood and Blood-Forming Organs 280-298	Volume Depletion				
Anemias 280-285 4.2 12.7					
Mental Disorders 290-319 46.9 68.2					
Psychoses					
Schizophrenic Disorders 295 5.6 8.6					
Diseases of the Nervous System and Sense Organs 320-339	-)		1		
Diseases of the Nervous System and Sense Organs 320-389 14.6 32.8	•				
Diseases of the Circulatory System		,			
Essential Hypertension					
Heart Disease					
Acute Myocardial Infarction	71		1.7	9.1	
Coronary Atherosclerosis			56.1	121.0	
Other Ischemic Heart Disease 411 - 413, 414.1 - 414.9 0.9 3.3 Cardiac Dysrhythmias 427 11.2 24.9 Congestive Heart Failure 428.0, 428.2 - 428.4 14.1 32.8 Cerebrovascular Disease 430.438 12.8 33.0 Diseases of the Respiratory System 460-519 70.3 111.9 Acute Bronchitis and Bronchiolitis 466 8.2 5.6 Pneumonia 480-486 24.2 36.6 Chronic Bronchitis 491 10.4 19.9 Asthma 493 8.7 14.3 Asthma 493 8.7 14.3 Diseases of the Digestive System 520-579 87.5 112.8 Appendicitis 540-543 8.0 8.9 Non-Infectious Enteritis and Colitis 555-558 6.1 10.4 Intestinal Obstruction 560 7.5 12.5 Diverticula of Intestine 562 6.2 9.7 Cholelithiasis 574 10.2 10.9 <	Acute Myocardial Infarction	410	12.5	19.3	
Other Ischemic Heart Disease 411 - 413, 414.1 - 414.9 0.9 3.3 Cardiac Dysrhythmias 427 11.2 24.9 Congestive Heart Failure 428.0, 428.2 - 428.4 14.1 32.8 Cerebrovascular Disease 430 - 438 12.8 33.0 Diseases of the Respiratory System 460-519 70.3 111.9 Acute Bronchitis and Bronchiolitis 466 8.2 5.6 Pneumonia 480-486 24.2 36.6 Chronic Bronchitis 491 10.4 19.9 Asthma 493 8.7 14.3 Asthma 493 8.7 14.3 Diseases of the Digestive System 520-579 87.5 112.8 Appendicitis 540-543 8.0 8.9 Non-Infectious Enteritis and Colitis 555-558 6.1 10.4 Intestinal Obstruction 560 7.5 12.5 Diverticula of Intestine 562 6.2 9.7 Cholelithiasis 574 10.2 10.9	Coronary Atherosclerosis	414	8.0	21.1	
Congestive Heart Failure 428.0, 428.2 - 428.4 14.1 32.8 Cerebrovascular Disease 430 - 438 12.8 33.0 Diseases of the Respiratory System 460-519 70.3 111.9 Acute Bronchitis and Bronchiolitis 466 8.2 5.6 Pneumonia 480-486 24.2 36.6 Chronic Bronchitis 491 10.4 19.9 Asthma 493 8.7 14.3 Asthma 493 8.7 14.3 Diseases of the Digestive System 520-579 87.5 112.8 Appendicitis 540-543 8.0 8.9 Non-Infectious Enteritis and Colitis 555-558 6.1 10.4 Intestinal Obstruction 560 7.5 12.5 Diverticula of Intestine 562 6.2 9.7 Cholelithiasis 574 10.2 10.9 Acute Pancreatitis 577 9.3 9.0 Diseases of the Genitourinary System 580-629 40.0 70.2 Calcul	Other Ischemic Heart Disease	411 - 413, 414.1 - 414.9	0.9	3.3	
Congestive Heart Failure 428.0, 428.2 - 428.4 14.1 32.8 Cerebrovascular Disease 430 - 438 12.8 33.0 Diseases of the Respiratory System 460-519 70.3 111.9 Acute Bronchitis and Bronchiolitis 466 8.2 5.6 Pneumonia 480-486 24.2 36.6 Chronic Bronchitis 491 10.4 19.9 Asthma 493 8.7 14.3 Asthma 493 8.7 14.3 Diseases of the Digestive System 520-579 87.5 112.8 Appendicitis 540-543 8.0 8.9 Non-Infectious Enteritis and Colitis 555-558 6.1 10.4 Intestinal Obstruction 560 7.5 12.5 Diverticula of Intestine 562 6.2 9.7 Cholelithiasis 574 10.2 10.9 Acute Pancreatitis 577 9.3 9.0 Diseases of the Genitourinary System 580-629 40.0 70.2 Calcul	Cardiac Dysrhythmias	427	11.2	24.9	
Cerebrovascular Disease 430 - 438 12.8 33.0 Diseases of the Respiratory System 460-519 70.3 111.9 Acute Bronchitis and Bronchiolitis 466 8.2 5.6 Pneumonia 480-486 24.2 36.6 Chronic Bronchitis 491 10.4 19.9 Asthma 493 8.7 14.3 Diseases of the Digestive System 520-579 87.5 112.8 Appendicitis 540-543 8.0 8.9 Non-Infectious Enteritis and Colitis 555-558 6.1 10.4 Intestinal Obstruction 560 7.5 12.5 Diverticula of Intestine 562 6.2 9.7 Cholelithiasis 574 10.2 10.9 Acute Pancreatitis 577 9.3 9.0 Diseases of the Genitourinary System 580-629 40.0 70.2 Calculus of Kidney and Ureter 592 3.7 5.1 Urinary Tract Infection 599 8.9 18.1 Com		428.0, 428.2 - 428.4	14.1	32.8	
Diseases of the Respiratory System	Cerebrovascular Disease				
Pneumonia 480-486 24.2 36.6 Chronic Bronchitis 491 10.4 19.9 Asthma 493 8.7 14.3 Diseases of the Digestive System 520-579 87.5 112.8 Appendicitis 540-543 8.0 8.9 Non-Infectious Enteritis and Colitis 555-558 6.1 10.4 Intestinal Obstruction 560 7.5 12.5 Diverticula of Intestine 562 6.2 9.7 Cholelithiasis 574 10.2 10.9 Acute Pancreatitis 577 9.3 9.0 Diseases of the Genitourinary System 580-629 40.0 70.2 Calculus of Kidney and Ureter 592 3.7 5.1 Urinary Tract Infection 599 8.9 18.1 Complications of Pregnancy, Childbirth, and Puerperium 630-677 16.6 15.9 Diseases of the Skin and Subcutaneous Tissue 680-709 17.1 24.2 Cellulitis and Abscess 681-682 14.6 19.6			70.3		
Chronic Bronchitis 491 10.4 19.9 Asthma 493 8.7 14.3 Diseases of the Digestive System 520-579 87.5 112.8 Appendicitis 540-543 8.0 8.9 Non-Infectious Enteritis and Colitis 555-558 6.1 10.4 Intestinal Obstruction 560 7.5 12.5 Diverticula of Intestine 562 6.2 9.7 Cholelithiasis 574 10.2 10.9 Acute Pancreatitis 577 9.3 9.0 Diseases of the Genitourinary System 580-629 40.0 70.2 Calculus of Kidney and Ureter 592 3.7 5.1 Urinary Tract Infection 599 8.9 18.1 Complications of Pregnancy, Childbirth, and Puerperium 630-677 16.6 15.9 Diseases of the Skin and Subcutaneous Tissue 680-709 17.1 24.2 Cellulitis and Abscess 681-682 14.6 19.6 Diseases of the Musculoskeletal System and Connective Tissue 710-739<	Acute Bronchitis and Bronchiolitis	466	8.2	5.6	
Asthma 493 8.7 14.3 Diseases of the Digestive System 520-579 87.5 112.8 Appendicitis 540-543 8.0 8.9 Non-Infectious Enteritis and Colitis 555-558 6.1 10.4 Intestinal Obstruction 560 7.5 12.5 Diverticula of Intestine 562 6.2 9.7 Cholelithiasis 574 10.2 10.9 Acute Pancreatitis 577 9.3 9.0 Diseases of the Genitourinary System 580-629 40.0 70.2 Calculus of Kidney and Ureter 592 3.7 5.1 Urinary Tract Infection 599 8.9 18.1 Complications of Pregnancy, Childbirth, and Puerperium 630-677 16.6 15.9 Diseases of the Skin and Subcutaneous Tissue 681-682 14.6 19.6 Diseases of the Musculoskeletal System and Connective Tissue 710-739 40.4 74.7 Osteoarthrosis and Allied Disorders 715 19.5 34.3 Intervertebral Disc Disorders </td <td>Pneumonia</td> <td>480-486</td> <td>24.2</td> <td>36.6</td>	Pneumonia	480-486	24.2	36.6	
Diseases of the Digestive System		491	10.4	19.9	
Appendicitis		493	8.7	14.3	
Non-Infectious Enteritis and Colitis 555-558 6.1 10.4 Intestinal Obstruction 560 7.5 12.5 Diverticula of Intestine 562 6.2 9.7 Cholelithiasis 574 10.2 10.9 Acute Pancreatitis 577 9.3 9.0 Diseases of the Genitourinary System 580-629 40.0 70.2 Calculus of Kidney and Ureter 592 3.7 5.1 Urinary Tract Infection 599 8.9 18.1 Complications of Pregnancy, Childbirth, and Puerperium 630-677 16.6 15.9 Diseases of the Skin and Subcutaneous Tissue 680-709 17.1 24.2 Cellulitis and Abscess 681-682 14.6 19.6 Diseases of the Musculoskeletal System and Connective Tissue 710-739 40.4 74.7 Osteoarthrosis and Allied Disorders 715 19.5 34.3 Intervertebral Disc Disorders 722 4.8 10.3 Congenital Anomalies 740-759 3.0 5.7 Certain Conditions Originating in the Perinatal Period 760-779 4.0 *		520-579	87.5	112.8	
Intestinal Obstruction 560 7.5 12.5 Diverticula of Intestine 562 6.2 9.7 Cholelithiasis 574 10.2 10.9 Acute Pancreatitis 577 9.3 9.0 Diseases of the Genitourinary System 580-629 40.0 70.2 Calculus of Kidney and Ureter 592 3.7 5.1 Urinary Tract Infection 599 8.9 18.1 Complications of Pregnancy, Childbirth, and Puerperium 630-677 16.6 15.9 Diseases of the Skin and Subcutaneous Tissue 680-709 17.1 24.2 Cellulitis and Abscess 681-682 14.6 19.6 Diseases of the Musculoskeletal System and Connective Tissue 710-739 40.4 74.7 Osteoarthrosis and Allied Disorders 715 19.5 34.3 Intervertebral Disc Disorders 722 4.8 10.3 Congenital Anomalies 740-759 3.0 5.7 Certain Conditions Originating in the Perinatal Period 760-779 4.0 * Symptoms, Signs, and III-Defined Conditions 780-799 25.4 6.0 Injury and Poisoning 800-999 65.8 96.9 Fractures, All sites 800-829 24.6 36.2 Fracture of Neck of Femur 820 8.2 9.9 Poisonings 960-989 9.7 8.4 Certain Complications of Surgical and Medical Care 996-999 19.1 33.0 Supplementary Classifications V01-V84 126.5 154.9		540-543	8.0	8.9	
Diverticula of Intestine 562 6.2 9.7 Cholelithiasis 574 10.2 10.9 Acute Pancreatitis 577 9.3 9.0 Diseases of the Genitourinary System 580-629 40.0 70.2 Calculus of Kidney and Ureter 592 3.7 5.1 Urinary Tract Infection 599 8.9 18.1 Complications of Pregnancy, Childbirth, and Puerperium 630-677 16.6 15.9 Diseases of the Skin and Subcutaneous Tissue 680-709 17.1 24.2 Cellulitis and Abscess 681-682 14.6 19.6 Diseases of the Musculoskeletal System and Connective Tissue 710-739 40.4 74.7 Osteoarthrosis and Allied Disorders 715 19.5 34.3 Intervertebral Disc Disorders 722 4.8 10.3 Congenital Anomalies 740-759 3.0 5.7 Certain Conditions Originating in the Perinatal Period 760-779 4.0 * Symptoms, Signs, and Ill-Defined Conditions 780-799 25.4 6.0		555-558	6.1	10.4	
Cholelithiasis 574 10.2 10.9 Acute Pancreatitis 577 9.3 9.0 Diseases of the Genitourinary System 580-629 40.0 70.2 Calculus of Kidney and Ureter 592 3.7 5.1 Urinary Tract Infection 599 8.9 18.1 Complications of Pregnancy, Childbirth, and Puerperium 630-677 16.6 15.9 Diseases of the Skin and Subcutaneous Tissue 680-709 17.1 24.2 Cellulitis and Abscess 681-682 14.6 19.6 Diseases of the Musculoskeletal System and Connective Tissue 710-739 40.4 74.7 Osteoarthrosis and Allied Disorders 715 19.5 34.3 Intervertebral Disc Disorders 722 4.8 10.3 Congenital Anomalies 740-759 3.0 5.7 Certain Conditions Originating in the Perinatal Period 760-779 4.0 * Symptoms, Signs, and Ill-Defined Conditions 780-799 25.4 6.0 Injury and Poisoning 800-899 65.8 96.9					
Acute Pancreatitis 577 9.3 9.0 Diseases of the Genitourinary System 580-629 40.0 70.2 Calculus of Kidney and Ureter 592 3.7 5.1 Urinary Tract Infection 599 8.9 18.1 Complications of Pregnancy, Childbirth, and Puerperium 630-677 16.6 15.9 Diseases of the Skin and Subcutaneous Tissue 680-709 17.1 24.2 Cellulitis and Abscess 681-682 14.6 19.6 Diseases of the Musculoskeletal System and Connective Tissue 710-739 40.4 74.7 Osteoarthrosis and Allied Disorders 715 19.5 34.3 Intervertebral Disc Disorders 722 4.8 10.3 Congenital Anomalies 740-759 3.0 5.7 Certain Conditions Originating in the Perinatal Period 760-779 4.0 * Symptoms, Signs, and Ill-Defined Conditions 780-799 25.4 6.0 Injury and Poisoning 800-899 65.8 96.9 Fractures, All sites 800-829 24.6					
Diseases of the Genitourinary System 580-629 40.0 70.2 Calculus of Kidney and Ureter 592 3.7 5.1 Urinary Tract Infection 599 8.9 18.1 Complications of Pregnancy, Childbirth, and Puerperium 630-677 16.6 15.9 Diseases of the Skin and Subcutaneous Tissue 680-709 17.1 24.2 Cellulitis and Abscess 681-682 14.6 19.6 Diseases of the Musculoskeletal System and Connective Tissue 710-739 40.4 74.7 Osteoarthrosis and Allied Disorders 715 19.5 34.3 Intervertebral Disc Disorders 722 4.8 10.3 Congenital Anomalies 740-759 3.0 5.7 Certain Conditions Originating in the Perinatal Period 760-779 4.0 * Symptoms, Signs, and III-Defined Conditions 780-799 25.4 6.0 Injury and Poisoning 800-899 65.8 96.9 Fractures, All sites 800-829 24.6 36.2 Fracture of Neck of Femur 820 8.2					
Calculus of Kidney and Ureter 592 3.7 5.1 Urinary Tract Infection 599 8.9 18.1 Complications of Pregnancy, Childbirth, and Puerperium 630-677 16.6 15.9 Diseases of the Skin and Subcutaneous Tissue 680-709 17.1 24.2 Cellulitis and Abscess 681-682 14.6 19.6 Diseases of the Musculoskeletal System and Connective Tissue 710-739 40.4 74.7 Osteoarthrosis and Allied Disorders 715 19.5 34.3 Intervertebral Disc Disorders 722 4.8 10.3 Congenital Anomalies 740-759 3.0 5.7 Certain Conditions Originating in the Perinatal Period 760-779 4.0 * Symptoms, Signs, and Ill-Defined Conditions 780-799 25.4 6.0 Injury and Poisoning 800-999 65.8 96.9 Fractures, All sites 800-829 24.6 36.2 Fracture of Neck of Femur 820 8.2 9.9 Poisonings 960-989 19.1 33.0					
Urinary Tract Infection 599 8.9 18.1 Complications of Pregnancy, Childbirth, and Puerperium 630-677 16.6 15.9 Diseases of the Skin and Subcutaneous Tissue 680-709 17.1 24.2 Cellulitis and Abscess 681-682 14.6 19.6 Diseases of the Musculoskeletal System and Connective Tissue 710-739 40.4 74.7 Osteoarthrosis and Allied Disorders 715 19.5 34.3 Intervertebral Disc Disorders 722 4.8 10.3 Congenital Anomalies 740-759 3.0 5.7 Certain Conditions Originating in the Perinatal Period 760-779 4.0 * Symptoms, Signs, and III-Defined Conditions 780-799 25.4 6.0 Injury and Poisoning 800-999 65.8 96.9 Fractures, All sites 800-829 24.6 36.2 Fracture of Neck of Femur 820 8.2 9.9 Poisonings 960-989 9.7 8.4 Certain Complications of Surgical and Medical Care 996-999 19.1		580-629	40.0	70.2	
Complications of Pregnancy, Childbirth, and Puerperium 630-677 16.6 15.9 Diseases of the Skin and Subcutaneous Tissue 680-709 17.1 24.2 Cellulitis and Abscess 681-682 14.6 19.6 Diseases of the Musculoskeletal System and Connective Tissue 710-739 40.4 74.7 Osteoarthrosis and Allied Disorders 715 19.5 34.3 Intervertebral Disc Disorders 722 4.8 10.3 Congenital Anomalies 740-759 3.0 5.7 Certain Conditions Originating in the Perinatal Period 760-779 4.0 * Symptoms, Signs, and Ill-Defined Conditions 780-799 25.4 6.0 Injury and Poisoning 800-999 65.8 96.9 Fractures, All sites 800-829 24.6 36.2 Fracture of Neck of Femur 820 8.2 9.9 Poisonings 960-989 9.7 8.4 Certain Complications of Surgical and Medical Care 996-999 19.1 33.0 Supplementary Classifications V01-V84 126.5					
Diseases of the Skin and Subcutaneous Tissue 680-709 17.1 24.2 Cellulitis and Abscess 681-682 14.6 19.6 Diseases of the Musculoskeletal System and Connective Tissue 710-739 40.4 74.7 Osteoarthrosis and Allied Disorders 715 19.5 34.3 Intervertebral Disc Disorders 722 4.8 10.3 Congenital Anomalies 740-759 3.0 5.7 Certain Conditions Originating in the Perinatal Period 760-779 4.0 * Symptoms, Signs, and Ill-Defined Conditions 780-799 25.4 6.0 Injury and Poisoning 800-999 65.8 96.9 Fractures, All sites 800-829 24.6 36.2 Fracture of Neck of Femur 820 8.2 9.9 Poisonings 960-989 9.7 8.4 Certain Complications of Surgical and Medical Care 996-999 19.1 33.0 Supplementary Classifications V01-V84 126.5 154.9					
Cellulitis and Abscess 681-682 14.6 19.6 Diseases of the Musculoskeletal System and Connective Tissue 710-739 40.4 74.7 Osteoarthrosis and Allied Disorders 715 19.5 34.3 Intervertebral Disc Disorders 722 4.8 10.3 Congenital Anomalies 740-759 3.0 5.7 Certain Conditions Originating in the Perinatal Period 760-779 4.0 * Symptoms, Signs, and Ill-Defined Conditions 780-799 25.4 6.0 Injury and Poisoning 800-999 65.8 96.9 Fractures, All sites 800-829 24.6 36.2 Fracture of Neck of Femur 820 8.2 9.9 Poisonings 960-989 9.7 8.4 Certain Complications of Surgical and Medical Care 996-999 19.1 33.0 Supplementary Classifications V01-V84 126.5 154.9					
Diseases of the Musculoskeletal System and Connective Tissue 710-739 40.4 74.7 Osteoarthrosis and Allied Disorders 715 19.5 34.3 Intervertebral Disc Disorders 722 4.8 10.3 Congenital Anomalies 740-759 3.0 5.7 Certain Conditions Originating in the Perinatal Period 760-779 4.0 * Symptoms, Signs, and Ill-Defined Conditions 780-799 25.4 6.0 Injury and Poisoning 800-999 65.8 96.9 Fractures, All sites 800-829 24.6 36.2 Fracture of Neck of Femur 820 8.2 9.9 Poisonings 960-989 9.7 8.4 Certain Complications of Surgical and Medical Care 996-999 19.1 33.0 Supplementary Classifications V01-V84 126.5 154.9					
Osteoarthrosis and Allied Disorders 715 19.5 34.3 Intervertebral Disc Disorders 722 4.8 10.3 Congenital Anomalies 740-759 3.0 5.7 Certain Conditions Originating in the Perinatal Period 760-779 4.0 * Symptoms, Signs, and Ill-Defined Conditions 780-799 25.4 6.0 Injury and Poisoning 800-999 65.8 96.9 Fractures, All sites 800-829 24.6 36.2 Fracture of Neck of Femur 820 8.2 9.9 Poisonings 960-989 9.7 8.4 Certain Complications of Surgical and Medical Care 996-999 19.1 33.0 Supplementary Classifications V01-V84 126.5 154.9					
Intervertebral Disc Disorders 722 4.8 10.3 Congenital Anomalies 740-759 3.0 5.7 Certain Conditions Originating in the Perinatal Period 760-779 4.0 * Symptoms, Signs, and Ill-Defined Conditions 780-799 25.4 6.0 Injury and Poisoning 800-999 65.8 96.9 Fractures, All sites 800-829 24.6 36.2 Fracture of Neck of Femur 820 8.2 9.9 Poisonings 960-989 9.7 8.4 Certain Complications of Surgical and Medical Care 996-999 19.1 33.0 Supplementary Classifications V01-V84 126.5 154.9	Octoparthropic and Alliad Disparders				
Congenital Anomalies 740-759 3.0 5.7 Certain Conditions Originating in the Perinatal Period 760-779 4.0 * Symptoms, Signs, and III-Defined Conditions 780-799 25.4 6.0 Injury and Poisoning 800-999 65.8 96.9 Fractures, All sites 800-829 24.6 36.2 Fracture of Neck of Femur 820 8.2 9.9 Poisonings 960-989 9.7 8.4 Certain Complications of Surgical and Medical Care 996-999 19.1 33.0 Supplementary Classifications V01-V84 126.5 154.9					
Certain Conditions Originating in the Perinatal Period 760-779 4.0 * Symptoms, Signs, and III-Defined Conditions 780-799 25.4 6.0 Injury and Poisoning 800-999 65.8 96.9 Fractures, All sites 800-829 24.6 36.2 Fracture of Neck of Femur 820 8.2 9.9 Poisonings 960-989 9.7 8.4 Certain Complications of Surgical and Medical Care 996-999 19.1 33.0 Supplementary Classifications V01-V84 126.5 154.9					
Symptoms, Signs, and III-Defined Conditions 780-799 25.4 6.0 Injury and Poisoning 800-999 65.8 96.9 Fractures, All sites 800-829 24.6 36.2 Fracture of Neck of Femur 820 8.2 9.9 Poisonings 960-989 9.7 8.4 Certain Complications of Surgical and Medical Care 996-999 19.1 33.0 Supplementary Classifications V01-V84 126.5 154.9					
Injury and Poisoning 800-999 65.8 96.9 Fractures, All sites 800-829 24.6 36.2 Fracture of Neck of Femur 820 8.2 9.9 Poisonings 960-989 9.7 8.4 Certain Complications of Surgical and Medical Care 996-999 19.1 33.0 Supplementary Classifications V01-V84 126.5 154.9					
Fractures, All sites 800-829 24.6 36.2 Fracture of Neck of Femur 820 8.2 9.9 Poisonings 960-989 9.7 8.4 Certain Complications of Surgical and Medical Care 996-999 19.1 33.0 Supplementary Classifications V01-V84 126.5 154.9					
Fracture of Neck of Femur 820 8.2 9.9 Poisonings 960-989 9.7 8.4 Certain Complications of Surgical and Medical Care 996-999 19.1 33.0 Supplementary Classifications V01-V84 126.5 154.9	, , ,				
Poisonings 960-989 9.7 8.4 Certain Complications of Surgical and Medical Care 996-999 19.1 33.0 Supplementary Classifications V01-V84 126.5 154.9					
Certain Complications of Surgical and Medical Care996-99919.133.0Supplementary ClassificationsV01-V84126.5154.9					
Supplementary Classifications V01-V84 126.5 154.9					

Note: New Mexico rates are age-adjusted to the 2000 U.S. standard population. Rates by age group are crude rates.

*Figure does not meet standards of reliability or precision

Appendix Table 5: Rate of Discharges by First-listed Diagnosis and Age, New Mexico, 2012 - Expanded Listing

Septicemia 38 29.2 1.2 11.9 38 Neoplasms 140-239 26.4 2.7 10.8 44 Malignant Neoplasms 140-239 26.4 2.7 10.8 44 Malignant Neoplasms 140-208, 230-234 18.5 2.1 4.8 3 Malignant Neoplasms of Large Intestine and Rectum 153-154, 197.5 2.8 0.0 0.4	.2 136.2 .2 105.2 .7 87.3 .6 73.9 .7 12.3 .9 11.2 .0 8.9 .1 0.3 .5 69.8 .8 24.3 .2 15.8 .6 21.7 .6 16.2
Infectious and Parasitic Diseases 000-139 39.2 9.3 18.6 50	.2 136.2 .2 105.2 .7 87.3 .6 73.9 .7 12.3 .9 11.2 .0 8.9 .1 0.3 .5 69.8 .8 24.3 .2 15.8 .6 21.7 .6 16.2
Septicemia 38 29.2 1.2 11.9 30 Neoplasms 140-239 26.4 2.7 10.8 44 Malignant Neoplasms 140-208, 230-234 18.5 2.1 4.8 3 Malignant Neoplasms of Large Intestine and Rectum 153-154, 197.5 2.8 0.0 0.4 0.4 Malignant Neoplasms of Trachea, Bronchi and Lung 162, 176.4, 197.0, 197.3 2.1 0.0 0.1 2 Benign Neoplasms 210-229 6.5 0.4 5.5 1 Benign Neoplasms of Uterus 218-219 6.9 0.0 3.7 6 Endocrine, Nutritional and Metabolic Diseases, and Immunity Disorders 240-279 28.0 11.0 20.1 3 Volume Depletion 276.5 4.8 6.1 1.7 3 Diseases of the Blood and Blood-Forming Organs 280-289 6.7 3.7 3.2 Anemias 280-285 4.2 0.8 1.9 Mental Disorders 290-319 46.9 18.9 77.2 <td< td=""><td>7 87.3 86 73.9 7 12.3 .9 11.2 .0 8.9 .1 0.3 .5 69.8 .8 24.3 .2 15.8 .6 21.7 .6 16.2</td></td<>	7 87.3 86 73.9 7 12.3 .9 11.2 .0 8.9 .1 0.3 .5 69.8 .8 24.3 .2 15.8 .6 21.7 .6 16.2
Malignant Neoplasms 140 - 208, 230 - 234 18.5 2.1 4.8 33 Malignant Neoplasms of Large Intestine and Rectum 153 - 154, 197.5 2.8 0.0 0.4 Malignant Neoplasms of Trachea, Bronchi and Lung 162, 176.4, 197.0, 197.3 2.1 0.0 0.1 Benign Neoplasms 210 - 229 6.5 0.4 5.5 1 Benign Neoplasms of Uterus 218 - 219 6.9 0.0 3.7 6 Endocrine, Nutritional and Metabolic Diseases, and Immunity Disorders 240-279 28.0 11.0 20.1 3 Diabetes Mellitus 250 14.4 2.8 14.0 1 Volume Depletion 276.5 4.8 6.1 1.7 3 Diseases of the Blood and Blood-Forming Organs 280-289 6.7 3.7 3.2 3 Anemias 280-285 4.2 0.8 1.9 4 4 9 18.9 77.2 6 6 5 Psychoses 290-299 37.9 14.2 56.6 5	.66 73.9 .7 12.3 .9 11.2 .0 8.9 .1 0.3 .5 69.8 .8 24.3 .2 15.8 .6 21.7 .6 16.2
Malignant Neoplasms of Large Intestine and Rectum 153 - 154, 197.5 2.8 0.0 0.4 Malignant Neoplasms of Trachea, Bronchi and Lung 162, 176.4, 197.0, 197.3 2.1 0.0 0.1 Benign Neoplasms 210 - 229 6.5 0.4 5.5 1 Benign Neoplasms of Uterus 218 - 219 6.9 0.0 3.7 0 Endocrine, Nutritional and Metabolic Diseases, and Immunity Disorders 240-279 28.0 11.0 20.1 3. Diabetes Mellitus 250 14.4 2.8 14.0 1 Volume Depletion 276.5 4.8 6.1 1.7 3.2 Diseases of the Blood and Blood-Forming Organs 280-289 6.7 3.7 3.2 Anemias 280-285 4.2 0.8 1.9 Mental Disorders 290-319 46.9 18.9 77.2 6 Psychoses 290-299 37.9 14.2 56.6 5 Schizophrenic Disorders 295 5.6 0.7 10.9 Major Depress	.7 12.3 .9 11.2 .0 8.9 .1 0.3 .5 69.8 .8 24.3 .2 15.8 .6 21.7 .6 16.2
Malignant Neoplasms of Trachea, Bronchi and Lung 162, 176.4, 197.0, 197.3 2.1 0.0 0.1 Benign Neoplasms 210 - 229 6.5 0.4 5.5 1 Benign Neoplasms of Uterus 218 - 219 6.9 0.0 3.7 0 Endocrine, Nutritional and Metabolic Diseases, and Immunity Disorders 240-279 28.0 11.0 20.1 3 Diabetes Mellitus 250 14.4 2.8 14.0 1 Volume Depletion 276.5 4.8 6.1 1.7 3 Diseases of the Blood and Blood-Forming Organs 280-289 6.7 3.7 3.2 Anemias 280-285 4.2 0.8 1.9 Mental Disorders 290-319 46.9 18.9 77.2 6 Psychoses 290-299 37.9 14.2 56.6 5 Schizophrenic Disorders 295 5.6 0.7 10.9 Major Depressive Disorder 296.2, 296.3 8.0 4.3 11.3 1	.9 11.2 .0 8.9 .1 0.3 .5 69.8 .8 24.3 .2 15.8 .6 21.7 .6 16.2
Benign Neoplasms 210 - 229 6.5 0.4 5.5 1 Benign Neoplasms of Uterus 218 - 219 6.9 0.0 3.7 6.9 Endocrine, Nutritional and Metabolic Diseases, and Immunity Disorders 240-279 28.0 11.0 20.1 3.0 Diabetes Mellitus 250 14.4 2.8 14.0 11.0 Volume Depletion 276.5 4.8 6.1 1.7 5.5 Diseases of the Blood and Blood-Forming Organs 280-289 6.7 3.7 3.2 Anemias 280-285 4.2 0.8 1.9 Mental Disorders 290-319 46.9 18.9 77.2 6. Psychoses 290-299 37.9 14.2 56.6 5 Schizophrenic Disorders 295 5.6 0.7 10.9 9 Major Depressive Disorder 296.2, 296.3 8.0 4.3 11.3 1	.0 8.9 .1 0.3 .5 69.8 .8 24.3 .2 15.8 .6 21.7 .6 16.2
Benign Neoplasms of Uterus 218 - 219 6.9 0.0 3.7 6 Endocrine, Nutritional and Metabolic Diseases, and Immunity Disorders 240-279 28.0 11.0 20.1 3 Diabetes Mellitus 250 14.4 2.8 14.0 1 Volume Depletion 276.5 4.8 6.1 1.7 3 Diseases of the Blood and Blood-Forming Organs 280-289 6.7 3.7 3.2 Anemias 280-285 4.2 0.8 1.9 Mental Disorders 290-319 46.9 18.9 77.2 6 Psychoses 290-299 37.9 14.2 56.6 5 Schizophrenic Disorders 295 5.6 0.7 10.9 9 Major Depressive Disorder 296.2, 296.3 8.0 4.3 11.3 1	.1 0.3 .5 69.8 .8 24.3 .2 15.8 .6 21.7 .6 16.2
Endocrine, Nutritional and Metabolic Diseases, and Immunity Disorders 240-279 28.0 11.0 20.1 3.0 Diabetes Mellitus 250 14.4 2.8 14.0 11.0 Volume Depletion 276.5 4.8 6.1 1.7 3.7 Diseases of the Blood and Blood-Forming Organs 280-289 6.7 3.7 3.2 Anemias 280-285 4.2 0.8 1.9 Mental Disorders 290-319 46.9 18.9 77.2 6.0 Psychoses 290-299 37.9 14.2 56.6 5 Schizophrenic Disorders 295 5.6 0.7 10.9 9 Major Depressive Disorder 296.2, 296.3 8.0 4.3 11.3 1	.5 69.8 .8 24.3 .2 15.8 .6 21.7 .6 16.2
Disorders 240-279 28.0 11.0 20.1 3-3-2 Diabetes Mellitus 250 14.4 2.8 14.0 11-2 Volume Depletion 276.5 4.8 6.1 1.7 1-2 Diseases of the Blood and Blood-Forming Organs 280-289 6.7 3.7 3.2 Anemias 280-285 4.2 0.8 1.9 Mental Disorders 290-319 46.9 18.9 77.2 6. Psychoses 290-299 37.9 14.2 56.6 5 Schizophrenic Disorders 295 5.6 0.7 10.9 9 Major Depressive Disorder 296.2, 296.3 8.0 4.3 11.3 1	.8 24.3 .2 15.8 .6 21.7 .6 16.2
250 14.4 2.8 14.0 11	1.2 15.8 1.6 21.7 1.6 16.2
Volume Depletion 276.5 4.8 6.1 1.7 Diseases of the Blood and Blood-Forming Organs 280-289 6.7 3.7 3.2 Anemias 280-285 4.2 0.8 1.9 Mental Disorders 290-319 46.9 18.9 77.2 66 Psychoses 290-299 37.9 14.2 56.6 5 Schizophrenic Disorders 295 5.6 0.7 10.9 9 Major Depressive Disorder 296.2, 296.3 8.0 4.3 11.3 1	1.2 15.8 1.6 21.7 1.6 16.2
Anemias 280-285 4.2 0.8 1.9 Mental Disorders 290-319 46.9 18.9 77.2 66 Psychoses 290-299 37.9 14.2 56.6 5 Schizophrenic Disorders 295 5.6 0.7 10.9 9 Major Depressive Disorder 296.2, 296.3 8.0 4.3 11.3 1	.6 16.2
Mental Disorders 290-319 46.9 18.9 77.2 66 Psychoses 290-299 37.9 14.2 56.6 5 Schizophrenic Disorders 295 5.6 0.7 10.9 9 Major Depressive Disorder 296.2, 296.3 8.0 4.3 11.3 1	
Psychoses 290-299 37.9 14.2 56.6 56.6 Schizophrenic Disorders 295 5.6 0.7 10.9 9.0 Major Depressive Disorder 296.2, 296.3 8.0 4.3 11.3 11.3	
Psychoses 290-299 37.9 14.2 56.6 5 Schizophrenic Disorders 295 5.6 0.7 10.9 9 Major Depressive Disorder 296.2, 296.3 8.0 4.3 11.3 1	.7 42.4
Schizophrenic Disorders 295 5.6 0.7 10.9 Major Depressive Disorder 296.2, 296.3 8.0 4.3 11.3 1	.0 37.3
	.0 2.2
Dispasses of the Nervous System and Sonse Organs 200 200 44.6 0.2 40.4	.4 9.9
	33.5
Diseases of the Circulatory System 390-459 87.8 1.8 17.1 110	
	6.4
Heart Disease 391 - 392.0, 393 - 398, 402,410- 416, 420-429 56.1 0.7 9.2 7	.1 280.8
	1 260.8
	38.8
	.7 3.1
	.4 62.2
	.2 80.9
Cerebrovascular Disease 430 - 438 12.8 0.2 2.4 18	.0 81.8
	.9 235.0
	.4 4.7
	.8 97.4
Chronic Bronchitis 491 10.4 0.0 0.5 19	54.2
	.0 10.2
Diseases of the Digestive System 520-579 87.5 23.9 63.4 110	
	5.1
	16.5
	29.1
	3.7 23.4 3.2 20.3
	20.3
	2.5 125.7
	5.7 7.1
	5.0 47.2
Complications of Pragnancy Childhirth, and Puernarium	0.1
Diseases of the Skin and Subcutaneous Tissue	.1 0.0
	33.4
	.5 27.3
Diseases of the Musculoskeletal System and Connective	
	.2 159.4
	.8 93.0
	11.2
	.8 2.1
	0.0
	81.7
	.8 188.7 .3 101.1
620 6.2 0.3 0.3	53.2
	.6 7.3
	55.2
	.8 134.2 .4 0

Note: New Mexico rates are age-adjusted to the 2000 U.S. standard population. Rates by age group are crude rates.

Appendix Table 6: Rate of discharges by First-listed Diagnosis and Gender, New Mexico, 2012 - Expanded Listing

Category of First Listed Diagnosis	Diagnosis Codes (ICD-9-CM Codes)	Rate per 10,000		0 population		
		Rate	Males	Females		
Infectious and Parasitic Diseases	000-139	39.2	41.3	37.6		
Septicemia	38	29.2	29.4	2		
Neoplasms	140-239	26.4	22.3	30.6		
Malignant Neoplasms	140 - 208, 230 - 234	18.5	18.9	18.4		
Malignant Neoplasms of Large Intestine and Rectum	153 - 154, 197.5	2.8	2.2	2.0		
Malignant Neoplasms of Trachea, Bronchi and Lung	162, 176.4, 197.0, 197.3	2.1	2.2	2.0		
Benign Neoplasms	210 - 229	6.5	2.2	10.7		
Benign Neoplasms of Uterus	218 - 219	6.9	0.0	6.9		
Endocrine, Nutritional and Metabolic Diseases, and Immunity Disorders	240-279	28.0	28.5	27.5		
Diabetes Mellitus	250	14.4	16.1	12.8		
Volume Depletion	276.5	4.8	4.6	5.0		
Diseases of the Blood and Blood-Forming Organs	280-289	6.7	6.0	7.4		
Anemias	280-285	4.2	3.7	4.6		
Mental Disorders	290-319	46.9	49.4	44.2		
Psychoses	290-299	37.9	40.1	35.6		
Schizophrenic Disorders	295	5.6	7.0	4.2		
Major Depressive Disorder	296.2, 296.3	8.0	6.2	9.6		
Diseases of the Nervous System and Sense Organs	320-389	14.6	13.8	15.5		
Diseases of the Circulatory System	390-459	87.8	103.1	74.3		
Essential Hypertension	401	1.7	1.4	2.0		
Heart Disease	391 - 392.0, 393 - 398, 402,410-416,					
A M	420-429	56.1	68.7	45.1		
Acute Myocardial Infarction	410	12.5	17.5	8.1		
Coronary Atherosclerosis	414	8.0	11.1	5.2		
Other Ischemic Heart Disease	411 - 413, 414.1 - 414.9	0.9	1.0	0.8		
Cardiac Dysrhythmias	427	11.2	12.5	9.9		
Congestive Heart Failure	428.0, 428.2 - 428.4	14.1	16.6	12.0		
Cerebrovascular Disease	430 - 438	15.8	16.6	15.0		
Diseases of the Respiratory System	460-519	70.3	74.5	67.1		
Acute Bronchitis and Bronchiolitis	466	8.2	8.6	7.7		
Pneumonia	480-486	24.2	26.0	22.9		
Chronic Bronchitis	491	10.4	11.1	10.0		
Asthma	493	8.7	7.9	9.4		
Diseases of the Digestive System	520-579	87.5	87.2	87.7		
Appendicitis	540-543	8.0	9.2	6.9		
Non-Infectious Enteritis and Colitis	555-558	6.1	5.0	7.0		
Intestinal Obstruction	560	7.5	7.0	7.8		
Diverticula of Intestine Cholelithiasis	562	6.2	5.9	6.4		
	574	10.2	7.3	13.2		
Acute Pancreatitis	577	9.3	10.0	8.6		
Diseases of the Genitourinary System	580-629	40.0	27.7	52.0		
Calculus of Kidney and Ureter	592	3.7	3.4	4.1		
Urinary Tract Infection	599	8.9	6.2	11.3		
Complications of Pregnancy, Childbirth, and Puerperium	630-677	16.6	38.6	0.0		
Diseases of the Skin and Subcutaneous Tissue						
0.11.12	680-709	17.1	19.0	15.2		
Cellulitis and Abscess	681-682	14.6	16.6	12.7		
Diseases of the Musculoskeletal System and Connective Tissue	710-739	40.4	38.0	42.5		
Osteoarthrosis and Allied Disorders	710-739	19.5	16.8	22.0		
Intervertebral Disc Disorders	722		4.9			
Congenital Anomalies	722 740-759	4.8	3.0	4.7 3.0		
<u> </u>	740-759	3.0				
Certain Conditions Originating in the Perinatal Period Symptoms, Signs, and III-Defined Conditions		4.0	4.4	3.6		
, , ,	780-799	25.4	23.6	27.0		
Injury and Poisoning	800-999	65.8	67.9	62.8		
Fractures, All sites	800-829	24.6	22.8	25.0		
Fracture of Neck of Femur	820	8.2	6.1	9.7		
Poisonings	960-989	9.7	8.8	10.6		
Certain Complications of Surgical and Medical Care	996-999	19.1	19.6	18.9		
Supplementary Classifications	V01-V84	126.5	12.7	244.5		
Females with Deliveries	V27	125.8	0.0	255.3		

Note: Rates are age-adjusted to the 2000 U.S. standard population.

Appendix Table 7: Average Length of Stay by First-listed Diagnosis and Age, New Mexico, 2012 - Expanded Listing

	Diagnosis Codes (ICD-9-CM				
Category of First Listed Diagnosis	Codes)	<15 years	15-44 years	45-64 years	65+ years
Infectious and Parasitic Diseases	000-139	3.9	6.6	7.2	6.3
Septicemia	38	8.6	7.6	8.1	6.4
Neoplasms	140-239	8.6	4.8	5.6	6.2
Malignant Neoplasms	140 - 208, 230 - 234	10.1	7.3	6.2	6.5
Malignant Neoplasms of Large Intestine and Rectum	153 - 154, 197.5	0.0	8.9	7.6	8.3
Malignant Neoplasms of Trachea, Bronchi and Lung	162, 176.4, 197.0, 197.3	0.0	4.6	6.0	5.7
Benign Neoplasms	210 - 229	4.3	2.7	3.8	5.3
Benign Neoplasms of Uterus Endocrine, Nutritional and Metabolic Diseases, and	218 - 219	0.0	2.0	2.3	4.7
Immunity Disorders	240-279	3.5	3.8	4.7	4.0
Diabetes Mellitus	250	3.4	3.7	5.4	5.0
Volume Depletion	276.5	0.0	3.2	4.8	3.1
Diseases of the Blood and Blood-Forming Organs Anemias	280-289 280-285	3.5 3.5	3.3 2.9	3.8	4.2 3.8
Mental Disorders	290-319	12.3	6.1	6.5	9.6
Psychoses	290-299	12.6	6.0	6.8	10.0
Schizophrenic Disorders	295	21.3	9.4	10.8	13.8
Major Depressive Disorder	296.2, 296.3	3.7	3.2	5.4	8.5
Diseases of the Nervous System and Sense	·				
Organs	320-389	5.6	4.2	5.1	7.3
Diseases of the Circulatory System	390-459	5.2	4.4	4.3	4.2
Essential Hypertension	401	2.0	2.0	2.4	2.5
Heart Disease	391 - 392.0, 393 - 398, 402,410-	2.0	2.0	2.7	2.0
	416, 420-429	5.4	3.9	4.0	4.3
Acute Myocardial Infarction	410	4.0	3.5	3.7	4.3
Coronary Atherosclerosis	414	4.0	3.9	3.3	3.7
Other Ischemic Heart Disease	411 - 413, 414.1 - 414.9	4.0	3.5	2.3	2.4
Cardiac Dysrhythmias	427	3.0	2.7	3.2	3.9
Congestive Heart Failure	428.0, 428.2 - 428.4	2.5	5.0	5.1	4.5
Cerebrovascular Disease	430 - 438	7.8	6.3	5.0	3.9
Diseases of the Respiratory System	460-519	3.1	3.9	4.8	4.9
Acute Bronchitis and Bronchiolitis	466	3.2	3.0	2.7	3.2
Pneumonia	480-486	2.9	3.8	4.7	4.6
Chronic Bronchitis	491	7.0	2.8	3.8	4.1
Asthma	493	2.5	2.9	4.1	3.7
Diseases of the Digestive System	520-579	3.6	3.6	4.3	4.7
Appendicitis	540-543	3.1	2.5	3.5	4.6
Non-Infectious Enteritis and Colitis Intestinal Obstruction	555-558 560	5.3 5.9	5.4 5.1	6.1 4.6	6.2 5.8
Diverticula of Intestine	562	2.0	4.2	4.4	4.6
Cholelithiasis	574	2.7	2.6	3.3	4.8
Acute Pancreatitis	577	7.1	4.3	4.5	4.8
Diseases of the Genitourinary System	580-629	3.2	2.8	3.4	3.9
Calculus of Kidney and Ureter	592	3.5	2.2	2.3	2.9
Urinary Tract Infection	599	2.9	3.7	3.5	3.9
Complications of Pregnancy, Childbirth, and Puerperium					
·	630-677	2.3	2.4	4.3	0.0
Diseases of the Skin and Subcutaneous Tissue	680-709	2.8	4.0	4.6	5.0
Cellulitis and Abscess	681-682	2.8	3.8	4.2	4.6
Diseases of the Musculoskeletal System and					
Connective Tissue	710-739	5.3	4.0	3.6	3.6
Osteoarthrosis and Allied Disorders	715	0.0	0.0	0.0	0.0
Intervertebral Disc Disorders	722	1.0	1.2	1.4	1.4
Congenital Anomalies	740-759	7.2	4.6	4.2	4.1
Certain Conditions Originating in the Perinatal Period	760-779	7.3	2.0	0.0	0.0
Symptoms, Signs, and III-Defined Conditions	780-799	2.7	3.1	2.6	2.8
Injury and Poisoning	800-999	4.1	4.8	5.6	5.3
Fractures, All sites	800-829	3.0	5.0	5.2	4.9
Fracture of Neck of Femur	820	0.0	0.0	0.0	0.0
Poisonings (10 to 10 to	960-989	1.9	3.0	3.7	3.7
Certain Complications of Surgical and Medical Care	996-999	6.6	5.7	6.9	7.1
Supplementary Classifications	V01-V84	5.1	8.1	12.7	14.5
Females with Deliveries	V27	2.4 red in days.	2.3	4.5	0.0

Note: Average Length of Stay is measured in days.

Appendix Table 8: Average Length of Stay by First-listed Diagnosis and Gender, New Mexico, 2012 - Expanded Listing

Category of First Listed Diagnosis	Diagnosis Codes (ICD-9-CM Codes)	Males	Females
Infectious and Parasitic Diseases	000-139	7.0	6.0
Septicemia	38	7.7	6.7
Neoplasms	140-239	8.1	8.0
Malignant Neoplasms	140 - 208, 230 - 234	6.9	6.2
Malignant Neoplasms of Large Intestine and Rectum	153 - 154, 197.5	8.1	8.0
Malignant Neoplasms of Trachea, Bronchi and Lung	162, 176.4, 197.0, 197.3	6.2	5.3
Benign Neoplasms	210 - 229	5.7	3.3
Benign Neoplasms of Uterus Endocrine, Nutritional and Metabolic Diseases, and Immunity	218 - 219	0.0	2.2
Disorders	240-279	4.4	3.9
Diabetes Mellitus	250	4.8	4.4
Volume Depletion	276.5	3.3	4.0
Diseases of the Blood and Blood-Forming Organs	280-289	4.0	3.8
Anemias	280-285	3.5	3.6
Mental Disorders	290-319	6.8	7.5
Psychoses	290-299	6.8	7.7
Schizophrenic Disorders	295	9.7	11.1
Major Depressive Disorder	296.2, 296.3	4.9	5.5
Diseases of the Nervous System and Sense Organs	320-389	6.6	4.8
Diseases of the Circulatory System	390-459	4.3	4.2
Essential Hypertension	401	2.4	2.3
Heart Disease	391 - 392.0, 393 - 398, 402,410-416, 420-		
	429	4.2	4.1
Acute Myocardial Infarction	410	4.0	4.0
Coronary Atherosclerosis	414	3.6	3.5
Other Ischemic Heart Disease	411 - 413, 414.1 - 414.9	2.7	2.2
Cardiac Dysrhythmias Congestive Heart Failure	427 428.0, 428.2 - 428.4	3.6 4.8	3.7 4.5
Congestive Heart Pailure Cerebrovascular Disease	420.0, 420.2 - 420.4	4.4	4.3
Diseases of the Respiratory System	460-519	4.4	
Acute Bronchitis and Bronchiolitis			4.4
	466	3.3	3.1
Pneumonia Chronic Bronchitis	480-486 491	4.3 3.9	4.4
Asthma	491	2.8	3.4
Diseases of the Digestive System	520-579	4.3	4.1
Appendicitis	540-543	3.2	2.9
Non-Infectious Enteritis and Colitis	555-558	6.6	5.4
Intestinal Obstruction	560	5.1	5.5
Diverticula of Intestine	562	4.4	4.5
Cholelithiasis	574	3.9	3.2
Acute Pancreatitis	577	4.7	4.4
Diseases of the Genitourinary System	580-629	4.0	3.2
Calculus of Kidney and Ureter	592	2.2	2.5
Urinary Tract Infection	599	3.9	3.7
Complications of Pregnancy, Childbirth, and Puerperium	630-677	0.0	2.4
Diseases of the Skin and Subcutaneous Tissue	680-709	4.3	4.4
Cellulitis and Abscess	681-682	3.9	4.2
Diseases of the Musculoskeletal System and Connective Tissue	710-739	3.8	3.5
Osteoarthrosis and Allied Disorders	715	0.0	0.0
Intervertebral Disc Disorders	722	1.3	1.4
Congenital Anomalies	740-759	6.5	5.6
Certain Conditions Originating in the Perinatal Period	760-779	7.8	6.8
Symptoms, Signs, and III-Defined Conditions	780-799	2.9	2.7
Injury and Poisoning			
Fractures, All sites	800-999	5.4	4.9
Fracture of Neck of Femur	800-829	5.2	4.6
Poisonings	820	0.0	0.0
Certain Complications of Surgical and Medical Care	960-989	3.1	3.3
Supplementary Classifications	996-999	6.8	6.5
Females with Deliveries	V01-V84	11.4	12.8
i citiales with Deliveries	V27	0.0	2.3

Note: Average Length of Stay is measured in days.

Appendix Table 9: Average Length of Stay by First-listed Diagnosis and Region, New Mexico, 2012 - Expanded Listing

Category of First Listed Diagnosis	Diagnosis Codes (ICD-9-CM Codes)	NW Region	NE Region	Metro	SE Region	SW Region
Infectious and Parasitic Diseases	000-139	7.0	5.8	7.3	5.0	6.3
Septicemia	38	7.6	6.4	8.2	5.4	6.8
Neoplasms	140-239	6.2	5.6	6.1	4.4	6.0
Malignant Neoplasms	140 - 208, 230 - 234	7.0	6.4	6.7	5.2	6.6
Malignant Neoplasms of Large Intestine and Rectum	153 - 154, 197.5	7.2	7.6	8.1	7.7	9.0
Malignant Neoplasms of Trachea, Bronchi and Lung	162, 176.4, 197.0, 197.3	6.7	5.0	6.3	3.4	6.7
Benign Neoplasms	040, 000	4.5	0.4	4.4	0.5	4.0
Benign Neoplasms of Uterus	210 - 229	4.5	3.1 2.3	4.1 2.2	2.5 2.0	4.0 2.2
Endocrine, Nutritional and Metabolic Diseases, and	218 - 219	2.1	2.3	2.2	2.0	2.2
Immunity Disorders						
<u> </u>	240-279	4.0	3.7	4.8	3.5	3.9
Diabetes Mellitus	250	4.3	4.3	5.3	3.6	4.4
Volume Depletion	276.5	2.8	6.0	2.5	3.2	0.0
Diseases of the Blood and Blood-Forming Organs	280-289	4.1	3.5	4.0	3.4	4.0
Anemias	280-285	3.2	3.1	3.8	3.4	3.6
Mental Disorders	290-319	6.4	6.1	8.8	6.7	5.2
Psychoses	290-299	4.6	6.4	9.1	7.0	5.4
Schizophrenic Disorders	295	4.9	8.3	12.7	11.6	6.8
Major Depressive Disorder	296.2, 296.3	3.7	4.3	7.6	9.0	2.8
Diseases of the Nervous System and Sense Organs	320-389	6.0	4.5	6.3	4.8	5.1
Diseases of the Circulatory System	390-459	4.2	4.0	4.4	3.8	4.4
Essential Hypertension	401	1.8	2.4	2.3	2.4	2.7
Heart Disease	391 - 392.0, 393 - 398, 402,410-					
	416, 420-429	4.0	3.9	4.3	4.0	4.4
Acute Myocardial Infarction	410	4.1	3.8	4.0	3.6	4.4
Coronary Atherosclerosis	414	3.2	3.6	3.7	2.4	3.8
Other Ischemic Heart Disease	411 - 413, 414.1 - 414.9	2.3	2.8	2.8	1.3	2.9
Cardiac Dysrhythmias	427	3.1	3.1	3.6	4.4	3.9
Congestive Heart Failure	428.0, 428.2 - 428.4	4.8	4.2	5.0	4.1	5.0
Cerebrovascular Disease	430 - 438	4.3	4.4	4.7	3.5	4.1
Diseases of the Respiratory System	460-519	4.1	4.3	4.5	3.6	5.1
Acute Bronchitis and Bronchiolitis	466	3.5	3.3	3.4	2.6	3.0
Pneumonia	480-486	4.1	4.2	4.6	3.9	4.6
Chronic Bronchitis	491	3.7	3.9	3.7	3.9	4.4
Asthma	493	3.2	2.9	3.2	2.6	3.9
Diseases of the Digestive System	520-579	4.2	3.9	4.5	3.3	4.4
Appendicitis	540-543	2.8	3.1	3.2	2.6	3.3
Non-Infectious Enteritis and Colitis	555-558	6.4	5.6	5.7	4.5	7.0
Intestinal Obstruction Diverticula of Intestine	560	6.9	4.4	6.0	4.0	5.1
	562	4.7	4.6	4.5	3.6	4.6
Cholelithiasis	574	3.7	3.3	3.3	3.0	3.8
Acute Pancreatitis Diseases of the Genitourinary System	577	4.3	4.1	5.2	3.5	4.5
	580-629	3.7	3.4	3.7	2.8	3.5
Calculus of Kidney and Ureter Urinary Tract Infection	592	2.8	2.7	2.4	2.0	2.4
Complications of Pregnancy, Childbirth, and	599	3.3	3.4	4.1	3.3	3.9
Puerperium	630-677	2.4	2.6	2.6	2.0	2.3
Diseases of the Skin and Subcutaneous Tissue	680-709	4.2	4.0	4.8	3.5	4.8
Cellulitis and Abscess	681-682	3.9	3.8	4.3	3.5	4.4
Diseases of the Musculoskeletal System and Connective	30. 002	5.9	5.0	7.0	0.0	7.7
Tissue	710-739	4.4	3.4	3.7	3.5	3.5
Osteoarthrosis and Allied Disorders	715	0.0	0.0	0.0	0.0	0.0
Intervertebral Disc Disorders	722	1.4	1.3	1.2	5.0	1.4
Congenital Anomalies	740-759	7.6	6.2	6.2	5.4	4.4
Certain Conditions Originating in the Perinatal Period	760-779	10.0	8.6	5.6	5.2	7.9
Symptoms, Signs, and III-Defined Conditions	780-799	2.6	2.7	3.0	2.5	2.7
Injury and Poisoning Fractures, All sites	800-999 800-829	5.5 5.5	5.0 5.3	5.2 4.7	4.5 4.5	5.5 4.7
Fractures, All sites Fracture of Neck of Femur	820	0.0	0.0	0.0	0.0	0.0
Poisonings	960-989	2.8	2.8	3.4	2.5	3.8
Certain Complications of Surgical and Medical Care	996-999	7.7	5.8	6.1	5.1	8.8
Supplementary Classifications	V01-V84	16.4	10.8	11.5	15.7	8.7
Females with Deliveries	V27	2.3	2.4	2.5	1.9	2.3

Note: Average Length of Stay is measured in days.

New Mexico Department of Health Epidemiology and Response Division Harold L. Runnels Building 1190 S. St. Francis Dr. Santa Fe, NM 87502

Phone: (505) 827-2613 Fax: (505) 827-2530 http://www.health.state.nm.us