

NM DRUG OVERDOSE PREVENTION QUARTERLY MEASURES REPORT FIRST QUARTER OF 2023 (2023Q1)

Substance Abuse Epidemiology Section Prescription Drug Overdose Prevention Program Injury and Behavioral Epidemiology Bureau Epidemiology and Response Division

This report is produced quarterly to track indicators related to drug overdose prevention. The indicators reported here allow for the tracking of three key interventions for prescription drug overdose: improving prescribing of controlled substances, increasing the availability of treatment for opioid dependence, and the increasing availability of naloxone in the community.

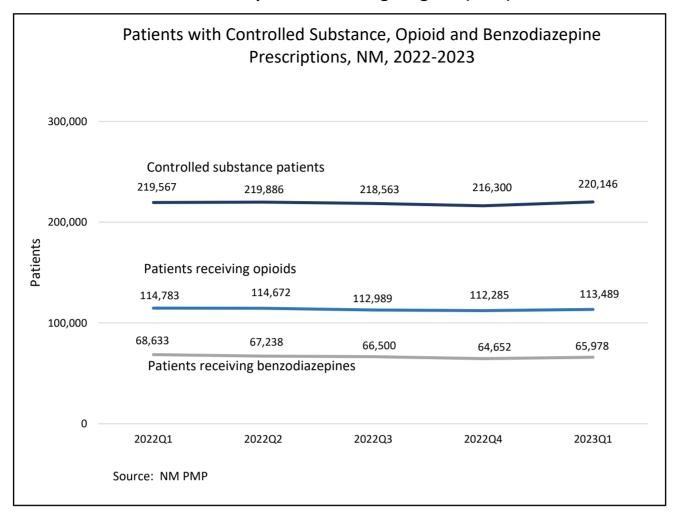
This report is based on calendar quarters: Q1 is January-March of the calendar year.

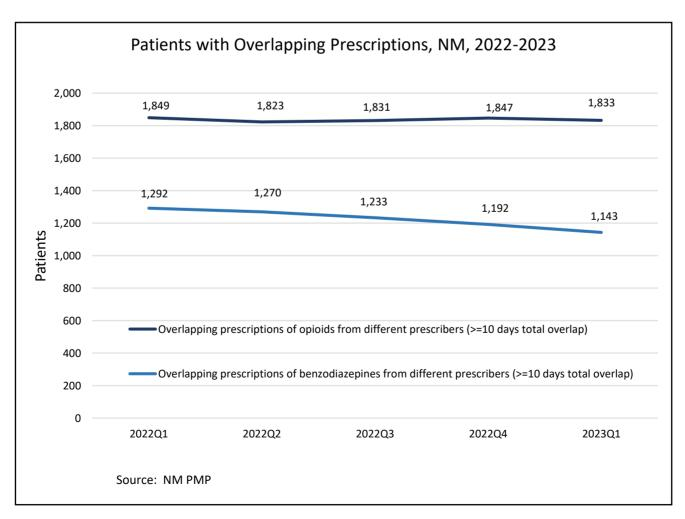
Data for this report were drawn from several sources:

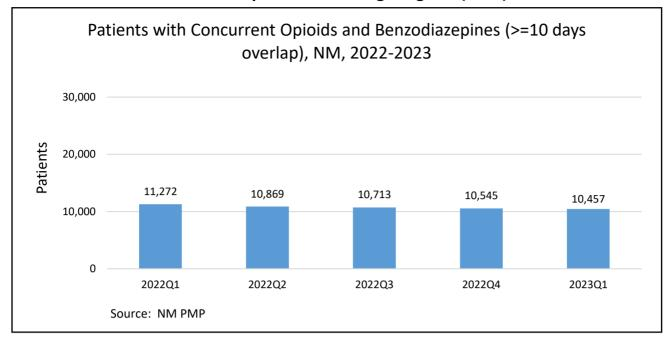
- 1. The Prescription Monitoring Program (PMP) operated by the NM Board of Pharmacy, which collects data on every controlled substance prescription filled in New Mexico.
- 2. New Mexico Medicaid in the Human Services Department, for data on methadone treatment paid by Medicaid, and for data on claims paid for naloxone prescriptions at pharmacies.
- 3. The State Opioid Treatment Authority in the Human Services Department for data on methadone treatment programs operating in New Mexico.
- 4. The NM Department of Health Syringe Services Program for data on naloxone distributed via syringe exchange sites.
- 5. The Behavioral Health Services Division in the Human Services Department for data on naloxone distributed through Office of Substance Abuse Prevention programs.

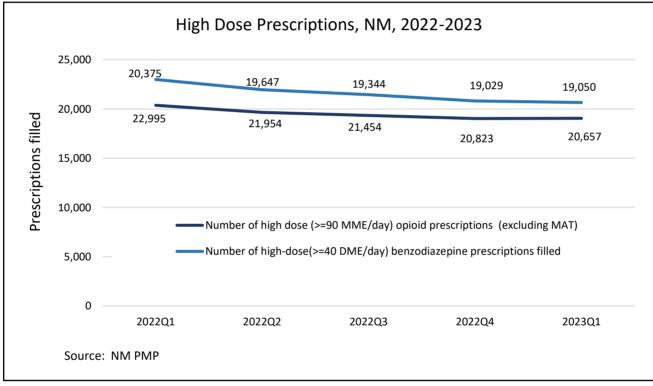
Reports for 2020 Q2 and after reflect a changed definition of medication assisted treatment (MAT). The older definition defined MAT as buprenorphine/naloxone combination products only. The new definition has been applied to all quarters included in this report and includes all buprenorphine products except a couple of types indicated for the treatment of pain. Because MAT products are usually high-dose prescriptions and are counted separately from other opioids, this change has an effect on many of the indicators in this report.

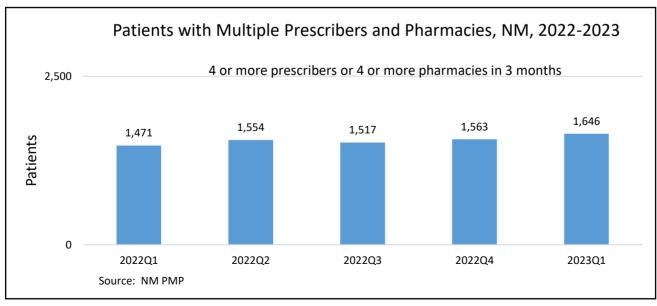
Prior to 2020 Q4, a number of controlled substances were excluded from the analyses that are the basis of this report. These included the barbiturates and some miscellaneous controlled substances (notably testosterone and pregabalin). The inclusion of these drugs increased the number of controlled substance patients and providers reported, and increased the number of patients with multiple providers or pharmacies. Most other indicators were not affected.











Totals

Year and Quarter	2022Q1	2022Q4	2023Q1	Quarterly % Change 2022Q4 vs 2023Q1	Quarterly % Change 2022Q1 vs 2023Q1
Total number of controlled substance patients	219,567	216,300	220,146	1.8%	0.3%
Number of patients receiving opioids (excluding MAT)	114,783	112,285	113,489	1.1%	-1.1%
Number of opioid prescriptions filled (excluding MAT)	242,648	233,260	237,609	1.9%	-2.1%
Number of MAT buprenorphine prescriptions filled	28,793	27,935	28,460	1.9%	-1.2%
Number of high dose (>=90 MME/day) opioid prescriptions (excluding MAT)	20,375	19,029	19,050	0.1%	-6.5%
Total MME of opioids filled - (excluding MAT)	172,332,425	162,433,449	161,518,359	-0.6%	-6.3%
Total MME/prescription-day	44	43	43	0.6%	-2.6%
Number of patients receiving benzodiazepines	68,633	64,652	65,978	2.1%	-3.9%
Number of benzodiazepine prescriptions filled	148,772	138,232	140,477	1.6%	-5.6%
Number of high-dose(>=40 DME/day) benzodiazepine prescriptions filled	22,995	20,823	20,657	-0.8%	-10.2%
Total DME of benzodiazepines filled	70,843,854	64,649,797	63,890,270	-1.2%	-9.8%
Total DME/patient	1,032	1,000	968	-3.2%	-6.2%

SOURCE OF DATA: NM Prescription Monitoring Program (PMP), NM Prescribers with at least 20 controlled substance patients

MAT = Medication assisted treatment - the use of buprenorphine products indicated for treatment of opioid use disorder. Excludes products indicated for the treatment of pain.

MME = Morphine Milligram Equivalent; reference at http://www.cdc.gov/drugoverdose/pdf/calculating_total_daily_dose-a.pdf

DME = Diazepam Milligram Equivalent; reference at http://archinte.jamanetwork.com/article.aspx?articleid=217249, 2004

Number of Patients with:

Year and Quarter	2022Q1	2022Q4	2023Q1	Quarterly % Change 2022Q4 vs 2023Q1	Quarterly % Change 2022Q1 vs 2023Q1
High dose opioids (>=90 MME/day) (excluding MAT)	7,586	7,139	7,051	-1.2%	
High dose benzodiazepines (>=40 DME/day)	10,193	9,236	9,236	0.0%	-9.4%
Opioids >=90 days and <90% of days in past 6 months (excluding MAT)	13,893	13,539	13,488	-0.4%	-2.9%
Opioids >=90% of days in past 6 months (excluding MAT)	25,102	23,978	23,561	-1.7%	-6.1%
Benzodiazepines >=90 days and <90% of days in past 6 months	16,190	15,178	15,135	-0.3%	-6.5%
Benzodiazepines >=90% of days in past 6 months	20,249	19,244	18,974	-1.4%	-6.3%
Overlapping prescriptions of opioids from different prescribers (>=10 days total overlap)	1,849	1,847	1,833	-0.8%	-0.9%
Overlapping prescriptions of benzodiazepines from different prescribers (>=10 days total overlap)	1,292	1,192	1,143	-4.1%	-11.5%
Concurrent opioid and benzodiazepines (>=10 days overlap)	11,272	10,545	10,457	-0.8%	-7.2%
High dose opioids (>=90 MME/day) plus benzodiazepines	1,630	1,503	1,469	-2.3%	-9.9%
Multiple prescribers and pharmacies: 4 or more prescribers or 4 or more pharmacies in 3 months	1,471	1,563	1,646	5.3%	11.9%
New Opioid Patients with at least 30 days of coverage in the past 3 months (excl MAT)	1,918	1,902	2,083	9.5%	8.6%
New Benzodiazepine Patients with at least 30 days of coverage in the past 3 months	3,117	2,769	2,876	3.9%	-7.7%

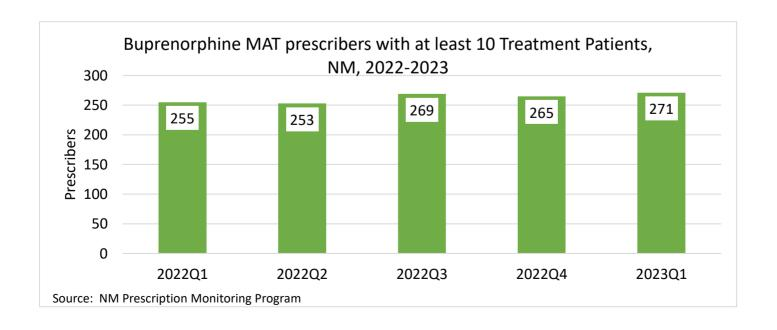
SOURCE OF DATA: NM Prescription Monitoring Program (PMP), NM Prescribers with at least 20 controlled substance patients

New Mexico Prescribers with at least 20 controlled substance patients:

14cW Wichico i rescribers with at reast 20 controlled	Jubstance	Patienter			
Year and Quarter	2022Q1	2022Q4	2023Q1	Quarterly % Change 2022Q4 vs 2023Q1	Quarterly % Change 2022Q1 vs 2023Q1
Total active controlled substance prescribers	3,042	3,022	3,103	2.7%	2.0%
Prescribers with at least 50% high dose of opioid prescriptions, excluding treatment prescribers	25	16	19	18.8%	-24.0%
Prescribers with at least 50% high dose of benzodiazepine prescriptions	86	77	79	2.6%	-8.1%
Prescribers with at least 25% of patients having concurrent opioids and benzodiazepines	2	-	-	#DIV/0!	-100.0%
Some PMP Use: Requested reports on at least 25% of patients estimated to require them	1,817	1,799	1,815	0.9%	-0.1%
Zero PMP Use: Requested no PMP reports on patients filling Controlled Substances	219	237	230	-3.0%	5.0%
Number of Patients with PMP reports requested by practitioners	421,518	432,088	460,739	6.6%	9.3%
% of Chronic opioid users with a PMP request in the past 3 months*	83.0%	83.3%	83.2%	-0.1%	0.2%
% of Chronic benzodiazepine users with a PMP request in the past 3 months*	61.8%	60.5%	60.8%	0.5%	-1.5%
% of New Opioid Patients with a PMP request in the past 3 months**	46.4%	45.0%	45.4%	0.8%	-2.3%
% of New Benzodiazepine Patients with a PMP request in the past 3 months**	47.7%	46.1%	46.0%	-0.2%	-3.6%

^{*}Chronic users are those with at least 90 days of coverage in six months.

SOURCE OF DATA: NM Prescription Monitoring Program (PMP), NM Prescribers with at least 20 controlled substance patients



^{**}New patients are those with more than 4 days of coverage in the quarter and none in the prior quarter.

II. Medication Assisted Treatment (buprenorphine and methadone) Measures

Year and Quarter	2022Q1	2022Q4	2023Q1	Quarterly % Change 2022Q4 vs 2023Q1	Quarterly % Change 2022Q1 vs 2023Q1
Buprenorphine MAT prescribers with at least 10 treatment patients	255	265	271	2.3%	6.3%
Buprenorphine MAT prescribers with 5 to 9 treatment patients	92	102	109	6.9%	18.5%
Buprenorphine MAT prescribers with 1 to 4 treatment patients	247	249	320	28.5%	29.6%
Buprenorphine MAT patients (>=10 days)	8,397	8,550	8,700	1.8%	3.6%
Buprenorphine MAT prescriptions filled	28,793	27,935	28,460	1.9%	-1.2%
Medicaid Methadone Treatment					
Number of distinct individuals with methadone claims paid by NM Medicaid	5,926	5,627	5,627	0.0%	-5.0%
Number of distinct NM Medicaid providers of methadone	14	13	13	0.0%	-7.1%

Methadone Treatment Programs by Survey Date	Mar 2022	Dec 2022	Mar 2023		
Number of Methadone Treatment Programs	21	21	21	0.0%	0.0%
Number of Methadone Treatment Patients in those Programs	7,269	7,130	6,326	-11.3%	-13.0%

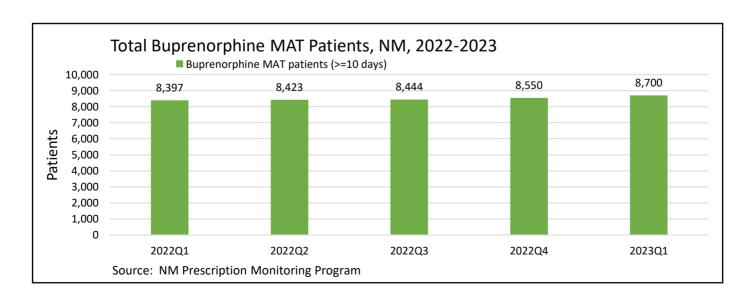
DATA Waivered provider data are as of the last month of the quarter After December 2022, the DATA waiver will no longer be needed to provide OUD treatement

Sources:

Buprenorphine MAT data: NM Prescription Monitoring Program

Methadone data: NM Human Services Department, State Opioid Treatment Authority; NM Medicaid

DATA Waivered providers: US DEA Diversion Control Division



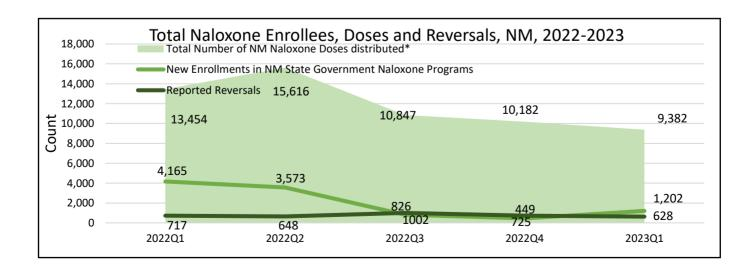
III. Naloxone Distribution and Usage Measures

Year and Quarter	2022Q1	2022Q4	2023Q1	Quarterly % Change 2022Q4 vs 2023Q1	Quarterly % Change 2022Q1 vs 2023Q1
New Enrollments in NM State Government Naloxone Programs	4,165	449	1,202	167.7%	-71.1%
Total Number of NM Naloxone Doses distributed*	13,454	10,182	9,382	-7.9%	-30.3%
Total Number of NM Reported Reversals**	717	725	628	-13.4%	-12.4%

Year and Quarter	2022Q1	2022Q4	2023Q1	Quarterly % Change 2022Q4 vs 2023Q1	Quarterly % Change 2022Q1 vs 2023Q1
Pharmacies Presenting Medicaid Naloxone Claims+	238	237	206	-13.1%	-13.4%
Number of Medicaid Naloxone Claims Processed	4,767	4,702	4,590	-2.4%	-3.7%

^{*}Some naloxone doses were given to organizations and may not have been distributed in that quarter.

Sources: NM DOH Programs; NM HSD/BHSD Programs; NM Medicaid



^{**}Reported Reversals are not necessarily individual level data, as one person could have overdosed and been reversed more than once. Data on reversals are combined across several agencies and programs, and the definition of a reversal may vary.

⁺An outpatient pharmacy could present claims in more than one quarter. The total number was obtained by counting each pharmacy once. There were 286 outpatient Pharmacies with a NM address in 2019 according to the Board of Pharmacy.