

New Mexico Department of Health 2015 Weekly Infectious Disease Report Week 39 September 27, 2015 - October 3, 2015

This report is prepared by the Infectious Disease Epidemiology Bureau (IDEB) for notifiable infectious diseases reported through the New Mexico Electronic Disease Surveillance Systems (NM-EDSS). NM-EDSS is a web-based system used by public health staff throughout the state to track investigations of suspected, probable and confirmed cases of notifiable infectious diseases. Data for the current year are provisional and subject to change upon the completion of ongoing disease investigations. Data for prior years are also subject to minor revisions due to corrections or identification of historical cases. Questions regarding the content of this report should be referred to the IDEB Surveillance Team at 505-827-0006.

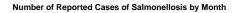
Sexually Transmitted Diseases, Tuberculosis and HIV/AIDS data are currently reported through other systems. For information on these diseases, contact the responsible programs directly: Sexually Transmitted Diseases, 505-476-3611, Tuberculosis, 505-827-2500, HIV/AIDS, 505-476-3515.

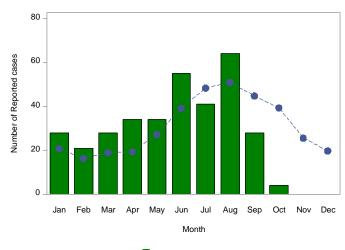
Monthly Trends for Selected Notifiable Infectious Diseases As of October 3, 2015

Includes probable and confirmed cases only.

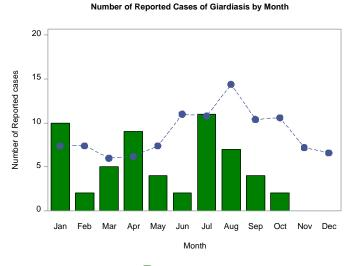
Data for the current year are provisional and may change significantly upon the completion of ongoing investigations. Data for prior years are also subject to minor revisions due to corrections or identification of historical cases.

Number of Reported Cases of Campylobacteriosis by Month



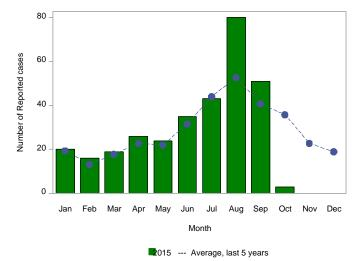


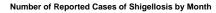
2015 --- Average, last 5 years

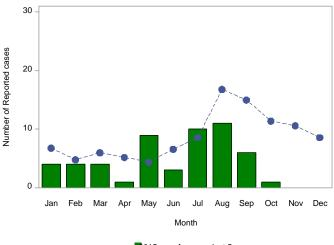


2015 --- Average, last 5 years

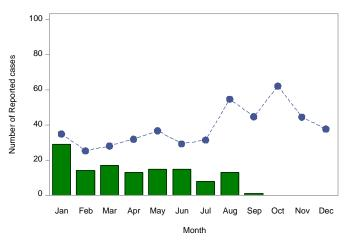
Number of Reported Cases of Pertussis by Month



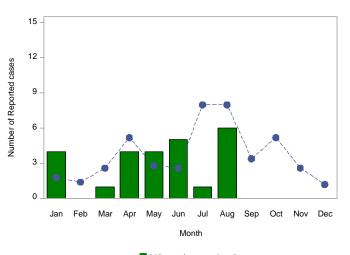








Number of Reported Cases of Shiga toxin-producing E. coli by Month



2015 --- Average, last 5 years

■2015 --- Average, last 5 years

NMDOH Weekly Infectious Disease Report, Page 2 of 4 Infectious Disease Epidemiology Bureau, 1190 St. Francis Drive, N-1350, Santa Fe, NM 87505, Phone: (505) 827-0006, Fax: (505) 827-0013

Summary of Notifiable Infectious Diseases Reported to the New Mexico Electronic Disease Surveillance System (NM-EDSS) As of October 3, 2015

Includes probable and confirmed cases only. Data for the current year are provisional and may change significantly upon the completion of ongoing investigations. Data for prior years are also subject to minor revisions due to corrections or identification of historical cases.

Condition	This week	5-year weekly average	Week diff	Last 4 weeks	5-year 4-week average	Last 4 weeks diff	YTD 2015	5-year YTD average	YTD diff	Total 2014	Total 2013
Amebiasis	0	0	0	0	0	0	3	0	3	0	1
Botulism, foodborne	0	0	0	0	0	0	2	0	2	0	0
Botulism, infant	0	0	0	0	0	0	1	1	0	1	3
Botulism, wound	0	0	0	0	0	0	0	0	0	1	0
Brucellosis	0	0	0	0	0	0	0	0	0	0	0
Campylobacteriosis	11	10	1	31	42	-11	336	285	51	376	343
Chikungunya	0	0	0	0	0	0	0	0	0	2	0
Cholera	1	0	1	1	0	1	1	0	1	0	0
Coccidioidomycosis	0	1	-1	0	4	-4	15	38	-23	40	34
Colorado tick fever	0	0	0	0	0	0	0	0	0	0	0
Cryptosporidiosis	0	2	-2	7	7	0	39	83	-44	86	49
Cyclosporiasis	0	0	0	0	0	0	2	0	2	0	0
Cysticercosis (Taenia solium)	0	0	0	0	0	0	1	1	0	2	2
Dengue Fever	0	0	0	0	0	0	0	1	-1	0	0
Ehrlichiosis, chaffeensis	0	0	0	0	0	0	0	0	0	0	0
Giardiasis	3	3	0	4	10	-6	55	82	-27	101	100
Group A Streptococcus, invasive	0	2	-2	8	6	2	107	106	1	179	138
Group B Streptococcus, invasive	2	4	-2	12	16	-4	174	161	13	202	231
Haemophilus influenzae, invasive	0	1	-1	3	3	0	43	35	8	50	48
Hansen disease (Leprosy)	0	0	0	0	0	0	0	0	0	0	0
Hantavirus pulmonary syndrome	0	0	0	0	0	0	1	2	-1	6	3
Hemolytic uremic synd,postdiarrheal	0	0	0	0	0	0	0	1	-1	0	3
Hepatitis A, acute	0	0	0	0	1	-1	5	9	-4	8	21
Hepatitis B Viral Infection, Perinatal	0	0	0	0	0	0	0	0	0	0	0
Hepatitis B virus infection, Chronic	1	3	-2	9	11	-2	84	96	-12	120	119
Hepatitis B, acute	0	0	0	0	1	-1	1	3	-2	2	3
Hepatitis C Virus Infection, chronic or resolved*	2	51	-49	6	188	-182	2207	1818	389	2560	890
Hepatitis C, acute	0	0	0	0	1	-1	9	13	-4	16	14
Hepatitis E, acute	0	0	0	0	0	0	0	0	0	0	0
Legionellosis	0	0	0	1	1	0	9	7	2	8	11
Listeriosis	0	0	0	0	1	-1	2	5	-3	9	4
Lyme disease	0	0	0	0	0	0	0	4	-4	0	6
Malaria	0	0	0	0	0	0	2	2	0	3	1
Measles (Rubeola)	0	0	0	0	0	0	0	1	-1	1	0
Mumps	0	0	0	0	0	0	1	0	1	2	1
Necrotizing Fasciitis	0	0	0	0	1	-1	11	8	3	14	24

*Data are affected by significant reporting delays

NMDOH Weekly Infectious Disease Report, Page 3 of 4 Infectious Disease Epidemiology Bureau, 1190 St. Francis Drive, N-1350, Santa Fe, NM 87505, Phone: (505) 827-0006, Fax: (505) 827-0013

Summary of Notifiable Infectious Diseases Reported to the New Mexico Electronic Disease Surveillance System (NM-EDSS) As of October 3, 2015

Includes probable and confirmed cases only. Data for the current year are provisional and may change significantly upon the completion of ongoing investigations. Data for prior years are also subject to minor revisions due to corrections or identification of historical cases.

Condition	This week	5-year weekly average	Week diff	Last 4 weeks	5-year 4-week average	Last 4 weeks diff	YTD 2015	5-year YTD average	YTD diff	Total 2014	Total 2013
Neisseria meningitidis, invasive (Mening. disease)	0	0	0	0	0	0	1	2	-1	2	2
Pertussis	1	12	-11	2	44	-42	122	319	-197	370	621
Plague	0	0	0	1	0	1	4	2	2	2	4
Q fever	0	0	0	0	0	0	0	2	-2	2	2
Rabies, animal	0	0	0	2	2	0	9	17	-8	12	11
Relapsing Fever (tick-borne)	0	0	0	0	0	0	0	0	0	1	0
Rubella	0	0	0	0	0	0	0	0	0	0	1
Salmonellosis	5	10	-5	37	39	-2	320	264	56	332	356
Shiga toxin-producing Escherichia coli (STEC)	0	1	-1	0	3	-3	25	36	-11	47	31
Shigellosis	1	3	-2	6	14	-8	53	73	-20	64	61
Spotted Fever Rickettsiosis	0	0	0	0	1	-1	2	2	0	2	4
Strep pneumoniae, invasive	1	3	-2	8	12	-4	205	230	-25	299	328
Streptococcal toxic-shock syndrome	0	0	0	0	0	0	0	0	0	0	0
Tetanus	0	0	0	0	0	0	0	0	0	0	1
Tularemia, Human	0	0	0	0	1	-1	8	3	5	5	4
Typhoid fever (Salmonella typhi)	0	0	0	0	0	0	0	0	0	1	1
Varicella (Chickenpox)	0	1	-1	4	6	-2	37	65	-28	75	67
Vibrio parahaemolyticus	0	0	0	0	0	0	0	1	-1	1	0
Vibrio spp., non-toxigenic, other or unspecified	0	0	0	0	0	0	0	0	0	0	3
Vibrio vulnificus infection	0	0	0	0	0	0	0	0	0	0	0
West Nile virus neuroinvasive disease	0	1	-1	0	7	-7	6	17	-11	19	23
West Nile virus non-neuroinvasive disease	0	1	-1	0	4	-4	2	9	-7	5	15
Yersiniosis	0	0	0	0	0	0	2	1	1	1	2