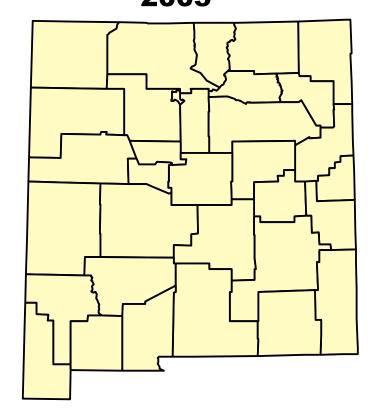
New Mexico Waterborne Disease Surveillance Project Annual Report 2005



Prepared by Judith Espinoza

Environmental Health Epidemiology Bureau

JPA # 03/667/JPA/006

December 2006



NEW MEXICO WATERBORNE DISEASE SURVEILLANCE PROJECT ANNUAL REPORT, 2005

INTRODUCTION	3
Purpose	3
BACKGROUND	
METHODS	4
RESULTS	5
CALLS	5
Figure 1. Water-related Calls by Type, New Mexico, 2005	
CHEMICAL MAXIMUM CONTAMINANT LEVEL (MCL) VIOLATIONS	6
NITRATE	
Figure 2. Number of Nitrate Violations for 2001-2005Figure 3. Number of Nitrate Violation (by County), New Mexico, 2001 - 2005	
BIOLOGICAL CONTAMINATION OF WATER SYSTEMS	8
Figure 4. Map of Water Advisories by County, New Mexico,	
Counties with Water Advisories	
CASES OF POTENTIAL WATERBORNE DISEASE	
Table 2. Diseases Estimated NOT to be Foodborne, New Mexico, 2005	Hygiene, NM, 2001-
2005 Trends in selected enteric diseases	
Campylobacteriosis	
Cryptosporidiosis	
Enterohemorrhagic Escherichia coli infections	
Giardiasis	
Hepatitis A	
Salmonellosis	
DISCUSSION	
LIMITATIONS	16
CONCLUSION	
RECOMMENDATIONS	
REFERENCES	
APPENDIX 1,	19
DEFINITION OF TERMS	
COMMUNICATION PROTOCOL	
NEW MEXICO DEPARTMENT OF HEALTH	
NEW MEXICO ENVIRONMENT DEPARTMENT	28
APPENDIX 2,	29
NOTIFIABLE CONDITIONS LIST	
APPENDIX 3,	32
DISEASE SPECIFIC CHARTS AND MAPS	32
All Potential WBD New Mexico, 2005	

INTRODUCTION

Pursuant to contract 03/667/JPA/006, staff of the Environmental Health Epidemiology Bureau of the Epidemiology and Response Division continued work on items 1-12 of Article B "Implementation of Project" during the calendar year 2005. The US EPA has approved these activities in the Drinking Water State Revolving Fund Workplan, the State Programs Management Element, Objective 4. This report discusses the work performed to meet the approved activities set forth in Objective 4 and more specifically Activity 4 of Objective 4.

Purpose

The New Mexico Environment Department (NMED) and the New Mexico Department of Health (NMDOH) work together to ensure safe drinking water in New Mexico. The two specific bureaus within these agencies that ensure the safety of public drinking water are the Drinking Water Bureau (DWB) at NMED and the Environmental Health Epidemiology Bureau (EHEB) at NMDOH. These two agencies act as a team to prevent occurrence of waterborne diseases from public drinking water sources by; monitoring for potential waterborne diseases and water quality, and by notifying and educating the public about potential drinking water problems.

Background

Since 2000, EHEB maintains a waterborne disease surveillance project (WDSP). This project currently includes two parasitic agents (*Cryptosporidium sp. & Giardia sp.*), four bacterial agents (*Campylobacter sp.*, enterohemorrhagic *Escherichia coli, Salmonella and Shigella sp.*), and one viral agent (Hepatitis A). All of the identified pathogens are "notifiable conditions" and are reportable by law to NMDOH. Salmonella was added to the surveillance plan in 2005 as per the recommendation in the 2004 report.

This report encompasses year five activities of the WDSP for the calendar year 2005. Weekly monitoring of reported cases of each disease is a priority. The EHEB works

closely with the Infectious Disease Bureau at NMDOH and the NMED Drinking Water Bureau, with following up of potential cases. In addition, the EHEB systematically takes public calls and inquires on environmental health issues.

New Mexico has adopted all federal drinking water regulations established by the *Safe Drinking Water Act* as state regulations. The Environmental Protection Agency sets standards for approximately 90 contaminants in drinking water that require New Mexico public water systems to monitor for 16 inorganic chemicals (non-

Types of Public Water Systems:

Community water system: serves at least 15 service connections used by year-round residents or regularly serves at least 25 year-round residents.

Non-transient non-community water system: serves at least 25 persons for more than 6 months per year, including but not limited to schools and factories.

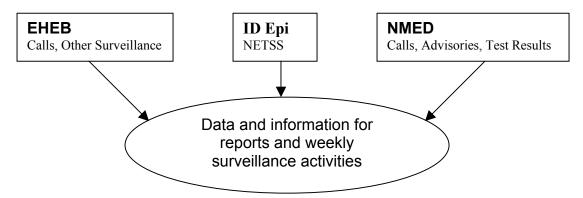
Non-community water system: serves 25 or more persons who are not residents year-round (e.g. restaurants, rest areas, gas stations) or seasonal facilities (e.g. children's camps or recreational camping facilities).

Definitions: 20 NMAC 7.10.

transient, non-community systems monitor fourteen), 30 synthetic organic contaminants and 21 volatile organic contaminants. In addition, levels for gross alpha, beta radiation and radium-226 and radium-228 and uranium are monitored. Results of these analyses are reported to the NMED's DWB. Microbiological violations constitute the most common drinking water violations in the state, which represent threats of public health. In order to improve the public health of New Mexicans, NMDOH and NMED continue to work on ways to collaborate to provide public education and information on any of these contaminants that consistently exceed drinking water standards.

METHODS

Information was compiled through a number of different sources. An EHEB incident database, the infectious disease database (National Electronic Telecommunications System for Surveillance - NETSS) and additional information from NMED were all mechanisms used to track potential and actual, exposures and diseases in New Mexico. In addition, water quality data was compared with disease reports and calls to identify any suspected waterborne disease cases.



The EHEB incident database was developed to track calls and emails received by the EHEB. Caller type, location, major/minor call topics, and other specific information are some variables collected in the database. EHEB staff rotated taking all environmental health calls on a given day; however, all water related calls are sent to the Environmental Waterborne Disease Epidemiologist for review.

The state of New Mexico conducts ongoing surveillance for notifiable conditions. Notifiable conditions are a list of diseases or organisms that are required to be reported to the state of New Mexico for surveillance purposes (Appendix 2). Laboratories and health care providers report notifiable conditions to the Epidemiology and Response Division. State surveillance staff then informs the local public health office of the reportable condition case; local public health nurses use a standard enteric disease report form to document the investigation of enteric disease cases. The Epidemiology and Response Division receives the completed forms, reviews, and enters them into the National Electronic Telecommunications System for Surveillance (NETSS) to the Centers for Disease Control and Prevention (CDC). When necessary, the EHEB calls upon the Infectious Disease Epidemiology Bureau for assistance with possible

waterborne disease-related illness reports. Assistance may be followed-up by telephone calls and additional information gathering.

EHEB and the NMED Drinking Water Bureau follow a communication protocol specified in their JPA. Both agencies annually reviewed and updated this protocol as needed (Appendix 1). As specified in this protocol, NMED relays information regarding water system violations or refers concerned members of the public to EHEB. In turn, the EHEB relays information regarding waterborne disease cases and outbreaks or other potential water related public health issues to NMED. In addition, EHEB is responsible for notifying local public health offices when NMED issues drinking water advisories.

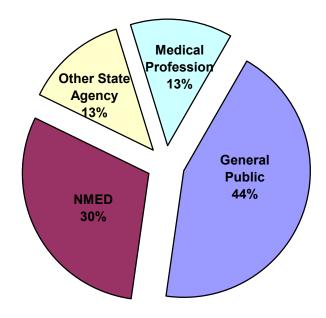
RESULTS

Calls

In 2005, there were 46 water-related calls entered into the "Incident Database." As for the type of caller, the general public was responsible for the majority of the calls (44%) followed by NMED with 30% of the calls. Figure 1, shows calls by caller type during 2005.

Figure 1. Water-related Calls by Type, New Mexico, 2005

New Mexico Water-related Calls by Type For 2005 Total Calls=46



Chemical Maximum Contaminant Level (MCL) Violations

The "Maximum contaminant level" or "MCL" means the maximum permissible level of a contaminant in water that is delivered to any user of a public water system. The Safe Drinking Water Act (SDWA) regulates MCLs for public drinking water. A Nitrate, Nitrite and Total Coliform MCL exceedence requires an acute response.

Nitrate

Nitrate is an inorganic chemical ion made up of nitrogen and oxygen that can cause serious health effects in certain populations. Some of New Mexico's water systems have a history of violating the Nitrate MCL, which can produce potential adverse health effects such as a life-threatening condition known as "a blue baby syndrome" (or methemoglobinemia). The syndrome called methemoglobinemia occurs when the ingested nitrate interferes with the ability of blood to carry oxygen to the body tissues, which need a constant supply of oxygen to survive. This is a particular problem in infants, pregnant women, or the elderly, because of body chemistry. There were no reported cases of methemoglobinemia from 2002 through 2005, however it was not a reportable condition during 2001-2005. As of June 30, 2006, infant methemoglobinemia and other suspected environmentally-induced health conditions were added to the notifiable conditions list. This step will help enhance surveillance efforts.

There was a steady decline in Nitrate MCL violations since 2002 (figure 2) and a marked improvement of most of the water systems that had more than three nitrate MCL exceedences from 2001 through 2005 (table 1).

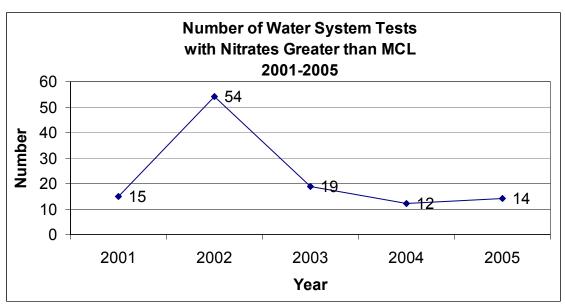


Figure 2. Number of Nitrate Violations for 2001-2005

^{*}Data provided by NMED 2006, any water system with more than one MCL exceedance on a particular day was only counted once. This accounts for the number discrepancy from the 2004 annual report.

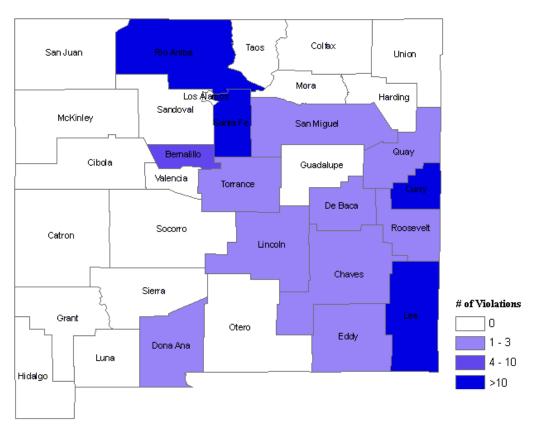
Table 1. Systems with more than 3* nitrate MCL violations from 2001-2005

WSS Code	Year			Total		
	2001	2002	2003	2004	2005	
NM3503621	2	6	3	0	0	11
NM3510701	0	0	0	0	6	6
NM3521613	0	0	1	0	2	3
NM3553405	0	3	3	0	0	6
NM3556821	3	1	0	0	0	4
NM3575530	0	0	0	2	2	4
NM3581726	1	2	3	2	0	8
NM3590530	0	0	2	1	0	3
NM3592708	0	2	0	2	3	7
NM3594426	0	0	0	0	6	6
NM3596013	0	2	3	0	0	5
NM3598501	2	6	1	1	3	13

^{*}Not all in the same year.

An analysis of the NMED DWB's database indicated that for 2001 - 2005, 14 (42%) of the 33 counties in New Mexico had one or more public water systems that violated the MCL for nitrate. Figure 3, illustrates which counties had the highest number of water systems with nitrate violations during the 5-year period. Rio Arriba, Santa Fe, Curry, and Lee counties all had more than 10 nitrate violates during this period and Lee county, in southeastern New Mexico, had the highest percentage of water systems violating the MCL.

Figure 3. Number of Nitrate Violation (by County), New Mexico, 2001 - 2005



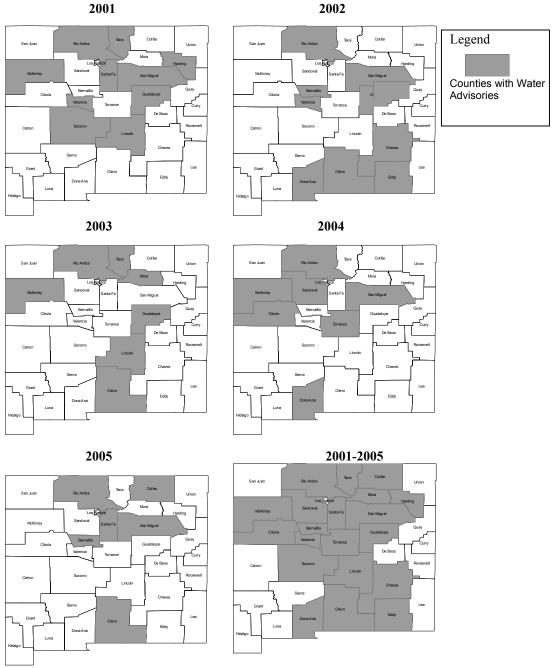
Biological Contamination of Water Systems

Drinking water systems are sampled on a routine basis for total coliforms (TCs) to assure compliance with federal drinking water standards. Total coliforms are a group of bacterial organisms that are present in the natural environment. If a water system tests positive for TC, further testing is performed to determine the absence or presence of fecal coliform (FC) or *E. coli*, one of the fecal coliform organisms. FCs are organisms that are present in gastrointestinal systems or intestinal systems of all warm-blooded animals; most are not dangerous to humans, however, some may cause adverse health effects. Fecal coliforms are also used as an indicator organism to detect possible fecal contamination, because fecal coliforms occur naturally in animal intestines. Contamination may indicate that other disease-causing organisms spread through feces (bacteria, parasites, and viruses) could be present in the water.

When fecal contamination is identified in a system, confirmatory samples are taken immediately to rule out sampling or other errors. If the confirmatory samples show fecal contamination, NMED issues an acute violation and confers with NMDOH to decide whether to issue a "Boil Water Advisory." Figure 4 maps the "Boil Water Advisories by year and county. A situation in which an advisory might not be issued is when the water source is not being used as drinking water. Upon issuance, NMDOH notifies district public health offices to be on alert for cases of gastrointestinal illness and are provided with educational material for the public. Water system consumers are notified by the water system through an interagency press release or individual notification.

The pattern of "Boil Water Advisories" during the five year period appears random. However, Rio Arriba County has had an advisory each year (figure 4).

Figure 4. Map of Water Advisories by County, New Mexico,



Cases of Potential Waterborne Disease

There were no confirmed disease incidents related to public drinking water systems in 2005; although data were collected on potential waterborne disease events to ensure that no waterborne outbreaks were missed. However, absolute confirmation of disease etiology is difficult, as it involves a timely stool sample and water sample, and a laboratory comparison of organisms identified in each. Often, diseases are not reported to the Emergency and Response Division until many days or weeks after symptom

onset, which makes sample collection problematic. In 2005, there were 909 potential waterborne disease cases reported of the selected seven notifiable conditions (figure 5).

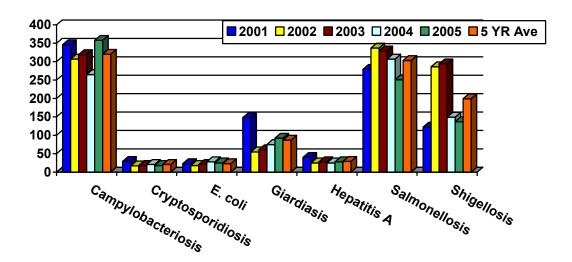


Figure 5. Annual Number of Potential Waterborne Cases by Disease

Because Salmonellosis was not included in 2004, there were 663 only potential waterborne cases but when Salmonellosis is include to the 2004 number there were 879 cases demonstrating a general consistency in the number of potential waterborne cases between in the past 5 years (figure 6)

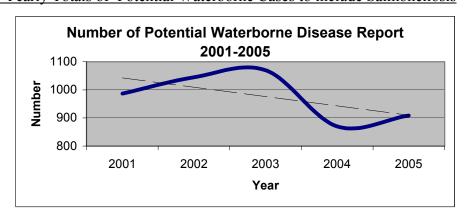


Figure 6. Yearly Totals of Potential Waterborne Cases to include Salmonellosis

Based on estimates by the US Centers for Disease Control & Prevention, nearly two thirds of the 909 reported cases are probably foodborne (Mead et al, 2000). Table 2 indicates the counts of each disease that are **not** likely to be foodborne. Because the actual foodborne cases could not be separated from the others, all reported cases of the selected diseases were used in the analysis.

Table 2. Diseases Estimated NOT to be Foodborne, New Mexico, 2005

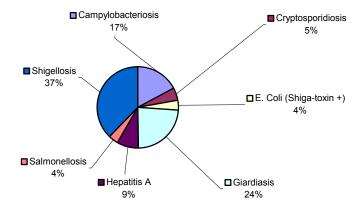
	2005	% Estimated	% Estimated	Estimated #
Disease	Reported	to be	to be	waterborne
	NM Cases	Foodborne*	waterborne	or other
			or other**	etiology**
Campylobacteriosis	258	80	20	52
Cryptosporidiosis	18	10	90	16
E. coli (O157:H7 & TX+)	25	85	15	4
Giardiasis	92	10	90	83
Hepatitis A	28	5	95 [‡]	27
Salmonella	251	95	5	13
Shigellosis	144	20	80^{T}	115
Total	909			309

^{*}Estimated percents from Mead, et al, (2000). Food-related illness and death in the United States, <u>Emerging Infectious Diseases</u>, 5 (5).

Figure 7, illustrates a chart of illnesses reported in years 2001 through 2005 that are estimated to be related to water, sanitation and hygiene. Like the previous year, Shigellosis represents the highest percentage. Transmission is mainly from person-to-person contact so poor hygiene may be a reason for this high percentage. Giardiasis, which is more commonly related to contaminated water ingestion, makes up 24% of this five-year sample.

Figure 7. Percentage of Reported Illnesses Estimated to be due to Water, Sanitation, and Personal Hygiene, NM, 2001-2005





^{**}Other etiology could include person-to-person or animal-to-person

 $^{^{}T}$ Hepatitis A and Shigella organisms are more often spread from person-to-person than through water.

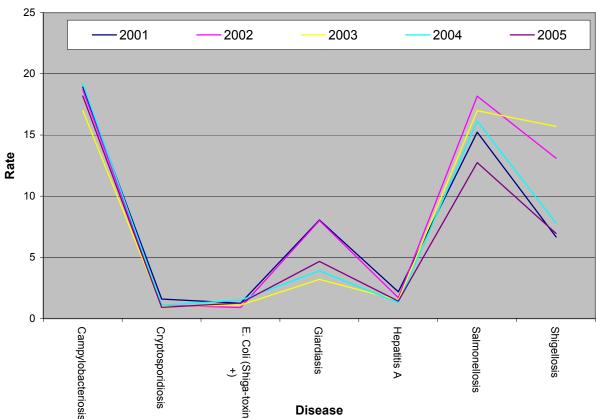
Analysis of infectious disease NETSS data was performed for each of the selected potential waterborne disease on a weekly basis. The weekly data were compared with, a baseline rate. The baseline was calculated by taking the average weekly rate for 13 years. Each time the weekly rate exceeded one standard deviation above the average rate, a line list which includes the case's city of residence and street address was run for that week and surrounding two weeks to determine if there was any unrecognized spatial clustering of disease. With the help of the Infectious Disease Epidemiology Bureau, enteric disease report forms were reviewed to see if there was any evidence of waterborne transmission. The surveillance charts for each disease are included in Appendix 3.

Maps were produced to analyze the spatial distribution of potential water-related disease cases throughout New Mexico (See appendix 3 for disease-specific maps).

Due to delays in the availability of national data and other states' different reporting methods, it is impractical to compare New Mexico's 2005 rates to national rates. However, it is useful to compare New Mexico's 2005 rates with New Mexico's past rates (Figure 8).

Figure 8. NM Disease Rates per 100,000, 2001-2005

NM Rates per 100,000 persons, 2001-2005



Trends in selected enteric diseases

Seven enteric diseases were selected for surveillance of waterborne illness. There were 909 reported cases of the selected potential waterborne diseases; however, there was no evidence that any of these cases were related to a public water system. Initial information such as gender, age, onset date, and address was collected for most cases. In addition, supplemental information was collected via the "Enteric Disease Report Form." This form included information on water supply, recreational water exposure, sewage exposure, various types of high-risk food exposure, travel history, and daycare exposure. Unfortunately, over 40% of these responses were marked "unknown."

The reported cases for all the diseases combined were distributed statewide, with the highest frequency of elevated reported disease rates in Curry, De Baca, Harding, McKinley, and Socorro Counties (Appendix 3). As is often the case with enteric disease, rates were highest for children under 5 years of age and most of the reporting onsets occurred during summer months (June, July, and August). Appendix 3 contains charts and maps that graphically represent case characteristics and potential risk factors. The highest numbers of reported cases were for Campylobacteriosis and they are significantly driving these numbers.

Campylobacteriosis

This bacterial disease is one of the most frequently reported causes of gastroenteritis in the US and in the world. The organism is often found in the gastrointestinal tracts of a wide range of birds (especially poultry) and animals, and can frequently be isolated from surface water (Hunter, 1997). Eating undercooked chicken or contact with farm animals are important risk factors for *campylobacter* infection. The incubation period (the amount of time from ingestion of the organism to symptom onset) is approximately two to five days.

In 2005, Campylobacter enteritis was the most frequently reported disease of the seven selected potential waterborne diseases for New Mexico with 358 reported cases. This is strikingly consistent over the past several years. Forty-one percent of cases reported onset during summer months (mostly in July and August); 23% reported onset during the fall.

Although the weekly rate exceeded the 1 standard deviation twice this year, the cases were sporadically reported throughout the state indicating no unusual spatial clustering of disease that would indicate water system involvement.

Cryptosporidiosis

The organism responsible for this disease is a parasite. This organism is especially resistant to chlorine disinfection, and thus is a potential problem in both surface and recreational waters and in groundwater systems that may have experienced sewage contamination or infiltration of surface water. Cryptosporidium has a variable incubation period, ranging from two to twenty-eight days, but it is typically about a week between infection and illness. The most common symptom is watery diarrhea but some people can be asymptomatic.

There were 18 reported cases of cryptosporidiosis in New Mexico during 2005. Due to the small number of cases, generalizations and associations of possible causes are problematic.

Children under five years old had the highest rates of cryptosporidiosis. Of all the reported cases, most were from Curry County. However, most of the test results were determined to be false positives due to laboratory testing error. NMHOD is working with this laboratory to improve testing accuracy. The ages in this group ranged from 1 to 80 but were mostly in children less than 5 years old and were slightly more distributed in males then in females. For 8 (44%) of these cases the water system was unknown and there was nothing that links these cases to a public drinking water system. Long incubation periods for this organism can lead to difficulties in pinpointing risk factors.

Enterohemorrhagic Escherichia coli infections

Enterohemorrhagic *E. coli* was first identified in 1982 and became a nationally reportable disease in 1993; the most commonly reported serotype is E. coli O157:H7. This type of *E. coli* produces a Shiga toxin that can cause severe damage to the lining of the intestine, and complications can result in serious kidney damage (Hemolytic Uremic Syndrome – HUS). The incubation period ranges from two to eight days. Infection with this organism is most commonly associated with the ingestion of undercooked beef and other foods contaminated by cattle feces. However, waterborne transmission has also been documented. Contamination of a municipal water system in Walkerton, Ontario, Canada resulted in several deaths and significant illness in a small community. A report by the US Food and Drug Administration indicated that in the Pacific Northwest, *E. coli* O157:H7 was suspected to be second only to Salmonella as a cause of bacterial diarrhea, and mild infection was thought to be vastly under-reported (FDA, 2001).

There were 25 reported cases of enterohemorrhagic E. coli infection in New Mexico in 2005, 12 of which were attributable to *E.coli* O157:H7. Again, due to the small number of cases, generalizations are problematic. However, 53 percent of the cases were in males and summer was the season with the greatest onset of disease. Typically, more disease is seen in the fall. Risk factor information was available for less than half of the cases. While this family of organisms is frequently associated with undercooked food, none of the high-risk food variables (e.g., eating undercooked meat) seemed to play a role in the New Mexico cases.

Giardiasis

Giardia lamblia is a protozoa that is the most frequently identified cause of non-bacterial diarrhea in North America. It survives in the environment as a cyst, and is more resistant than most other waterborne pathogens (except Cryptosporidium) to chemical disinfection. Giardia lamblia infects a wide range of birds, amphibians, and other animals in nature, and is frequently found in surface water as a result of animal fecal contamination (especially beavers). The incubation period can be lengthy, ranging from three to twenty-five days.

There were 92 reported cases of giardiasis in New Mexico in 2005. The greatest numbers of cases were reported in fall. More disease was reported for ages 1-4 years

old. Risk factor information was unknown in only about 1/3 of the cases. Also, about 11% of the cases, reported swimming in some type of recreational water (i.e., swimming pool, reservoir, lake, river) or reported traveling preceding their illness.

Hepatitis A

Hepatitis A is a viral organism that can result in the following symptoms: fever, malaise, nausea, anorexia, and abdominal discomfort, followed by jaundice. Hepatitis A has a long incubation period (between 10-50 days, with an average of 30 days), making it difficult to determine water or foodborne etiology. The FDA estimated that in 1988, 7.3% of cases (nationally) were foodborne or waterborne, however direct contact (fecal-oral) was the most common route of infection. A targeted immunization program begun in 1996 and has been instrumental in reducing morbidity due to Hepatitis A in New Mexico.

Because of the long incubation period, additional food-related risk factor information was not analyzed for the 28 reported cases. There was no information recorded about international travel and most cases were missing residential water source, recreational water exposure and potential sewage exposure.

Salmonellosis

Salmonella sp. is found worldwide. It is classified as a foodborne disease but can be found in water contaminated with fecal material or other animal waste. Most people infected with Salmonella develop diarrhea, fever and abdominal craps 12 to 72 hours after exposure. Illness usually lasts 4 to 7 days and most people recover without treatment.

Salmonellosis was the second most commonly reported disease under surveillance in this program. In 2005, there were 251 reported cases of salmonellosis. Cases occurred year-round with more cases reporting onset during the summer. Incidence was highest for young children, especially under 1 years old. This is possible due to more infants are being tested than actual disease cases because older individuals may not see a medical provider who would order testing.

Shigellosis

Shigella sp. is a bacterium that almost exclusively infects humans (other primates may be infected), and infections with some species can result in death. The species endemic in developed countries (*S. sonnei* and *S. flexneri*) typically produce milder symptoms (in those with adequate immune response) than Shigella dysenariae, the species more common in developing countries. Shigellosis (bacillary dysentery) is mainly spread from person to person by direct contact (the fecal-oral route), but can occur through direct fecal contamination of water and food sources. The infectious dose is small, between 10 and 100 organisms, and the incubation period is relatively short (12 to 26 hours). Because this organism frequently causes bloody diarrhea, Mead et al. (1999) estimate that treatment is more often sought for shigellosis than other diarrheal illnesses, and is therefore more likely to be reported to health authorities.

In 2005, there were 137 reported cases of shigellosis in New Mexico. The incident rate for Shigellosis has remained fairly consistent since 1996. Of all the cases, children less

than 5 years old had the highest rates, followed by 5 to 14 year olds. Spatially, the highest disease rates were in Dona Ana, Curry, Luna, Santa Fe, and McKinley counties.

DISCUSSION

2005 was the fifth complete year of the waterborne disease surveillance project. Currently, this system is a tracking system for enteric disease, of multiple and frequently unknown etiology. Utilization and fine-tuning of the databases and protocols will allow for the implementation of a surveillance system that has the potential to differentiate waterborne disease from diseases of other etiology. With the additional information provided by this system and by future surveillance systems such as NM-EDSS (New Mexico Electronic Disease Surveillance System) implemented in 2006, NMDOH is moving towards better differentiation of disease etiology.

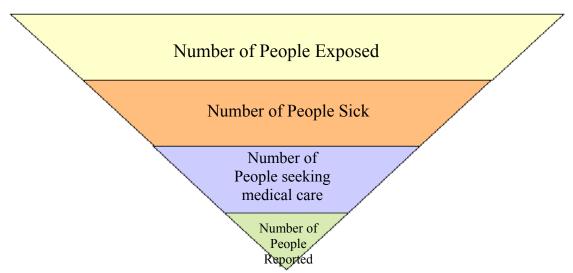
Limitations

Generalizations are problematic for disease with low case counts (such as cryptosporidiosis, enterohemorrhagic *Escherichia coli* infections, and Hepatitis A) and there are some limitations in using reported enteric disease as a surveillance system for waterborne disease. These limitations including source determination, timeliness of reporting, recall bias, and reporting bias. However, this is the best surveillance system available. Other systems, such as, over- the-counter (OTC) and sydromic surveillance systems are not available and have shown to be impractical for New Mexico.

Source determination is difficult for some diseases, especially those with relatively long incubation periods. To be a confirmed waterborne disease, the potential source must be identified in time to test it for the organism in question. In addition, most of the selected enteric illnesses can not only be transmitted by water but also via person-to-person, food, or animal transmission.

Timeliness of reporting is a limitation because some disease reports are not brought to the public health practitioners' attention until after many days or weeks of symptoms. After such a delay, it is difficult for most people to recall food and activity histories for events that happened many weeks in the past. However, if there was a boil water advisory or a boil water order issued, the public health practitioners for that area would have been alerted to look for waterborne diseases.

Another reporting bias issue might occur because certain infections are more likely to be reported than others; also, specific populations may be more likely to be tested, for example those with HIV/AIDs, or other immune-suppressing disorders. In addition, an otherwise healthy person may be diagnosed based on clinical symptoms rather than a confirmatory test, and therefore, never reported because traditionally, laboratories, not providers, report most cases. Furthermore, most people don't seek medical care for diarrheal illness, preferring to self-medicate with over-the-counter medicines. As a result, the number of people exposed to an organism is always larger than the number of people reported with the disease because not everyone exposed gets sick, and not everyone who gets sick, seeks medical care or is tested.



As with all data, the waterborne surveillance system is subject to reporting bias. Still, reporting is mandatory for all the disease included in this report. However, due to reporting methods this is passive surveillance system. Nonetheless, almost all of the potential waterborne disease cases are laboratory confirmed because most of the reports come from the laboratories.

Lastly, basing the surveillance system on reportable diseases may omit waterborne outbreaks of diseases that are not reportable. For example, some viruses, such as noroviruses, can be transmitted through water but are not reportable to the State. However, whenever a large number of people report being ill to the NMDOH, steps are taken to capture as many cases as possible so that the information about the disease can be used for public education and disease diagnoses, treatment and prevention.

CONCLUSION

Because every surveillance system has its' limitations, the waterborne disease surveillance project (WBDP) is more than just a basic surveillance or monitoring system. It includes collaborative activities that help ensure the prevention of waterborne disease through public drinking water sources. Consequently, there were no confirmed waterborne diseases detected in 2005. This is due to the joint activities between the bureaus, to:

- Educate the public and the water systems on waterborne disease prevention
- Inform the public and the water systems about potential public health risks as soon as possible when they occur
- Investigate all potential waterborne diseases reported

RECOMMENDATIONS

- 1. **Continue to identify and monitor "susceptible water systems:"** With the help of NMED, compare orders, advisories and exceedences with both nitrates and fecal coliform results.
- 2. Continue to provide periodic training for district NMED and NMDOH personnel: New Mexico is a large, rural state. Because it is not always possible for state personnel from Santa Fe to be on scene immediately during a disease outbreak, it is essential to train staff from local district offices in appropriate disease investigation protocol. NMDOH and NMED will continue to work together to provide statewide training opportunities.
- 3. **Continue to provide easy accessible language appropriate information** for the general public, healthcare providers, and water system operators.
- 4. **Continue to collaborate with DWB** to perform an analysis of the DWB database to help prioritize development of health information (e.g., radionuclides, volatile organic compounds [VOCs], synthetic organic compounds [SOCs], disinfection by products).
- 5. **Incorporate any** new surface water rules, MCL changes or other regulates into the surveillance program such arsenic and uranium, plus how any rule may impact trends in waterborne disease.

References

Chin, J (Ed.). (2000). <u>Control of Communicable Diseases Manual</u> (17th Edition) American Public Health Association.

Food and Drug Administration (2001). <u>Foodborne Pathogenic Microorganisms and Natural Toxins Handbook.</u> Center for Food Safety and Applied Nutrition. [Online: http://www.cfsan.fda.gov/~mow].

Hunter, P. R. (1997). <u>Waterborne Disease: Epidemiology and Ecology.</u> Chichester, England: John Wiley & Sons, Ltd.

New Mexico Administrative Code (NMAC) Title 20, Chapter 7, Part 1.

Mead, P. S., Slutsker, L., Dietz, V., McCaig, L. F., Bresee, J., Shapiro, C., Griffin, P. M., and Tauxe, R. V. (2000). Food-related illness and death in the United States. <u>Emerging Infectious Diseases</u>, 5 (5).

Appendix 1,
Definition of Terms
Communication Protocol

Definition of Terms:

Rates: Rates were calculated as number of cases per 100,000 people using the 2000 US Census population, increased by the overall estimated 2001 New Mexico population increase (1.6%).

Seasons: (Season of symptom onset)

Winter: January, February, and December

Spring: March April and May Summer: June, July, and August

Fall: September, October, and November

Residential water source: source of drinking water at home.

Recreational water exposure: exposure to lake, pond, swimming pool, river, or other source of water for recreational purposes.

Potential sewage exposure: Combined variable includes any case that reported exposure to raw sewage, or have a home septic system or cesspool.

Case contact: Case reported contact with someone with diarrhea within two weeks before or after onset of illness.

Restaurant: Case reported eating at a restaurant within one week for a bacterial infection, two weeks for parasitic infections.

Underlying illness: Case reported some sort of underlying illness. Those with underlying illnesses may have a higher likelihood of being tested than the general population.

Travel: Case reported travel (any, outside New Mexico, or outside the US) within two weeks of symptom onset.

Farm: Recent visit to a farm reported.

Sick animal: Contact with sick animals, including reptiles, poultry, cattle, or any other (e.g. sick pet).

Food exposures: Nine different questions are asked regarding various food exposures, including raw meats (beef, chicken, eggs, shellfish, jerky), unpasteurized dairy products or cider, and unwashed fruits/vegetables. Different foods may be associated with each illness; for example, E. coli infection is often associated with undercooked beef, while campylobacter infection is more likely to be associated with undercooked chicken.

Contaminated drinking water: Drinking water with documented microbial contamination at the time the illness occurred. This variable is missing in all cases.

<u>Note:</u> Reporting a positive risk factor does not necessarily indicate a causal association of illness, for example, if a case reports swimming in a lake then reports illness, the illness may not necessarily be related to the lake water exposure.

None of the variables is mutually exclusive; a single individual can be positive for more than one risk factor.

A limited graph was produced for Hepatitis A, which generally has a long incubation period.

Waterborne Disease Surveillance Project (WDSP) Communication Protocol

NMED Drinking Water Bureau NMDOH Office of Epidemiology

PURPOSE: to have an established mechanism for routine communication between the two agencies concerning public drinking water.

NATURE OF COMMUNICATION

Initial communication between agencies should occur at the level of WDSP designees. It will be the responsibility of these designees to convey this information or involve relevant individuals within the respective agency. As this document currently stands, this initial communication would occur between Darren Padilla (NMED) and the Judith Espinoza (NMDOH). Darren Padilla's backup is Retta Prophet and Judith's backups are Barbara Toth or Julie Desai.

Because of the importance and urgency in being able to contact an individual from the other agency, such as in an outbreak scenario, each project participant will identify their preferred means of being contacted (e.g., phone, e-mail, etc.). In addition, during any short- or long-term absence of a designee from work, he/she will assure that communication will be maintained through the either the designation of an alternate designee and/or notification of his/her counterpart in the other agency.

Regardless of the reason for communication, the WDSP Designees at each agency may involve or notify other intra-agency staff in any investigation/follow-up activities. The WDSP Designee will also determine whether certain communication on a case should occur directly between field/technical staff and the other agency's WDSP Designee. If communication does occur between a WDSP Designee and field/technical staff in the other agency, the other agency's designee should be kept apprised of developments (usually by being cc'd on e-mails sent by both the field/technical staff and the other agency's Designee).

CONTACT INFORMATION--WDSP Designees

NMED—Drinking Water Bureau (DWB)

Darren Padilla Preferred modes of contact (in order):

Phone: 476-8631 1. phone
Fax: 827-7545 2. Email
E-mail: darren.padilla@state.nm.us 3. fax

Retta Prophet, Manager

Phone: 476-8641 1. email Fax: 827-7545 2. phone E-mail: retta.prophet@state.nm.us 3. fax

Fernando Martinez, Bureau Chief

Phone: 476-8625 1. phone Fax: 827-7545 2. email E-mail: fernando.martinez1@state.nm.us 3. fax

N M D O H—Environmental Health Epidemiology Bureau (EHEB)

Preferred modes of contact (in order):

Judith Espinoza, Environmental Epidemiologist
Phone: 841-5894

1. Phone
Fax: 841-5895

2. E-mail
E-mail: Judith.Espinoza1@state.nm.us
3. Fax

Julie Desai, Environmental Epidemiologist

Phone: 476-3758 1. Phone Fax: 827-0013 2. E-mail E-mail: Julie.Desai@state.nm.us 3. Fax

Barbara Toth, Environmental Epidemiologist

Phone: 476-3028 1. Phone Fax: 827-0013 2. E-mail E-mail: Barbara.Toth@state.nm.us 3. Fax

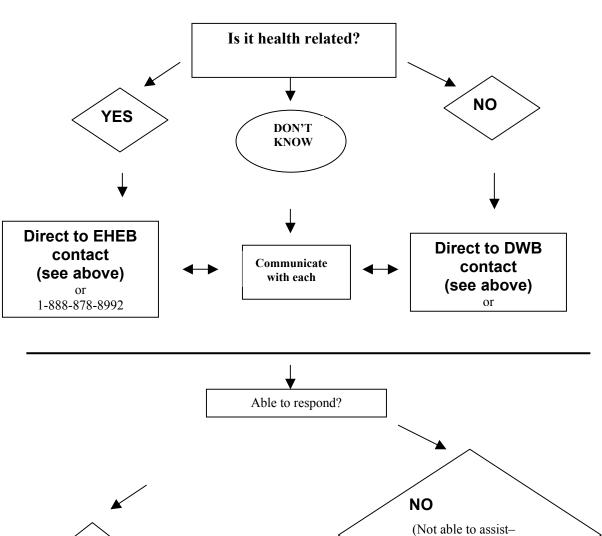
Len Flowers, EHEB Bureau Chief 1. Phone Phone: 476-3574 2. Email Fax: 827-0013 3. Fax

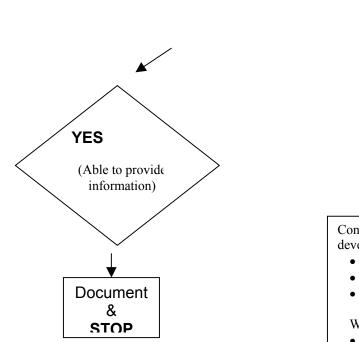
E-mail: Len.Flowers@state.nm.us

ROLE OF NMED FIELD OFFICES AND NMDOH LOCAL HEALTH OFFICES

- If field/local office staff receives a health or environmental complaint relating to water, he/she should communicate this to his/her agency's respective WDSP Designee.
- Field/local office staff should consult with their Designee to verify the appropriate release of information relating to agency activities to the general public.
- Field/local office staff is expected to provide technical support and follow-up at the local levels of any investigation or follow-up activities.
- Staff will also participate in any scheduled trainings/workshops relating to waterborne disease or water quality issues.

Drinking water communication from the public





Contact other agency's contact person and together develop an action plan to include:

multiple agencies required)

- Who in each agency will be notified
- When to notify
- Assignment of tasks

When the case is complete:

- Fill out incident form
- Distribute incident form

PROTOCOL

1. SUSPECTED WATERBORNE ILLNESS

Reports/complaints to NMED or NMDOH suggesting a waterborne illness may come in the form of phone calls, emails or interviews and may be from the general public, water systems, or the medical community. In addition, NMDOH will evaluate lab reports for select notifiable diseases and will report to NMED if a waterborne disease outbreak is suspected. With a few exceptions, the definition of a <u>suspected</u> waterborne disease outbreak is;

Ч	an incident in which two or more persons experience a similar liness after
	consumption or use of water intended for drinking water where epidemiologic
	evidence suggests water as the source of the illness
	or

an incident in which two or more households that share a public drinking water source experience similar illnesses where epidemiologic evidence suggests water as the source of the illness

NOTE: The Epidemiology and Response Division (NMDOH) is responsible for delineating all suspected outbreaks and for managing outbreaks investigation activities.

Upon receipt of a suspected waterborne illness report by either agency, the following should occur:

- a. Contact the other agency via the respective WDSP Designees to provide a synopsis of the situation and determine next steps
- b. Epidemiology staff will review health information and Drinking Water Bureau staff will review recent water quality data for water system in question
- c. Jointly determine likelihood of association of illness to water
- d. Proceed with case-specific decisions

<u>Time Frame:</u> Within 1 working day.

2. BOIL WATER NOTICES

Upon determination by NMED that a boil water notice must be issued, NMED should notify NMDOH of this decision and provide details such as:

- system/community affected
- reason for the notice
- expected time of notification
- steps being taken to remedy situation, and
- an electronic or hard copy of the boil water notice.

Once NMED field/office staff determine that there is sufficient environmental/lab evidence to lift a boil water notice, NMED should consult with NMDOH to ensure that

there is no ongoing investigation/follow-up of water-related health effects before rescinding the notice.

<u>Time Frame:</u> Within 1 working day

3. Acute MCL VIOLATIONS (microbiological, nitrates, or chemical)

NMED will regularly notify NMDOH via e-mail of any acute MCL violations for microbiological organisms (coliforms, fecal coliforms, E. coli, viruses, parasites, etc.), chemicals, or nitrates as an indicator of the presence of other microbes. NMDOH will track this water quality information in case any health complaints are received that may correspond to a water system that has a history of acute MCL violations.

Time Frame: Within 1 (?) working day

4. SURFACE/SOURCE WATER PROTECTION ISSUES

NMED will contact NMDOH when there are problems identified that are related to the possible contamination of surface or other source (ground) water by contaminant plumes in ground, proximity of liquid or other waste, etc.

Time Frame: Variable

5. SURFACE WATER TREATMENT PLANT NON-COMPLIANCE

NMED will contact NMDOH if they identify a surface water treatment facility that is not in compliance. Details regarding the treatment facility and reasons for non-compliance should be forwarded to NMDOH. Information will also be provided as to how the treatment non-compliance relates to MCLs and possible health implications.

<u>Time Frame:</u> Within 2 working days

6. DATA SHARING/DATA REQUESTS

Data sharing between NMED and NMDOH will take place both when investigating suspected waterborne disease incidents and while NMDOH is working on the historical characterization of potential waterborne disease occurrence.

NMDOH will submit requests to NMED for water quality data, which may include the following variables:

- system ID & name
- city/community/population served
- MCL violation and other water quality information

NMDOH will provide requested health data (stripped of personal identifiers) and/or summaries, as related to waterborne disease surveillance, to NMED staff.

NMDOH and NMED will both work within their own Information Systems groups to allow read-only access to each other's databases.

<u>Time frame:</u> Within **1** working day when investigating potential waterborne disease incidents and within **5** working days for historical characterization or other less urgent data matters

7. OUTBREAK CONTROL

Protocol for communicating during investigation and/or control of suspected waterborne disease outbreaks is described in the NMED/NMDOH Memorandum of Agreement for enteric disease outbreaks.

Time frame: Variable

8. DATA/SAMPLE COLLECTION

If a situation (e.g., outbreak) deems it necessary for the collection of health data (e.g, via questionnaire) or environmental data (additional water samples), coordination of such efforts will take place between WDSP designees. The requesting agency will submit their data request via phone or e-mail, and the responding agency will provide results via phone, with follow-up via e-mail or fax.

Time frame: Variable

9. Public Meetings and Information Dissemination

NMED and NMDOH will collaborate on any joint public meetings relating to water-related problems in a community. The two agencies will also consult with one another on the development and/or editing of documents for public consumption at such meetings.

10. OTHER ACUTE EVENTS (NON-MCL OR BOIL WATER NOTICE RELATED)

NMED will notify NMDOH in other acute situations requiring action, such as cross-connection problems or chemical spills into drinking water source, which can affect a community water system's integrity.

MEDIA CONTACT

During the investigation and control of confirmed or potential waterborne disease outbreaks, media contacted will be conducted pursuant to protocol established in the NMED/NMDOH Enteric Disease MOA. If other instances of media contact are deemed relevant as a result of activities of the waterborne disease surveillance project representatives of both agencies should coordinate them.

Initial discussions should take place between WDSP designees at each agency. Once there is some consensus about what is being considered for media release, then each agency's public information officer should be notified and appropriate approvals be obtained. Each WDSP designee will be responsible for informing the appropriate media representatives within their own agencies.

Within the Epidemiology and Response Division, all communication with media is coordinated with Dr. C. Mack Sewell, State Epidemiologist. Dr. Sewell will either

communicate with the media directly or will approve other communication via the Public Information Officer for NMDOH.

Within NMED, all communication with media is coordinated with Adam Rankin, Department Information Officer. Communication will be from the person approved by NMED for media communications for the individual site and situation.

Public Information Officers

Environment Department

Adam Rankin Phone: 827-0314 Fax: 827-1768

E-mail:adam.rankin@state.nm.us

Department of Health

Busemeyer Deborah Phone: 827-2613 Fax: 827-2530

E-mail: Deborah.Davis1@state.nm.us

QUARTERLY MEETINGS

WDSP staff from both agencies will meet quarterly to discuss progress on the project; any identified waterborne disease outbreaks, and any other issues pertaining to collaborative efforts.

CONTACT LIST (Attached)

A list of waterborne disease surveillance contacts, including WDSP designees, NMED District, NMDOH District, State Lab Division, and Office of Epidemiology staff is attached. This list will be reviewed and updated quarterly.

New Mexico Department of Health

Environmental Health Epidemiology Bureau		
Len Flowers Bureau Chief	Len.Flowers@state.nm.us	841-5893 (Alb)
Judith Espinoza	Judith.Espinoza1@state.nm.us	841-5894 (Alb)
Julie Desai	Julie.Desai@state.nm.us	476-3758 (SF)
Barbara Toth	Barbara.Toth@state.nm.us	476-3028 (SF)
Julianne Vollmer	Julianne.Vollmer@state.nm.us	476-3586
David Coffey	David.Coffey@state.nm.us	476-3584
Glenda Hubbard	Glenda.Hubbard@state.nm.us	476-3577
Geri Jaramillo	Geri.Jaramillo@state.nm.us	479-3571
Epidemiology & Response Division		827-0006 or 984-7044
Bernadette Albanese	Bernadette.Albanese@state.nm.us	827-2480 (SF)
Joan Baumbach	Joan.Baumbach@state.nm.us	827-0011
Chad Smelser	Chad.Smelser@state.nm.us	476-3019
Katie Avery	Catherine.Avery@state.nm.us	827-0083
Jessica Jungk	Jessica.Jungk@state.nm.us	827-0100
Scientific Laboratory Division		841-2500
Dave Mills	David.mills@state.nm.us	841-2523
Debra Horensky	Debra.horensky@state.nm.us	841-2556
Pauline Guteriez	Pauline.gutierrez@state.nm.us	841-2536
Lisa Onishuck	Lisa.onischuk@state.nm.us	841-2596

New Mexico Environment Department

Drinking Water Bureau		1-877-654-8720
Fernando Martinez Bureau Chief	fernando.martinez1@state.nm.us	476-8625
Darren Padilla	darren.padilla@state.nm.us	476-8631
Retta Prophet	Retta.prophet@state.nm.us	476-8641
Chuck Thomas (District 1/3 Manager)	charles.thomas@state.nm.us	222-9532 (Albuquerque, NW-NM)
Mike Huber (District 2/4 Manager)	mike.huber@state.nm.us	476-8638 (Santa Fe, NE-NM)
Ricardo Jacquez (District 3 Supervisor)	Ricardo.Jacquez@state.nm.us	524-6300 (Las Cruces, SW-NM)
Alan Sena (District 4 Supervisor)	Alan.Sena@state.nm.us	762-3728 (Clovis, SE-NM)
NMED		
Ana Marie Ortiz Field Operations Division	anamarie.ortiz@state.nm.us	476-8605
Director		
Robert George Ground Water	robert.george@state.nm.us	476-4836

Appendix 2, Notifiable Conditions List

NOTIFIABLE CONDITIONS IN NEW MEXICO

12.1 ALL REPORTS MUST INCLUDE:

- 12.1.1 The disease or problem being reported;
- 12.1.2 Patient's name, date of birth/age, gender, race/ethnicity, address, telephone number, and occupation;
- 12.1.3 Physician (or laboratory) name and telephone number.
- 12.1.4 Laboratory or clinical samples for conditions marked with [‡] are requested to be sent to the Scientific Laboratory Division.

12.2 EMERGENCY REPORTING OF COMMUNICABLE DISEASES:

The following diseases, confirmed or su spected, require immediate reporting by telephone to the Office of Epidemiology at 505-827-0006. If no answer, call 505-984-7044.

12.2.1 Infectious Diseases

Anthrax_± Cholera Haemophilus influenzae invasive

Meningococcal infections, invasive; Plague_‡ infections: Rubella (incl congenital) Smallpox_‡ O fever Botulism (any type) # Diphtheria_‡ Typhoid fever# Pertussis; Poliomyelitis, paralytic Measles Severe Acute Respiratory Syndrome Tularemia_± Rabies

(SARS)±

12.2.2 Other Conditions

Suspected foodborne illness in two or Acute illnesses of any type involving

Severe smallpox vaccine reaction (includes accidental implantation, more unrelated persons_‡ large numbers of persons in the same eczema vaccinatum, generalized geographic area

vaccinia, progressive vaccinia) Illnesses suspected to be caused by the intentional or accidental release of

Suspected waterborne illness in two or biologic or chemical agents#

more unrelated persons_‡

Other conditions of public health

significance

Yellow fever

12.2.3 Infectious Diseases in Animals

Anthrax Plague Rabies Tularemia

12.3 ROUTINE REPORTING

12.3.1 Infectious Diseases (Report case within 24 hours to Office of Epidemiology at 1-800-432-4404 or 505-827-0006; or contact the

local health office)

Brucellosis Cysticercosis Giardiasis Hemolytic uremic syndrome, Influenza, laboratory confirmed only Lyme Disease postdiarrheal Streptococcus pneumoniae invasive Vibrio infections:

Relapsing fever infections_‡ Group A streptococcal invasive

Campylobacter infections Cyclosporiasis infections ± Hepatitis A, acute Legionnaires' disease Malaria

Rocky Mountain spotted fever Tetanus West Nile Virus infections Coccidioidomycosis E. coli 0157:H7 infections: Group B streptococcal invasive

Hepatitis B, acute or chronic Leprosy Trichinosis infections #

E. coli, shiga-toxin producing (STEC) Salmonellosis+ Mumps Colorado tick fever infections_± Western equine encephalitis

Leptospirosis infections Hepatitis C, acute or chronic Toxic shock syndrome Shigellosis_‡ Hantavirus pulmonary syndrome

Cryptosporidiosis Encephalitis, other Psittacosis Yersinia infections:

Hepatitis E, acute Listeriosis_± St. Louis encephalitis infections Varicella

12.3.2 Infectious Diseases in Animals (Report case within 24 hours to Office of Epidemiology at 1-800-432-4404 or 505-827-0006; or contact the local health office)

Arboviral, other Brucellosis

Psittacosis West Nile Virus infections

12.3.3 Tuberculosis; or Other Nontuberculous Mycobacterial Infections

Report suspect or confirmed cases within 24 hours to Tuberculosis Program, NM Department of Health, P.O. Box 26110, Santa Fe, NM 87502-6110; or call 505-827-2474 or 505-827-2473.

12.3.4 Sexually Transmitted Diseases

Report to Infectious Disease Bureau - STD Program, NM Department of Health, P.O. Box 26110, Santa Fe, NM 87502-6110, Fax 505-476-3638:or call 505-476-3636.

Chancroid Chlamydia trachomatis infections

Gonorrhea Syphilis

List of Notifiable Diseases/Conditions in New Mexico revised date of publication 12.3.5 HIV (Human Immunodeficiency Virus) and AIDS (Acquired Immunodeficiency Syndrome). Report to Office of Epidemiology, HIV/AIDS Epidemiology Unit, 625 Silver SW Suite 412, Albuquerque, NM 87102, Fax 505-841-5985; or call 505-841-5893 or 1-888-878-8992.

HIV: (1) confirmed positive HIV antibody test (screening test plus confirmatory test), or (2) any test for HIV RNA or HIV cDNA ('viral load'), or (3) any test to detect HIV proteins, or (4) any positive HIV culture, or(5) any other test or condition indicative of HIV infection as defined bythe United States Centers for Disease Control and Prevention.

AIDS: Opportunistic infections, cancers, CD4 lymphocyte count (<200per μ L or <14% of total lymphocytes), or any condition indicative ofAIDS.

12.3.6 Occupational Illness and Injury

Report to New Mexico Occupational Health Registry, MSC 105550, 1 University of New Mexico, Albuquerque, NM 87131-0001.

Asbestosis Mesothelioma Noise induced hearing loss
Hypersensitivity pneumonitis Other illnesses related to Heavy metal poisoning
Silicosis occupational exposure Occupational asthma
Chronic beryllium lung disease Coal worker's pneumoconiosis

12.3.7 Health Conditions Related to Environmental Exposures and Certain Injuries

Report to Office of Epidemiology, NM Department of Health, P.O. Box 26110, Santa Fe, NM 87502-6110; or call 1-800-432-4404 or 505-827-0006.

Drug overdose Pesticide poisoning
Other environmentally-induced health
conditions

Firearm injuries Spinal cord injuries
Lead (all blood levels)
Traumatic brain injuries

12.3.8 Adverse Vaccine Reactions

Report to Vaccine Adverse Events Reporting System, http://www.vaers.org. Send copy of report to Immunization Program Vaccine Manager, NM Department of Health, P.O. Box 26110, Santa Fe, NM 87502-6110; fax 505-827-1741.

12.3.9 Cancer

Report to New Mexico Tumor Registry, University of New Mexico School of Medicine, Albuquerque, NM 87131. Report all malignant and in situneoplasms and all intracranial neoplasms, regardless of the tissue of origin.

12.3.10 Birth Defects

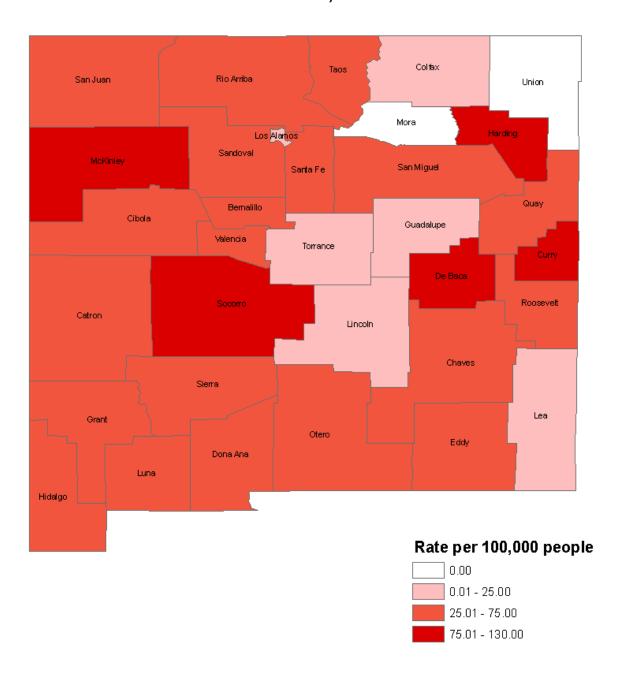
Report to Birth Defects Registry, Children's Medical Services, 2040 S. Pacheco, Santa Fe, NM 87505; or call 505-476-8854.

All birth defects diagnosed by age 14 years, including: Defects diagnosed during pregnancy Defects diagnosed on fetal deaths [7.4.3.13 NMAC - Rp, 7 NMAC 4.3.12, 8/15/2003]

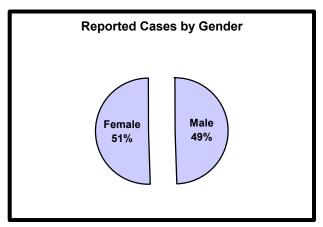
List of Notifiable Diseases/Conditions in New Mexico revised August 15, 2003

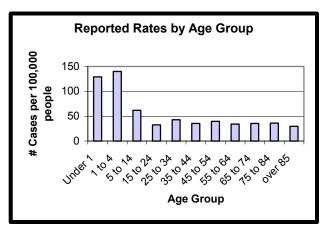
Appendix 3, Disease Specific Charts and Maps

All Reported Potential Waterborne Diseases County Rate per 100,000 People New Mexico, 2005



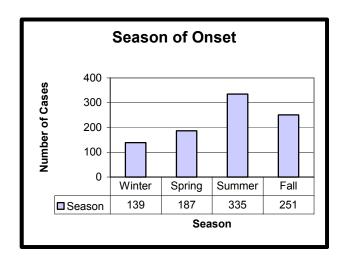
All Potential WBD New Mexico, 2005

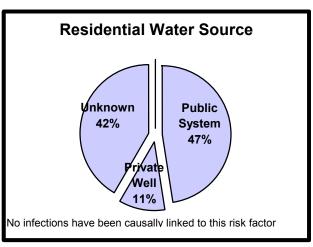


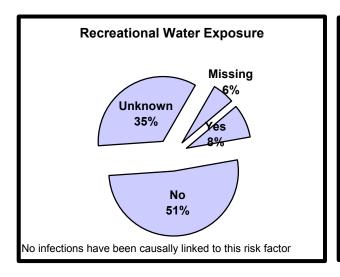


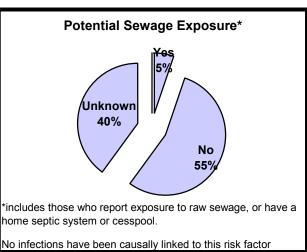
Total reported cases: 909

Note: The number of total cases include Salmonellosis, which was not include in past reports.

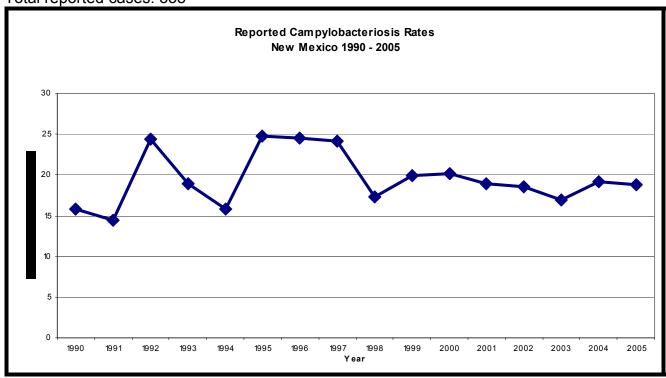


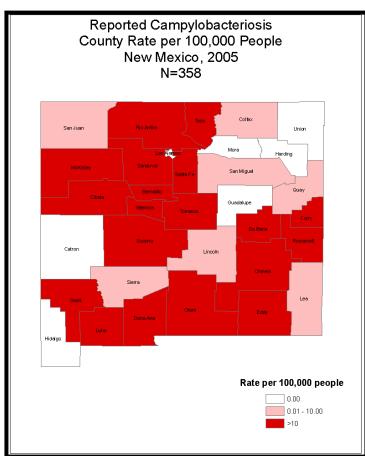






Total reported cases: 358

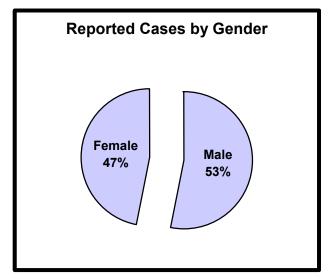


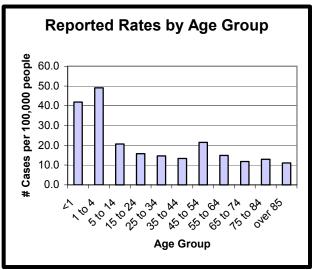


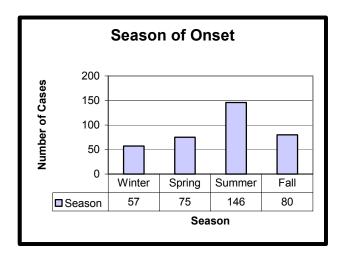
Special points of interest:

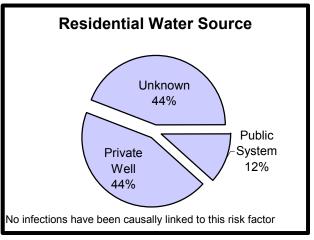
- Summer was the most frequent season of onset for this disease
- There were more reports for children under 5 then any other age group.
- In the U.S., there are about 15 cases per 100,000 people annually
- Virtually all persons infected with Campylobacter will recover without any specific treatment.

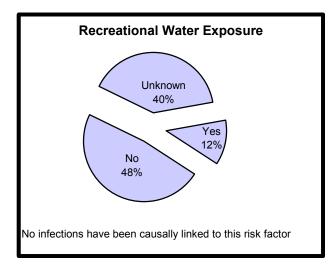
<u>Campylobacteriosis in New Mexico, 2005</u> Total reported cases: 358

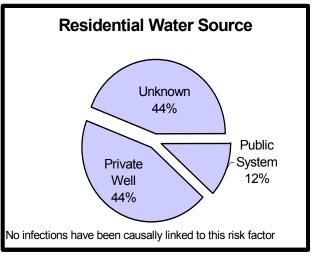




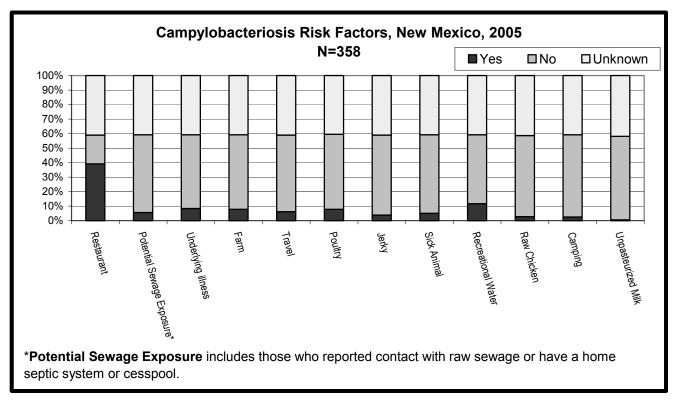


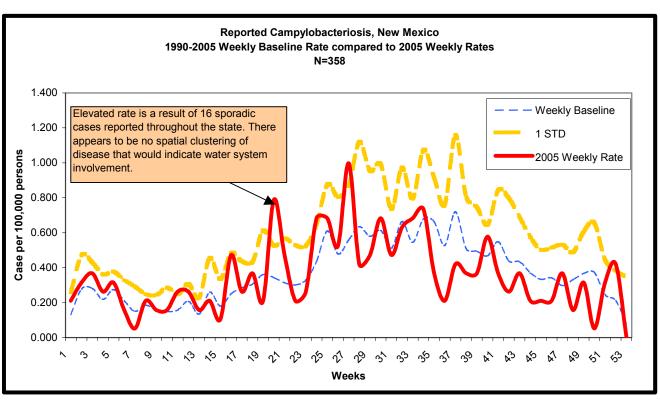


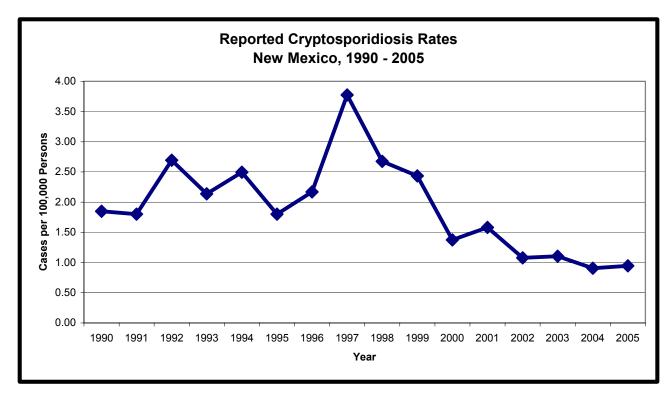




Campylobacteriosis, New Mexico, 2005 Weekly Surveillance and Risk Factor Information

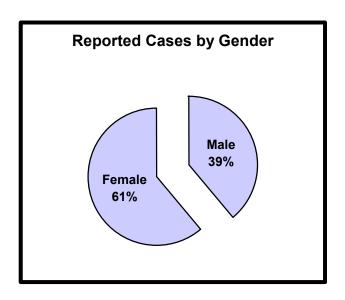


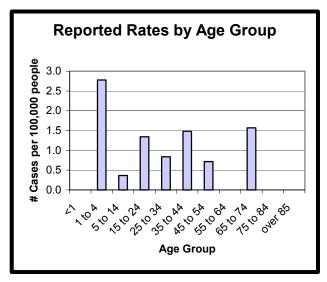


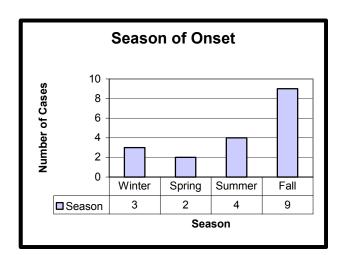


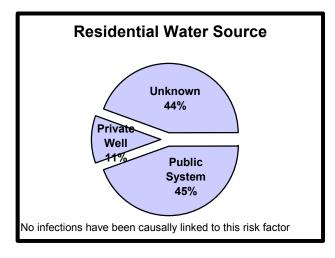


- Cryptosporidiosis has shown a decreasing trend, with the exception of a large increase in 1997
- Curry County had the highest rate in 2005, but this thought to be due to laboratory testing error.
- Cryptosporidiosis is a low incidence disease in NM; most counties reported no cases in 2005
- Cryptosporidiosis occurs worldwide



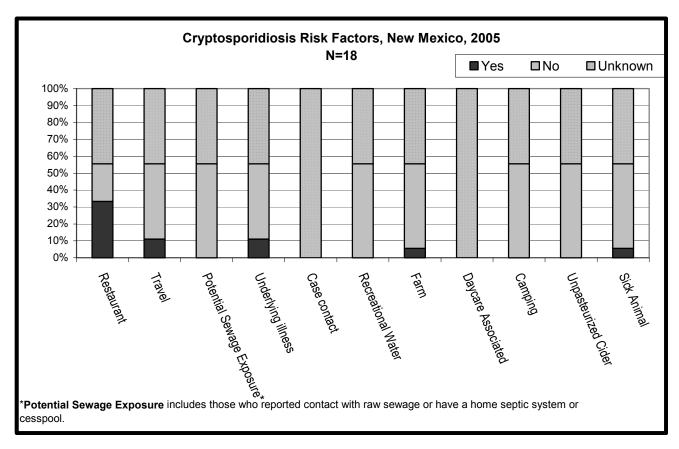


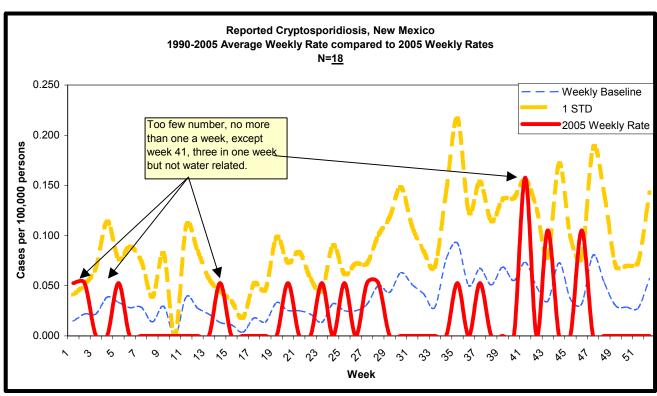


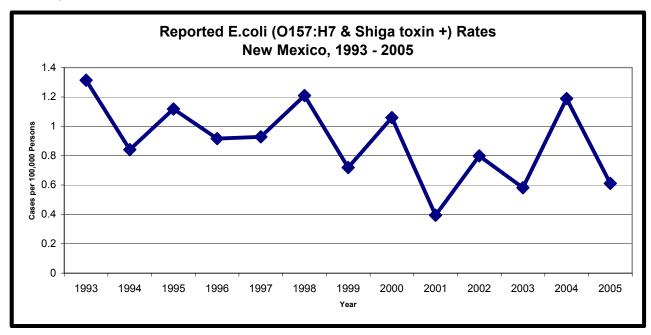


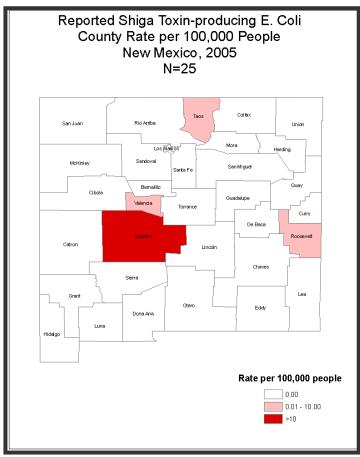






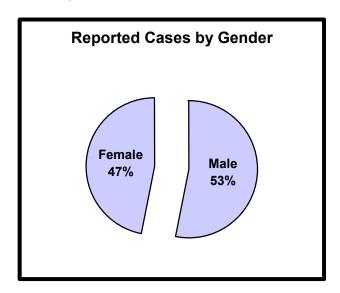


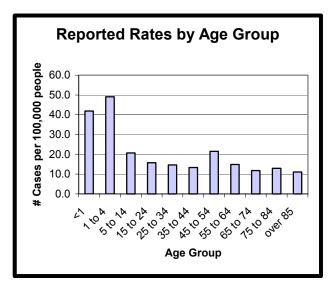


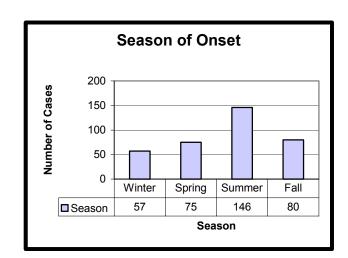


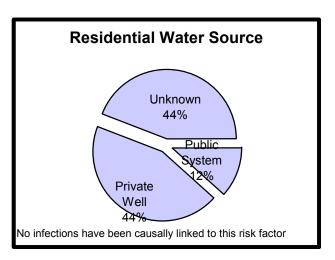
- This disease became reportable in 1993.
- Infections usually result from handling or eating raw or undercooked ground beef, drinking unpasteurized milk or improper hand-washing after contact with infected animals or contaminated feces.
- Due to the small number of cases in NM the rates in some counties may only represent 1 case.

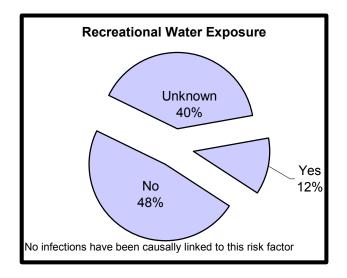
Enterohemorrhagic <u>E. coli</u> infection, New Mexico, 2005 General Case Characteristics & Possible Water Exposures

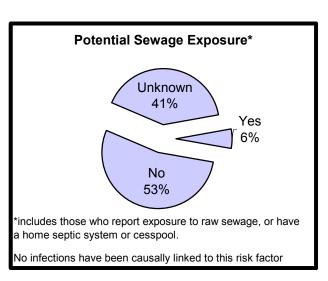






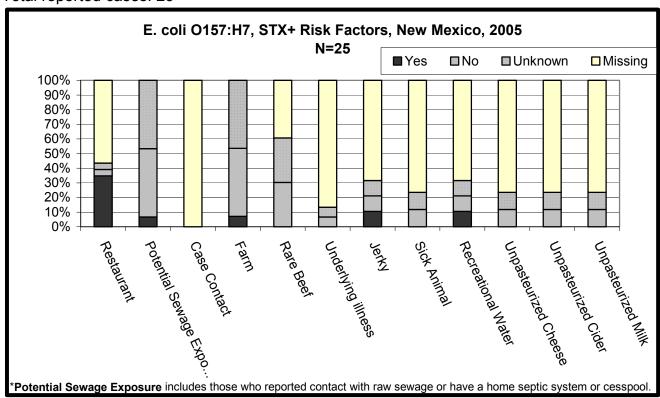


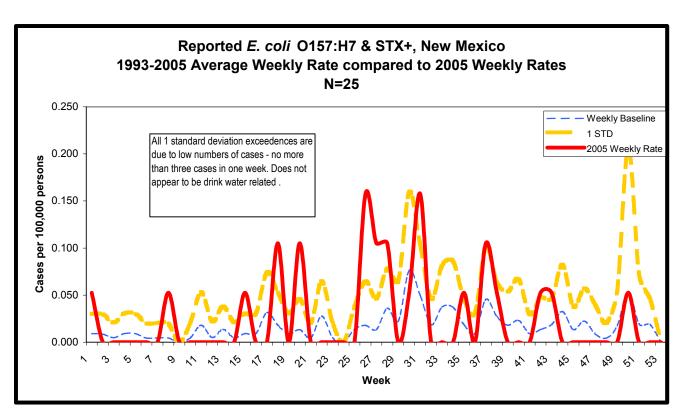


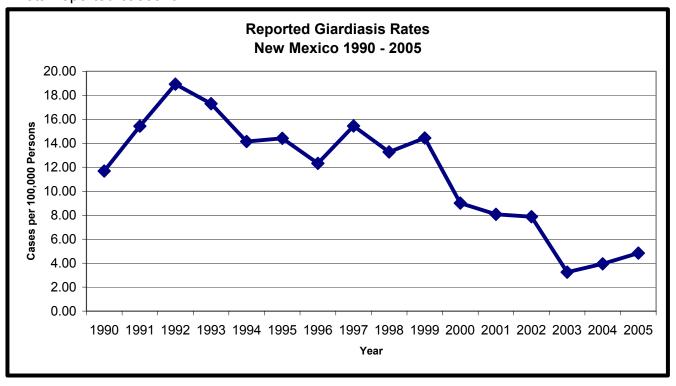


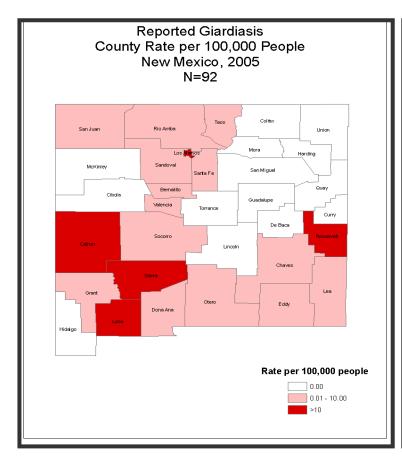
Enterohemorrhagic E. coli, New Mexico, 2005

Weekly Surveillance and Risk Factor Information



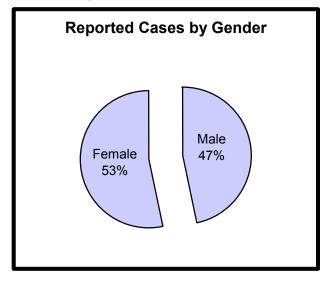


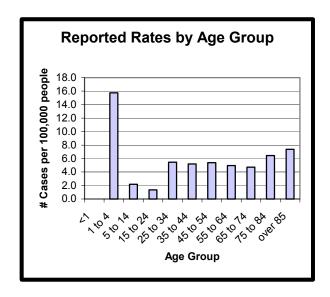


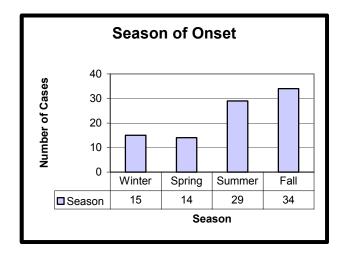


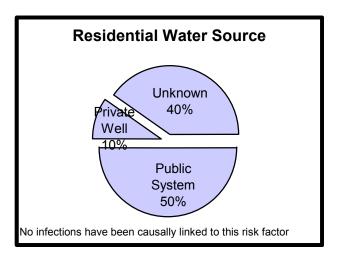
- Reported giardiasis has decreased dramatically and steadily since 1990
- The rate of Giardiasis in NM is
 4.8 case per 100,000 persons
- National estimates based on state surveillance data indicate that as many as 2.5 million cases of giardiasis occur annually in the United States
- In 2005 summer and fall were the highest reported onset seasons.


Giardiasis, New Mexico, 2005 General Case Characteristics & Possible Water Exposures






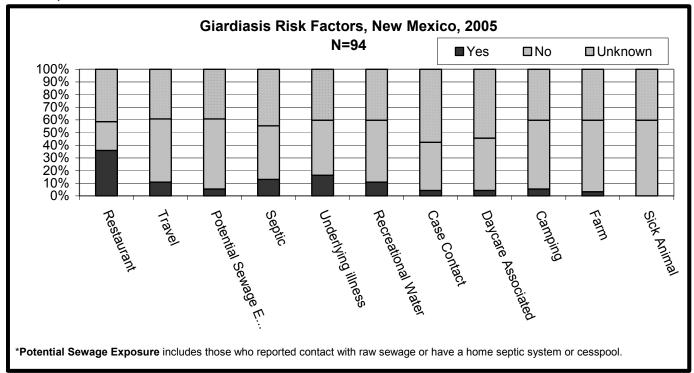


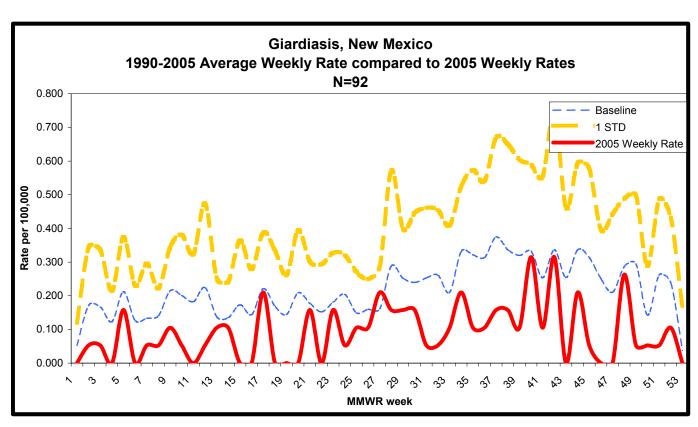


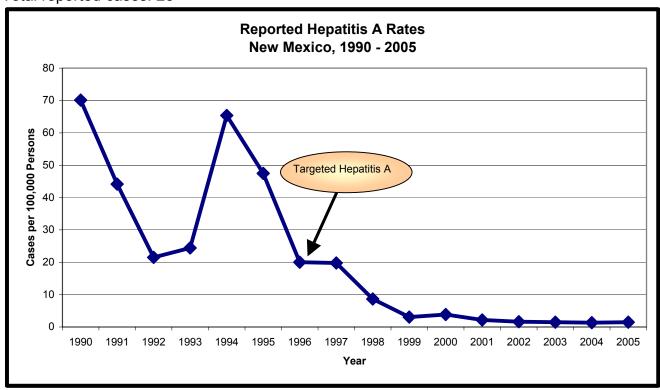


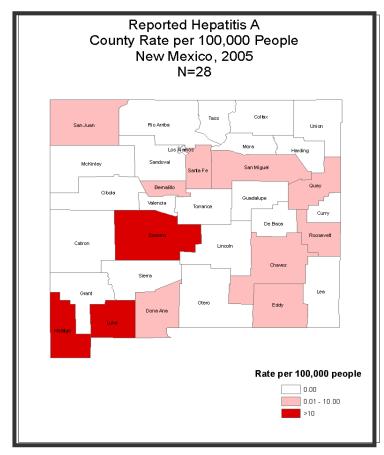


Giardiasis, New Mexico, 2005 Weekly Surveillance and Risk Factor Information



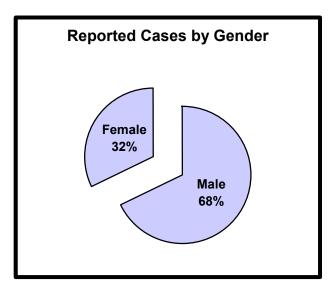


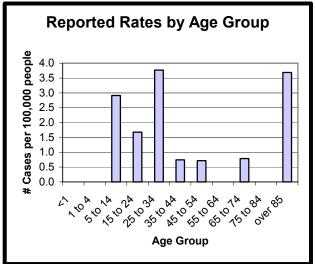


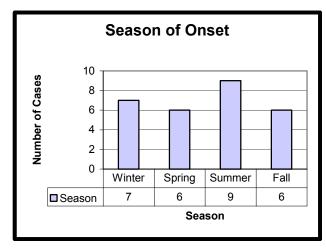



- The NM rate was well above the national rate until 1996, when targeted immunization strategies decreased rates statewide
- Most counties reported no cases during 2001 - 2005
- Approximately 45% reported international travel

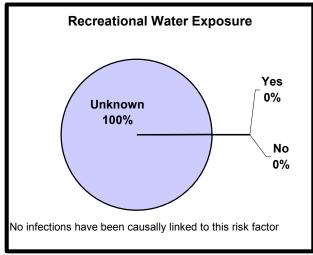
Hepatitis A infection, New Mexico, 2005 General Case Characteristics & Possible Water Exposures





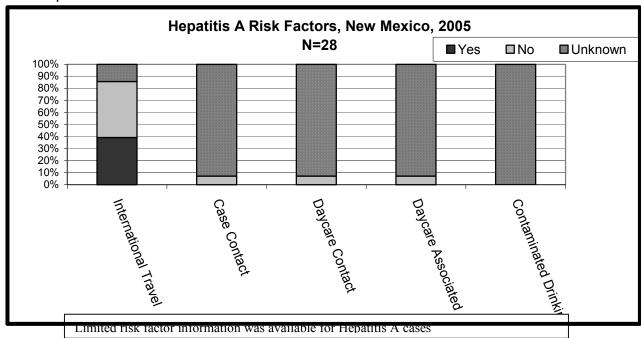


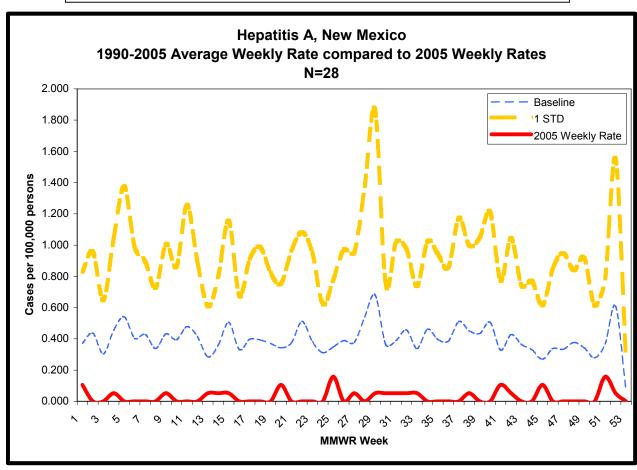


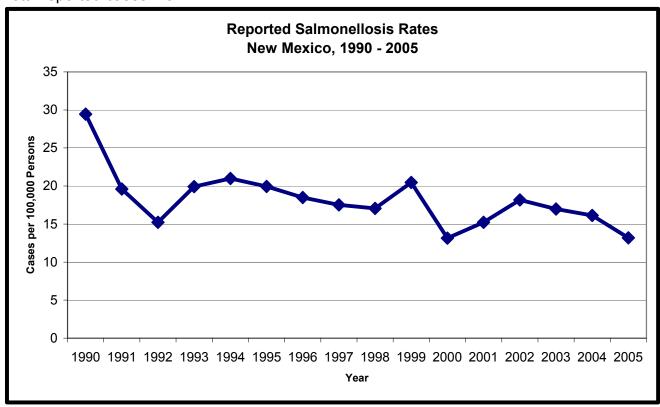


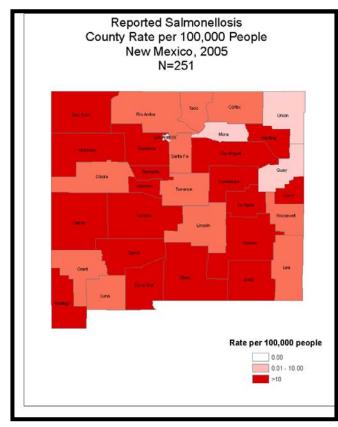


Hepatitis A infection, New Mexico, 2005 Weekly Surveillance and Risk Factor Information



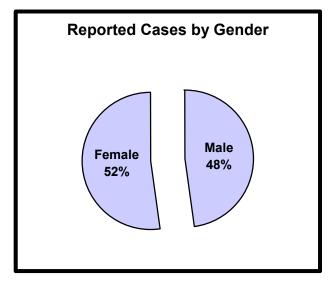


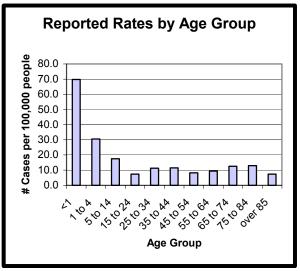


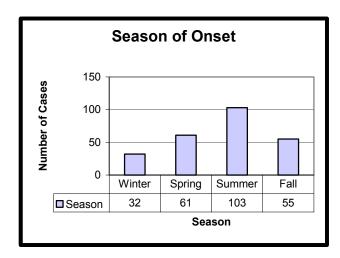


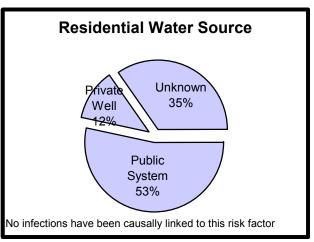
- Food is the main source of exposure from handling or eating undercooked or raw foods, such as eggs, milk, and poultry.
- Other sources of infection have occurred such as, in 2004 when New Mexico was part of a nationwide outbreak that was linked to infected baby chicks.
- Statewide occurrence, all counties reported some number of cases.
- Most people recover without treatment.

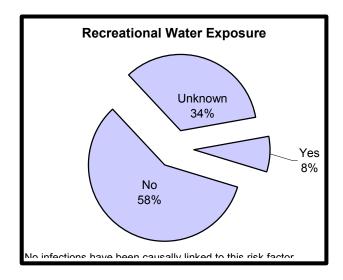
Salmonella, New Mexico, 2005 General Case Characteristics & Possible Water Exposures

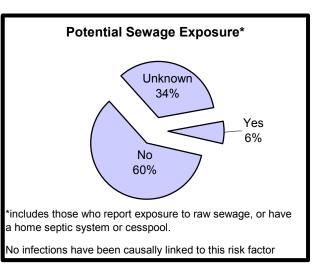




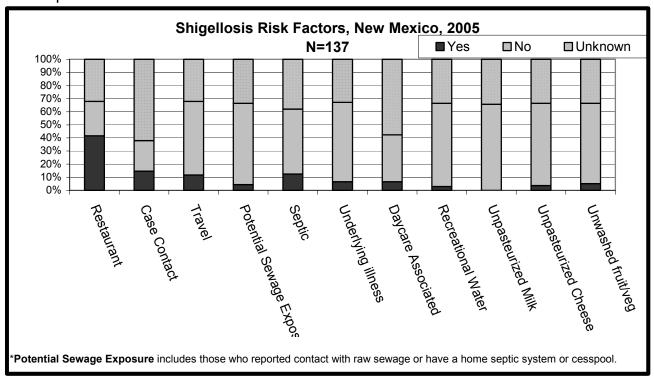


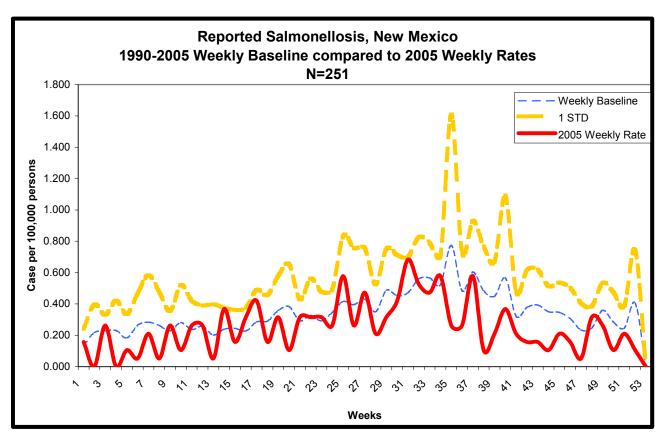


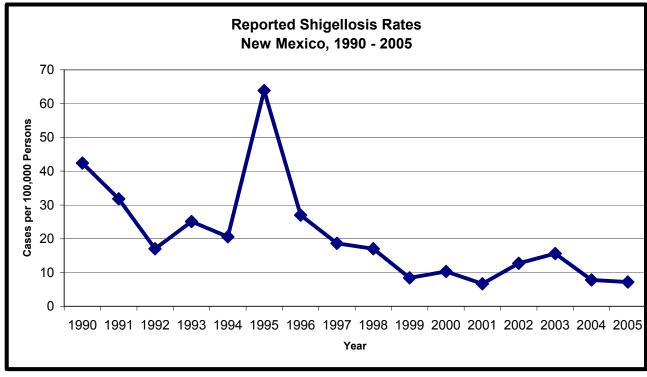


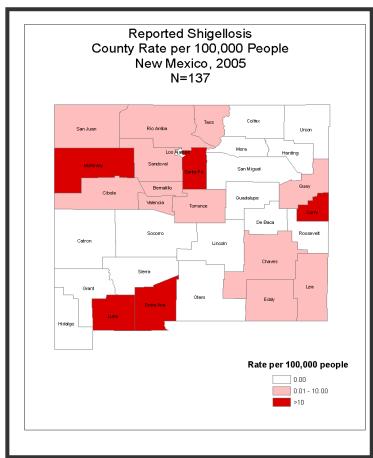


Salmonella, New Mexico, 2005 Weekly Surveillance and Risk Factor Information









- The reported Shigellosis trend is relatively stable with the exception of an extreme rate in 1995
- Humans are the natural hosts for Shigella.
- Most infections occurred in fall months
- Children ages 1-4 have the most reported cases

Shigellosis, New Mexico, 2005 General Case Characteristics & Possible Water Exposures

