

New Mexico Youth Risk and Resiliency Survey (YRRS) Middle School Survey Results Los Alamos County Grades 7-8 2013

New Mexico Department of Health New Mexico Public Education Department UNM Prevention Research Center







Suggested citation:

Green D, Peñaloza L, and FitzGerald C. 2014. *New Mexico Youth Risk and Resiliency Survey: Middle School Survey Results 2013, Los Alamos County.* Epidemiology and Response Division, New Mexico Department of Health; School and Family Support Bureau, New Mexico Public Education Department; and University of New Mexico Prevention Research Center.

ACKNOWLEDGEMENTS

This report is a product of the NM Youth Risk and Resiliency Survey (YRRS), a project that characterizes risk behaviors and resiliency/protective factors among New Mexico youth. The YRRS is a joint project of the New Mexico Department of Health (NMDOH) and the New Mexico Public Education Department (PED), with support and technical assistance from the University of New Mexico Prevention Research Center (UNM PRC); the Office of Substance Abuse Prevention, Behavioral Health Services Division (OSAP-BHSD); the Albuquerque Area Southwest Tribal Epidemiology Center (AASTEC); and the Division of Adolescent and School Health, Centers for Disease Control and Prevention (CDC-DASH). Gratitude is extended to the individuals listed below for their contribution toward developing and producing this report. (Individuals who served on the NM-YRRS 2013 Steering Committee are identified by an asterisk (*).)

NEW MEXICO DEPARTMENT OF HEALTH

Retta Ward, MPH, Cabinet Secretary, New Mexico Department of Health
Michael Landen, MD, MPH, State Epidemiologist and Director, Epidemiology and Response Division*
Toby Rosenblatt, Burea Chief, Injury and Behavioral Epidemiology Bureau
Lori Zigich, MPH, Survey Section Manager, Injury and Behavioral Epidemiology Bureau*
Dan Green, MPH, Survey Epidemiologist, Injury and Behavioral Epidemiology Bureau*
James Padilla, MS, Tobacco Epidemiologist, Tobacco Use Prevention and Control Program*
James Farmer, MPH, Health Services Manager, Office of School and Adolescent Health*

NEW MEXICO PUBLIC EDUCATION DEPARTMENT

Hanna Skandera, Secretary of Education
Paul Aguilar, Deputy Secretary, Finance and Operations
Denise Koscielniak, Director, Federal Programs
Dean Hopper, Director, Coordinated School Health & Wellness Bureau
Cris Kimbrough, Deputy Director, Coordinated School Health & Wellness Bureau*
Gabrielle Abousleman, HIV/STI Prevention Education Coordinator, Coordinated School
Health & Wellness Bureau

UNIVERSITY OF NEW MEXICO DIVISION FOR PREVENTION AND POPULATION SCIENCES, HEALTH EVALUATION AND RESEARCH TEAM

Linda J. Peñaloza, PhD, Associate Research Professor*
Laura Gutman, PhD, Multi-Media Development Specialist
Courtney FitzGerald, MSSW, LMSW, Associate Scientist II
Leona Woelk, MA, Associate Scientist II
José Canaca, MD, Associate Scientist I
Eric Chrisp, MS, Associate Scientist II

ALBUQUERQUE AREA SOUTHWEST TRIBAL EPIDEMIOLOGY CENTER

Kevin English, RPh, MPH, Director Judith Espinoza, MPH, Epidemiologist* Ophelia Spencer, Tribal Survey Coordinator

NEW MEXICO HUMAN SERVICES DEPARTMENT, BEHAVIORAL HEALTH SERVICES DIVISION

Karen Cheman, MPH, Prevention Staff Manager, Office of Substance Abuse Prevention *

Table of Contents

<u>lopic</u>	Page
Participation in Los Alamos County	7
Risk Behaviors at a Glance	9
Charts	15
Personal Safety (Injury, Violence, and Bullying)	16
Mental Health	21
Tobacco Use and Exposure	23
Alcohol Use	27
Drug Use	31
Sexual Behavior	35
Weight Control	37
Physical Activity	39
Other Health Related Topics	43
Resiliency/Protective Factors	45
Relationship Between Selected Risk Behaviors and Resiliency/Protective Factors	49
Appendix A: Questionnaire with Results	61
Appendix B: About this Report	77
Risk Behavior and Resiliency/Protective Factor Definitions	81

For a discussion of statistical significance, see Appendix B: About this Report

Participation in Los Alamos County Middle School (Grades 7-8)

The response rate for Los Alamos County was 60%.

A high response rate produces survey results that are more representative of the student population. A response rate of at least 60% allows generalization of results to the entire student body. A response rate of 70% is excellent and allows a high degree of confidence in results. Response rates below 60% are considered low, and caution should be exercised in interpreting results. Low response rates indicate that the data may represent only students who participated in the survey and not necessarily the entire student body.

Profile of students surveyed			
	Number of students	Percent (%)	
	who responded		
<u>Total</u>	138	(100%)	
Condor			
Gender	75	(54.00()	
Girls	75	(54.3%)	
Boys	63	(45.7%)	
Race/Ethnicity			
(Totals may be more than 100% because resp	ondents		
were allowed to choose multiple race/ethnicitie			
American Indian or Alaska Native	12	(8.7)	
Asian	10	(7.2)	
Black or African-American	3	(2.2)	
Hispanic	40	(29.0)	
Native Hawaiian or Pacific Islander	3	(2.2)	
White	99	(71.7)	
Crada Laval			
Grade Level	0	(0.00()	
6th	0	(0.0%)	
7th	76	(57.6%)	
8th	61	(52.6%)	
Ungraded or other	1	(0.9%)	

Risk Behaviors at a Glance

Los Alamos County and New Mexico Middle School (Grades 7-8)

<u>Indicator</u>	Los Alamos County		New Mexico	
Personal Safety	%	(95% CI)	%	(95% CI)
Rarely or never wore a bicycle helmet (of those who				
rode a bicycle)	38.1	(26.5-51.2)	74.0	(68.8-78.6)
Rarely or never wore a seatbelt	4.0	(1.4-10.5)	5.7	(4.5-7.2)
Ever carried a weapon	45.0	(34.0-56.5)	32.0	(29.4-34.6)
Ever in a physical fight	40.4	(28.8-53.1)	45.8	(42.7-49.0)
Ever bullied on school property	45.2	(34.3-56.5)	46.0	(43.8-48.3)
Ever electronically bullied	26.4	(18.4-36.2)	18.6	(16.8-20.5)
Mental Health				
Ever thought about killing self	23.4	(15.0-34.6)	20.9	(19.0-23.0)
Ever planned to kill self	18.1	(13.3-24.3)	13.6	(11.9-15.6)
Ever tried to kill self	9.3	(4.2-19.4)	7.8	(6.8-8.9)
Tobacco Use				
Current cigarette smoking	8.2	(3.9-16.2)	4.6	(3.8-5.7)
Current cigar use	3.6	(1.3-9.7)	4.5	(3.5-5.9)
Current spit tobacco use	3.0	(0.8-10.4)	3.0	(2.4-3.8)
Exposed to second hand cigarette smoke	35.3	(25.8-46.1)	30.7	(27.5-34.1)
Alcohol Use				
Ever had a drink of alcohol	18.9	(12.4-27.6)	25.7	(22.4-29.2)
Current drinker	11.5	(6.4-19.8)	9.2	(7.8-11.0)
Binge drinker	5.7	(3.0-10.5)	3.9	(3.0-5.0)
First drink before age 11	9.0	(4.9-16.0)	11.9	(10.1-14.1)
Drug Use				
Ever used marijuana	15.4	(10.8-21.4)	15.7	(13.4-18.4)
Used marijuana before age 11	5.2	(2.1-12.3)	5.0	(3.9-6.5)
Current marijuana use	8.3	(5.5-12.2)	10.2	(8.6-12.2)
Ever used synthetic marijuana	7.5	(4.6-11.9)	7.3	(6.1-8.7)
Ever used cocaine	5.6	(3.1-9.9)	3.3	(2.7-4.1)
Ever used inhalants	9.7	(6.2-14.9)	9.3	(8.4-10.3)
Ever used prescription drugs without prescription	8.2	(5.1-13.2)	5.5	(4.8-6.2)
Ever used painkillers to get high	3.7	(1.4-9.5)	3.1	(2.6-3.6)

Risk Behaviors at a Glance

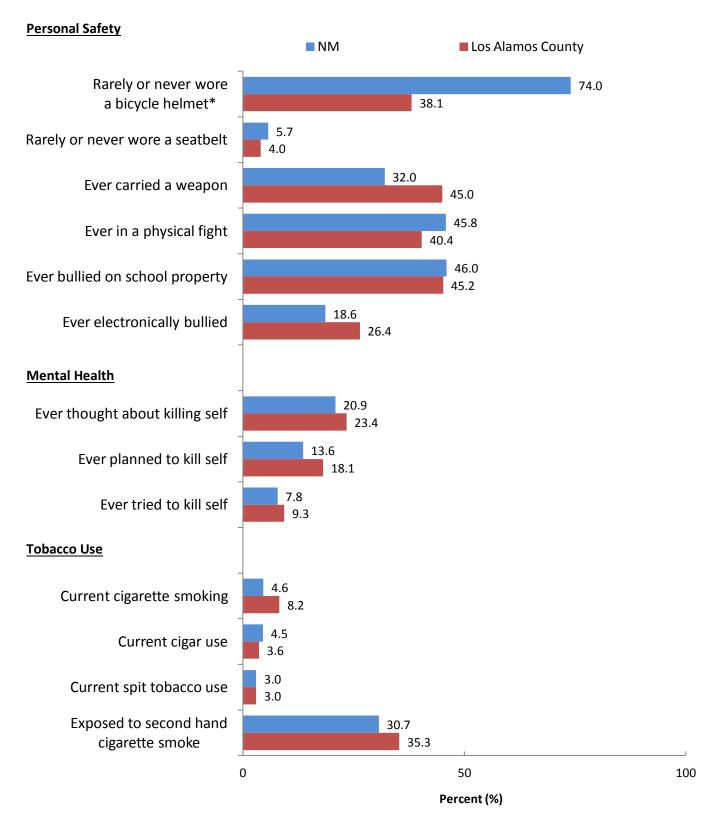
Los Alamos County and New Mexico Middle School (Grades 7-8)

<u>Indicator</u>	Los Alamos County		New Mexico	
Sexual Behavior	%	(95% CI)	%	(95% CI)
Ever had sexual intercourse	6.3	(2.3-16.6)	8.3	(6.8-10.0)
Had sexual intercourse with 3 or more people *	3.4	(3.0-10.5)	3.0	(3.0-5.0)
Used a condom *	43.4	(4.9-16.0)	58.8	(10.1-14.1)
Body Weight				
Described self as overweight	22.1	(13.0-25.5)	25.3	(19.2-22.7)
Trying to lose weight	32.3	(17.2-33.5)	46.4	(21.8-26.4)
Ever fasted to lose weight	20.0	(78.3-92.1)	20.0	(78.2-80.9)
Ever vomited or used laxatives to lose weight	8.1	(59.0-79.8)	6.3	(66.7-72.4)
Physical Activity and Nutrition				
No physical activity in the past week	8.9	(83.9-92.3)	13.3	(71.9-78.3)
Physically active five days per week	69.4	(10.8-21.4)	57.1	(13.4-18.4)
Daily physical activity	41.1	(2.1-12.3)	35.0	(3.9-6.5)
Three hours of TV per day	10.7	(5.5-12.2)	30.7	(8.6-12.2)
Three hours of video or computer use per day	26.6	(4.6-11.9)	33.0	(6.1-8.7)
Daily PE at school	68.1	(3.1-9.9)	35.4	(2.7-4.1)
Participates in team sports	66.7	(6.2-14.9)	63.6	(8.4-10.3)
Daily breakfast	47.8	(5.1-13.2)	43.5	(4.8-6.2)

^{*} Among students who ever had sexual intercourse

Risk Behaviors at a Glance

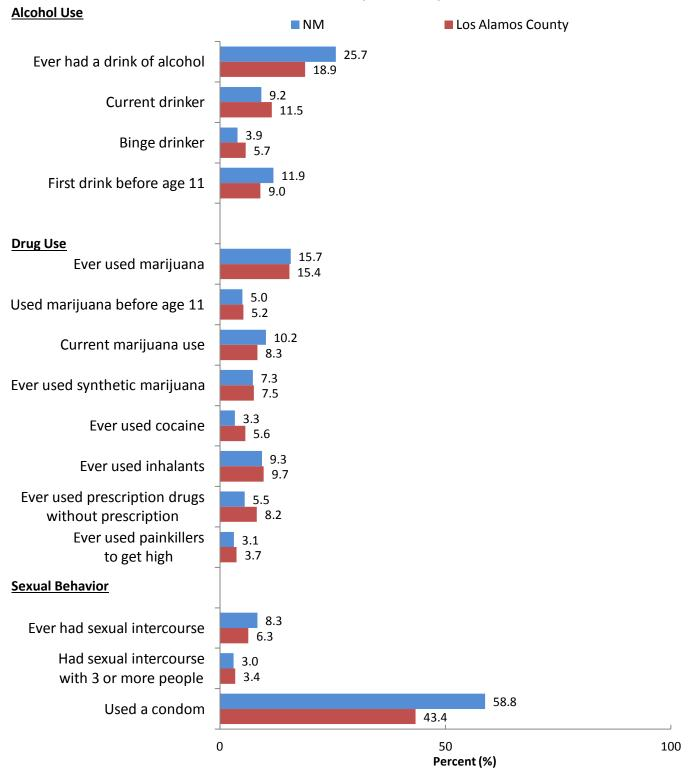
Los Alamos County and New Mexico Middle School (Grades 7-8)



^{*} Statistically significant difference.

Risk Behaviors at a Glance

Los Alamos County and New Mexico Middle School (Grades 7-8)

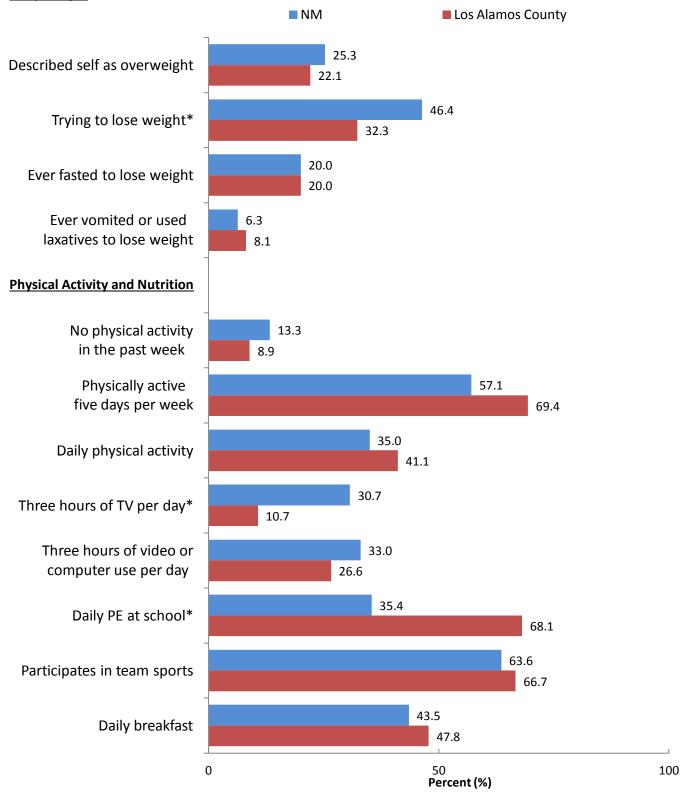


No statistically significant differences.

Risk Behaviors at a Glance

Los Alamos County and New Mexico Middle School (Grades 7-8)

Body Weight



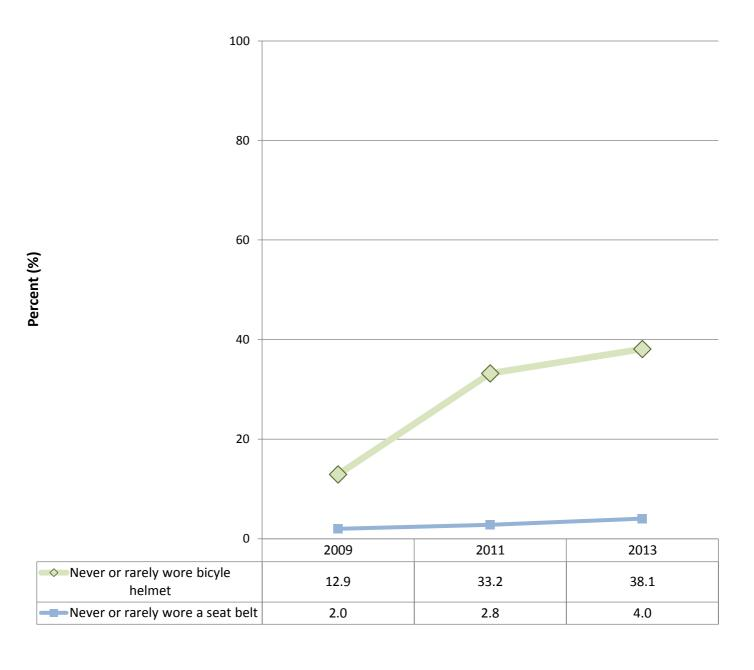
^{*} Statistically significant difference.

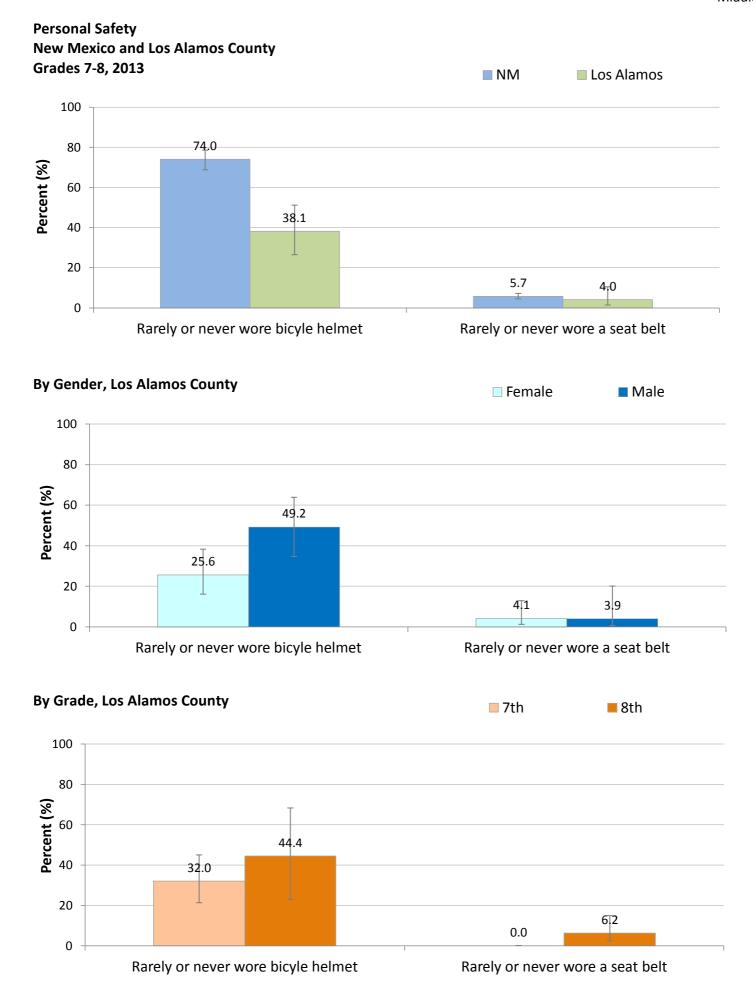
Los Alamos County Charts

For definitions of risk behaviors, see Appendix C.

Personal Safety

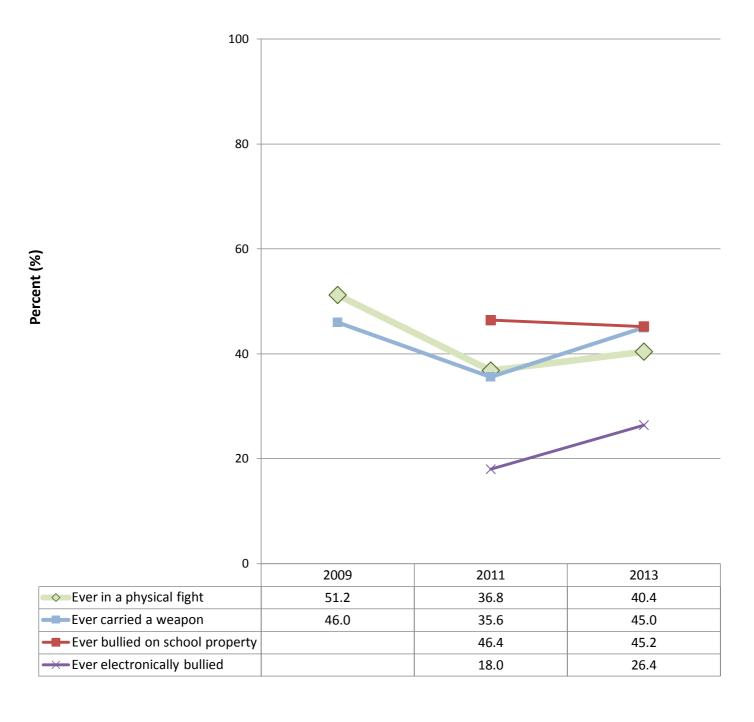
Behaviors Associated with Personal Safety by Year, Los Alamos County Grades 7-8, 2009-2013



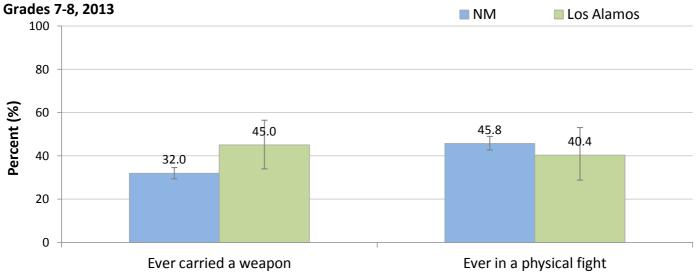


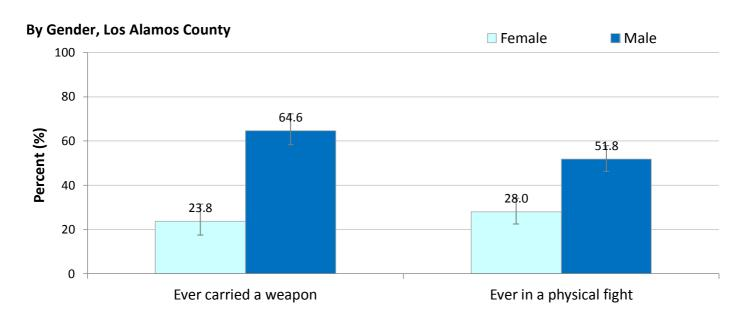
Personal Safety

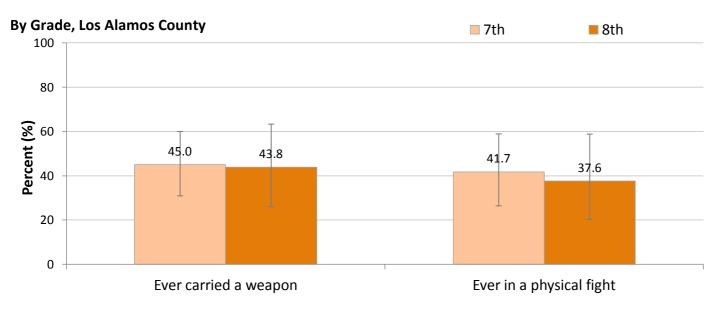
Behaviors Associated with Personal Safety by Year, Los Alamos County Grades 7-8, 2009-2013



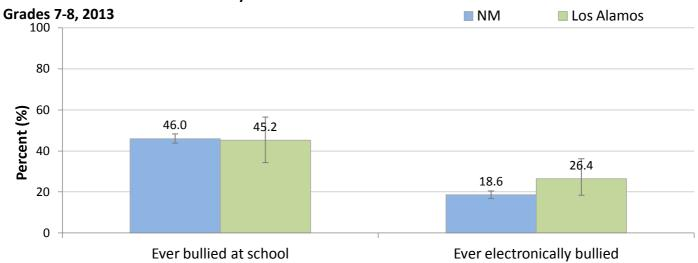


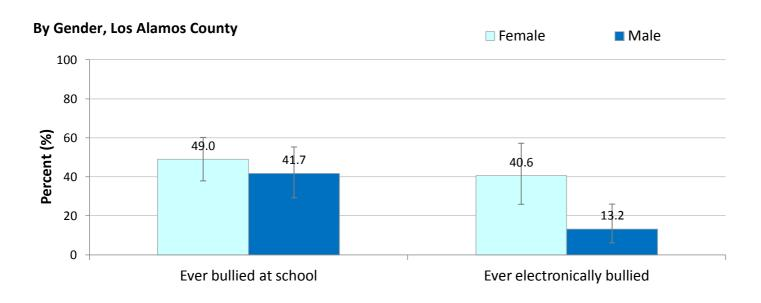


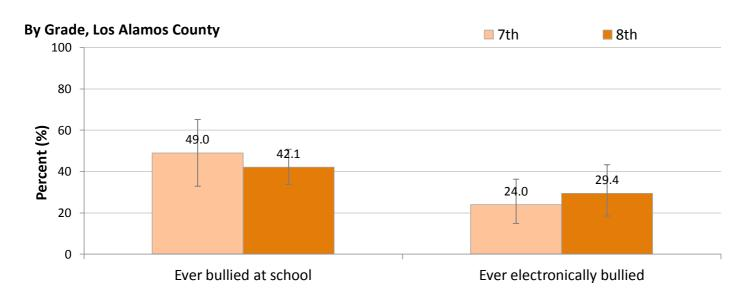




Personal Safety: Bullying New Mexico and Los Alamos County

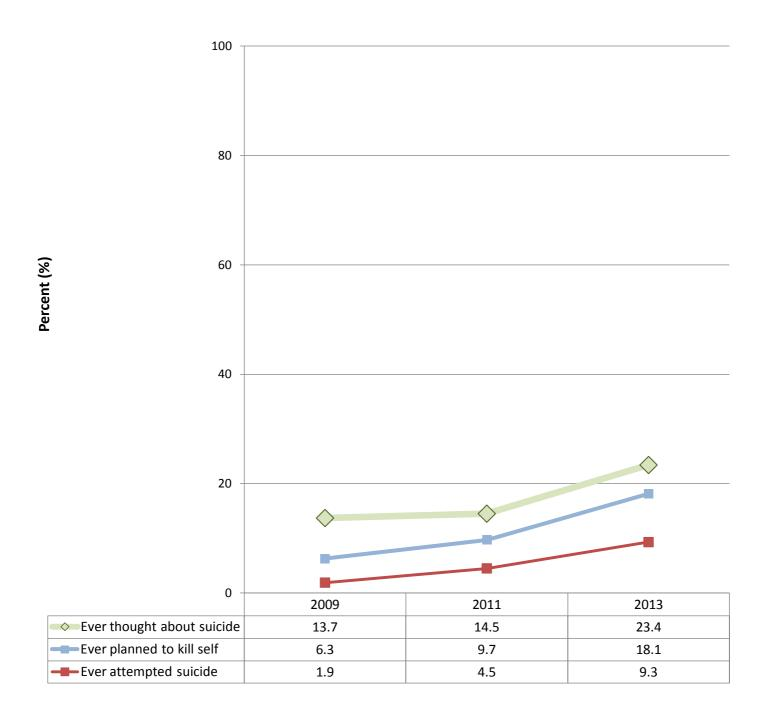


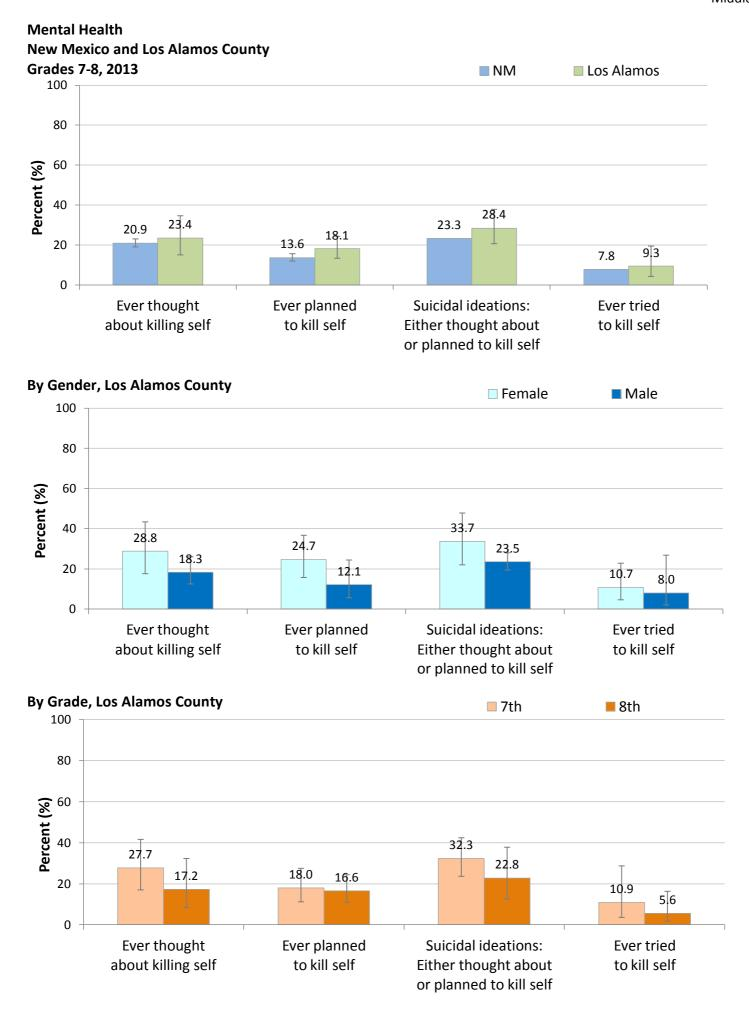




Mental Health

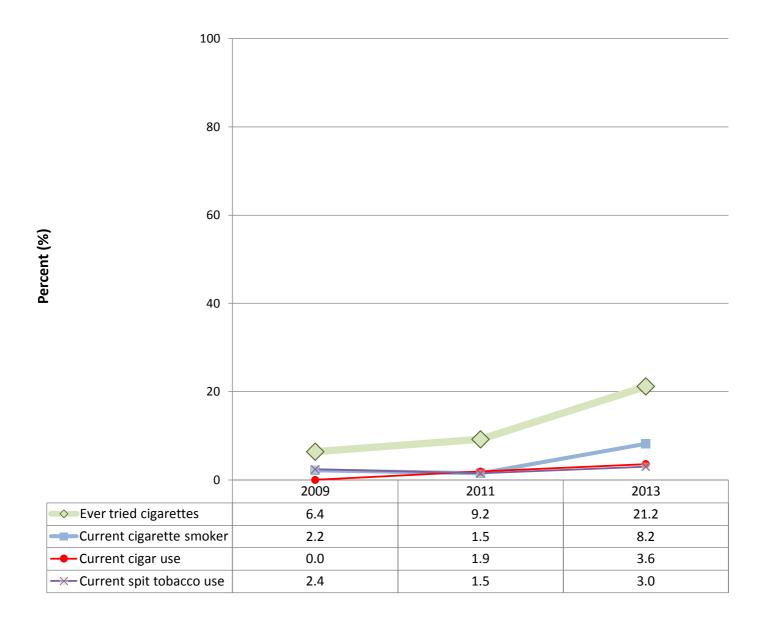
Behaviors Associated with Mental Health by Year, Los Alamos County Grades 7-8, 2009-2013

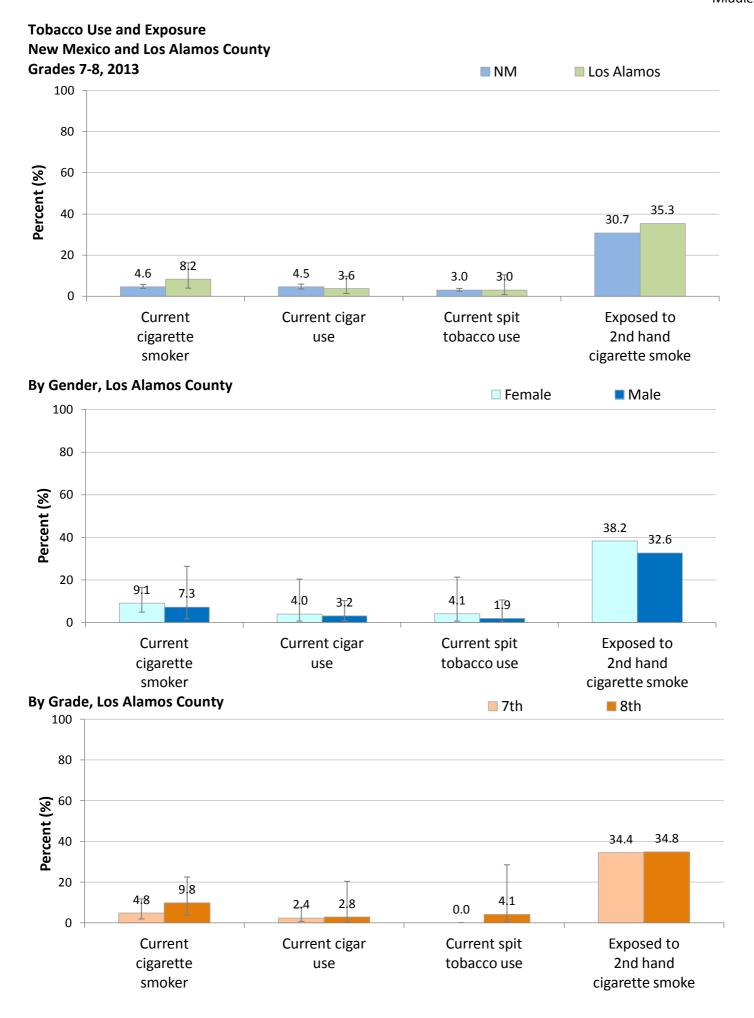


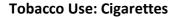


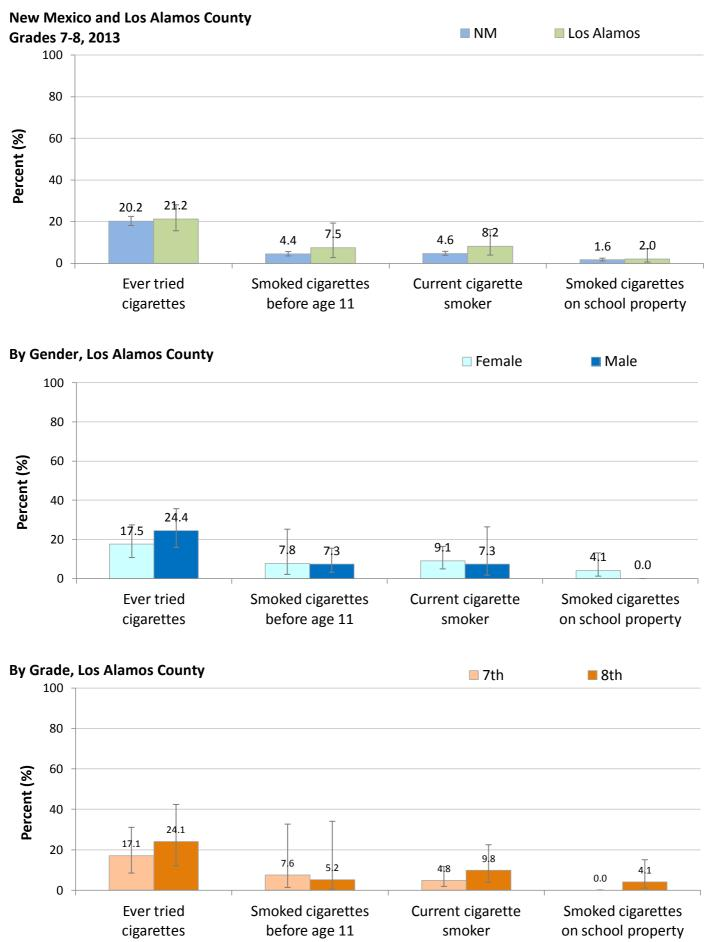
Tobacco Use and Exposure

Tobacco Use and Exposure by Year, Los Alamos County Grades 7-8, 2009-2013

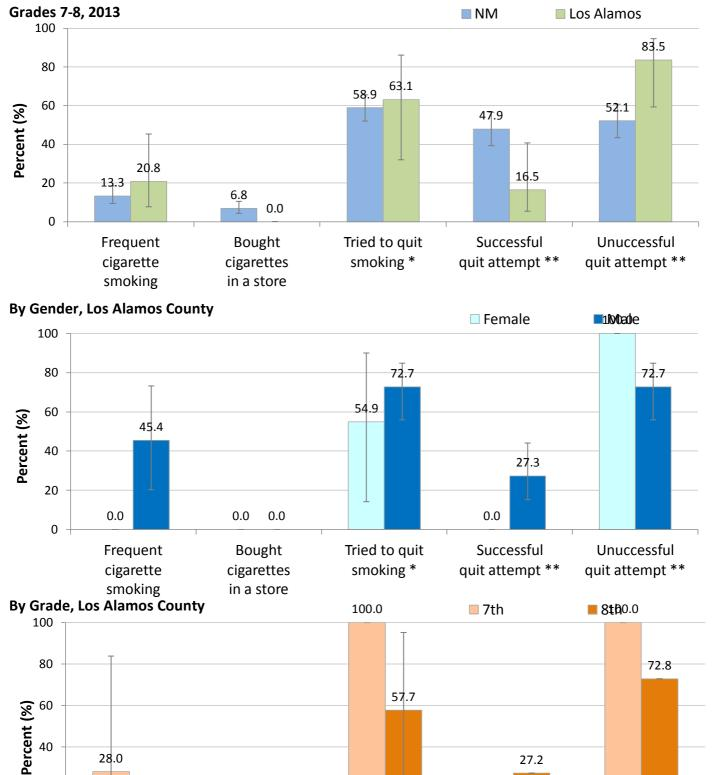








Behaviors of Current Cigarette Smokers New Mexico and Los Alamos County



Frequent

cigarette

smoking

0.0

28.0

20

0

0.0

0.0

Bought

cigarettes

in a store

Tried to quit

smoking *

27.2

0.0

Successful

quit attempt **

Unuccessful

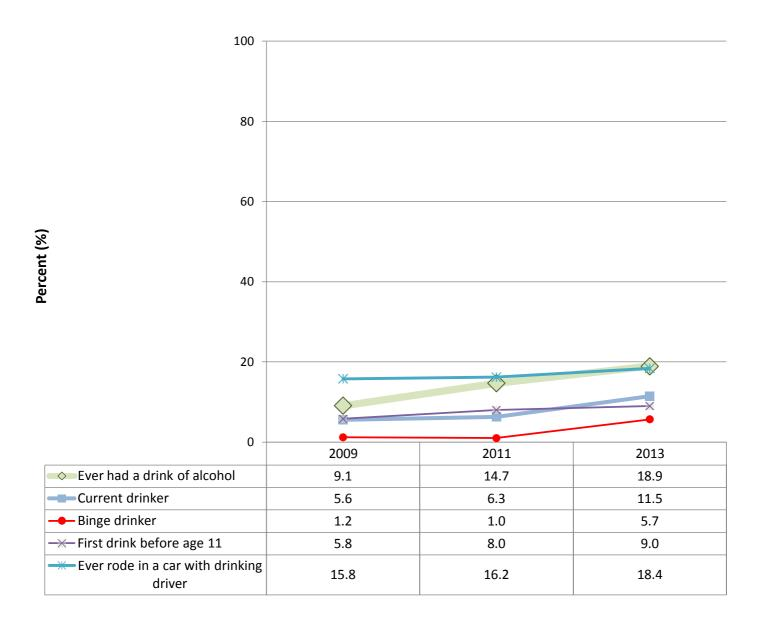
quit attempt **

^{*} Among current cigarette smokers.

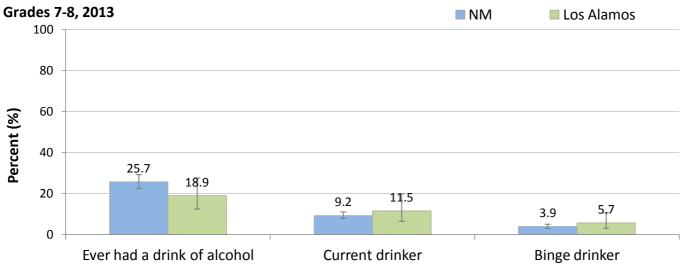
^{**} Among current cigarette smokers who tried to quit in the past 12 months.

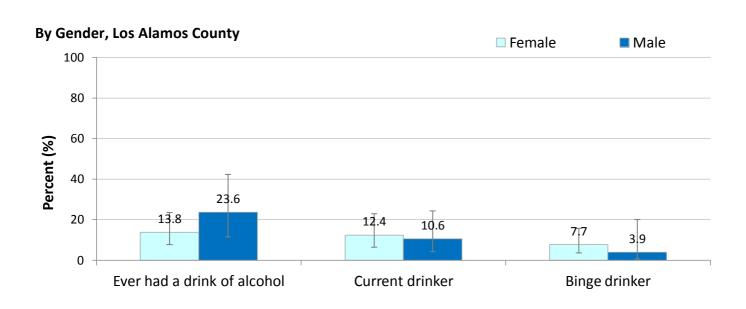
Alcohol Use

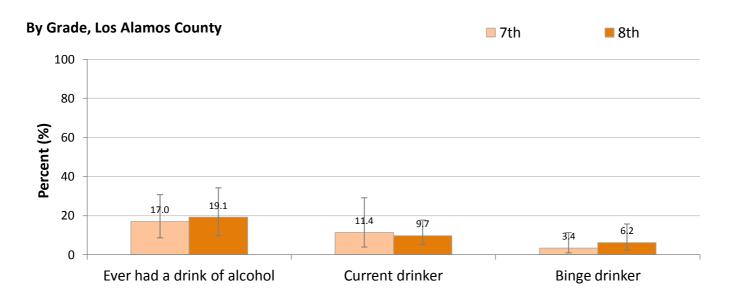
Alcohol Use by Year, Los Alamos County Grades 7-8, 2009-2013

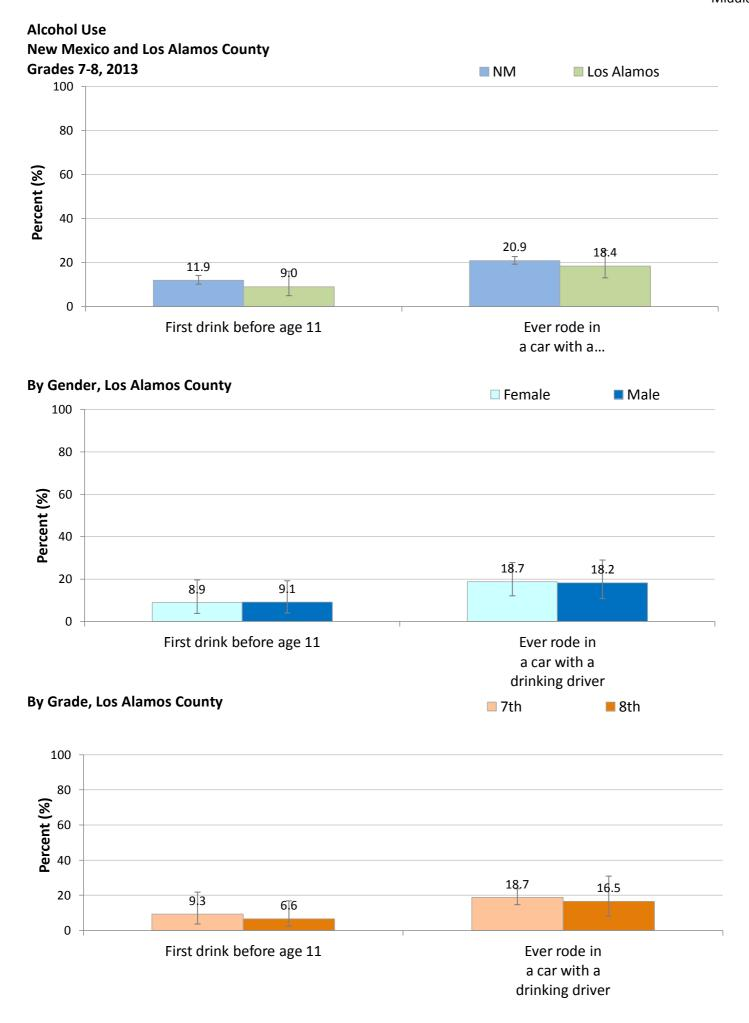


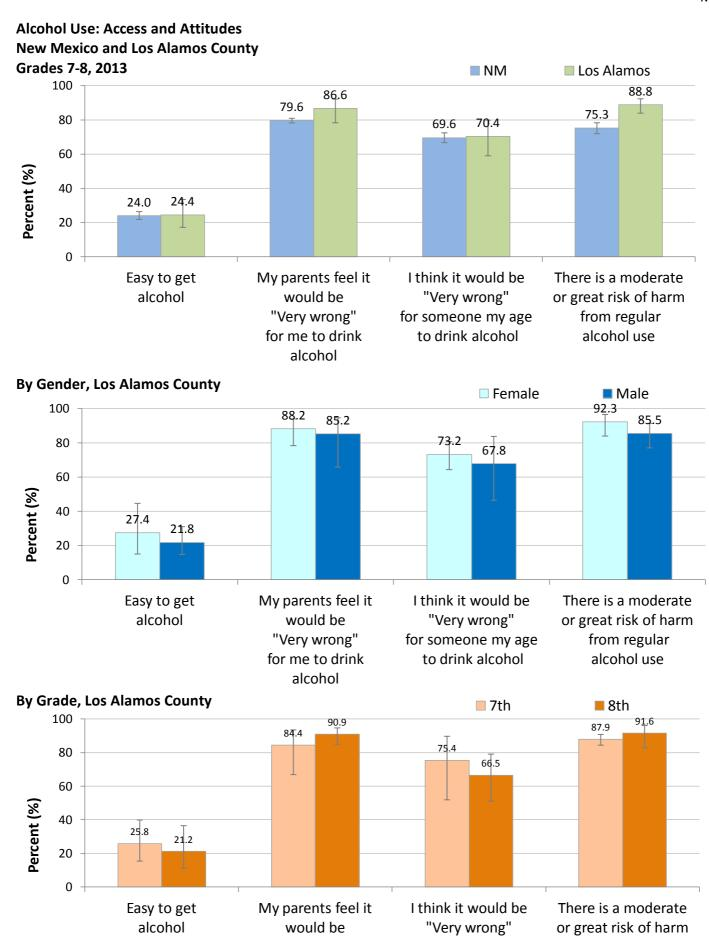












for someone my age

to drink alcohol

from regular

alcohol use

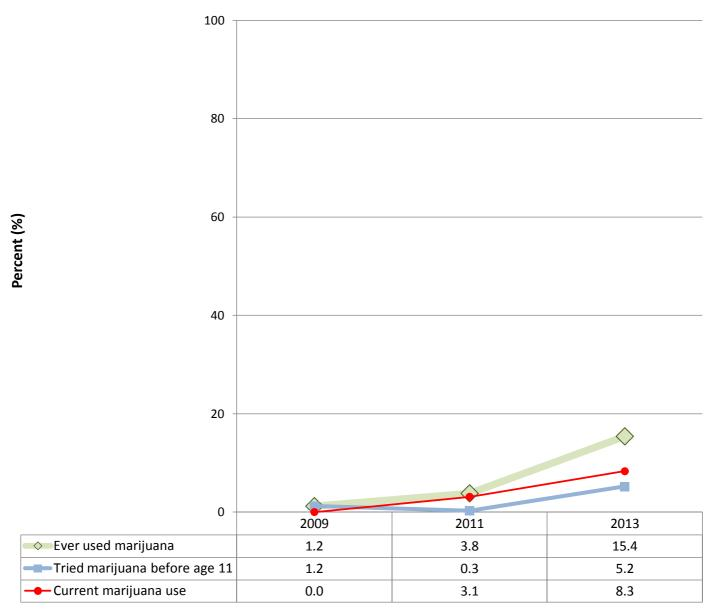
"Very wrong"

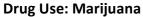
for me to drink

alcohol

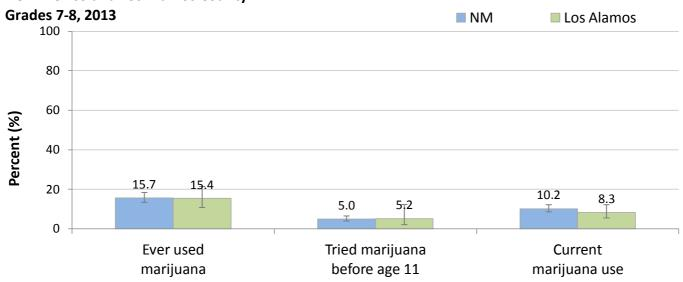
Drug Use: Marijuana

Drug Use: Marijuana Indicators by Year, Los Alamos County Grades 7-8, 2009-2013

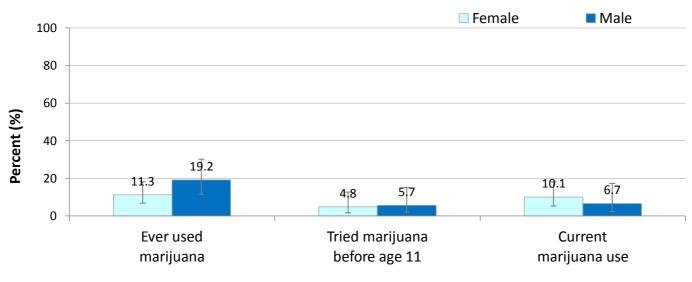


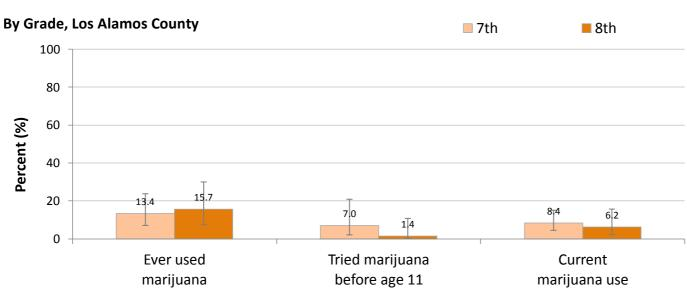






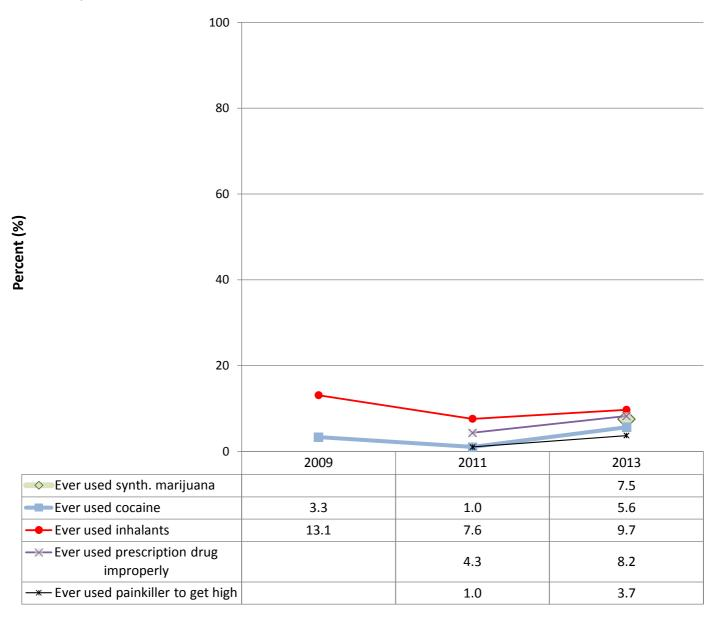
By Gender, Los Alamos County

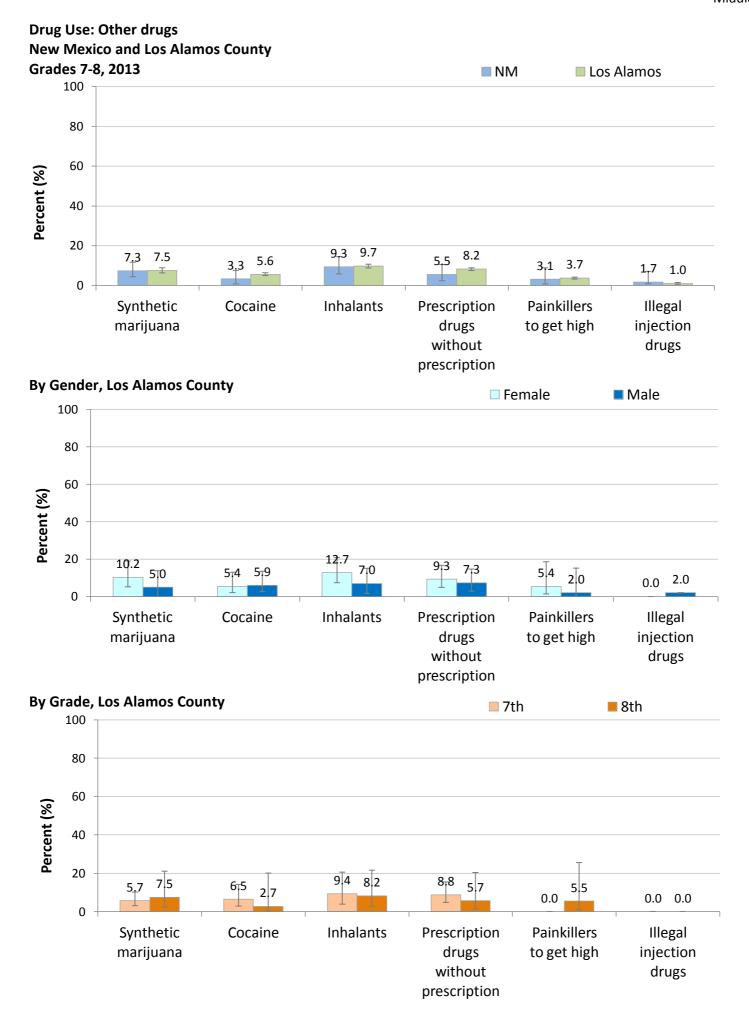




Drug Use

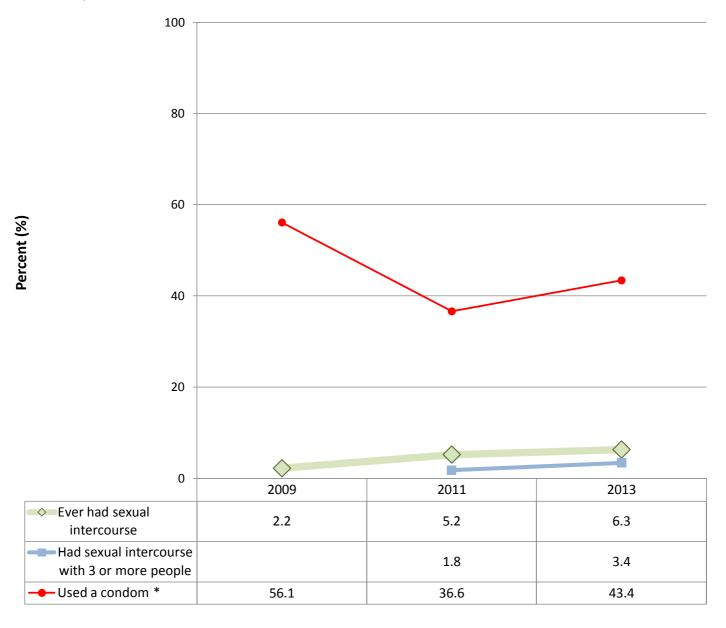
Drug Use Indicators by Year, Los Alamos County Grades 7-8, 2009-2013



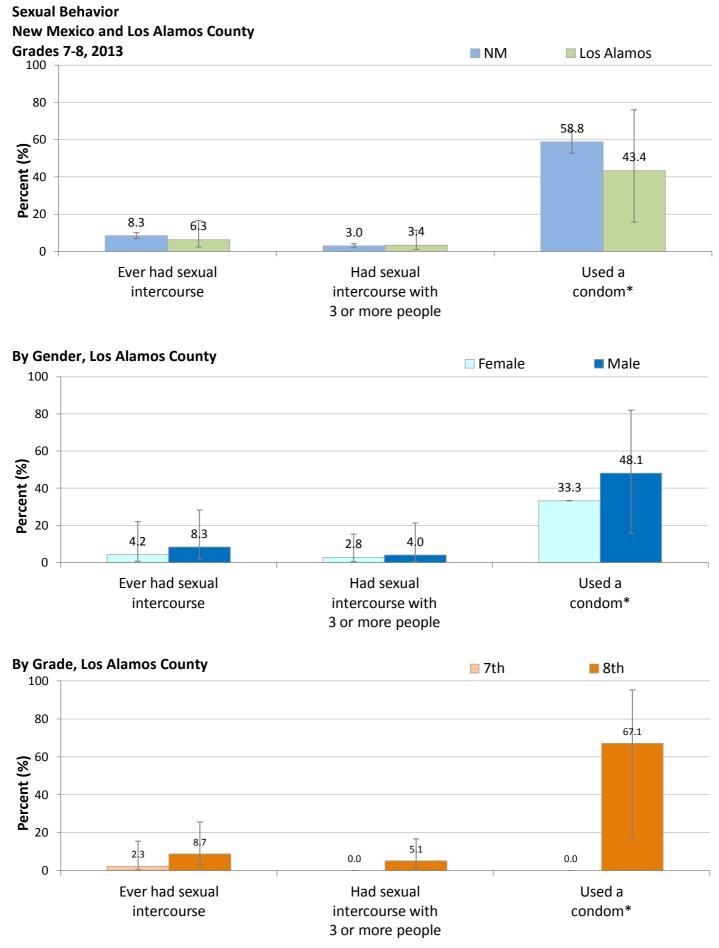


Sexual Behavior

Sexual Behavior Indicators by Year, Los Alamos County Grades 7-8, 2009-2013



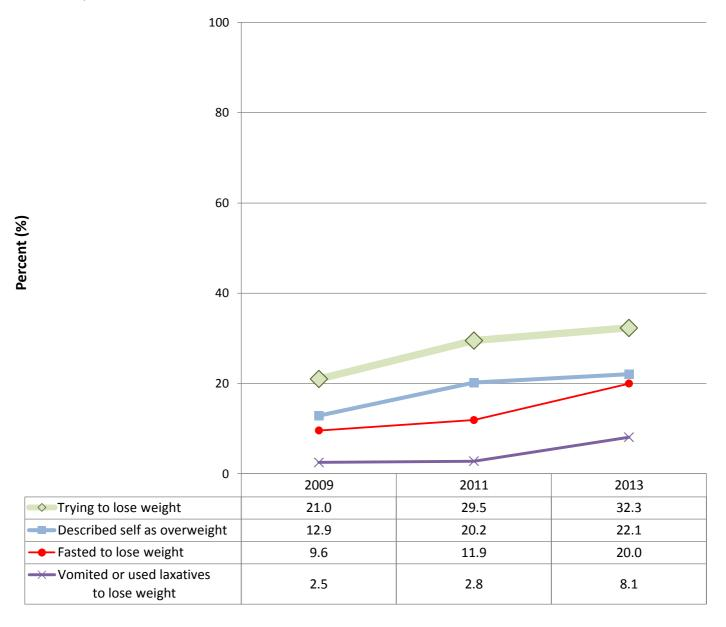
^{*} Of those who ever had sexual intercourse, the last time they had sexual intercourse.



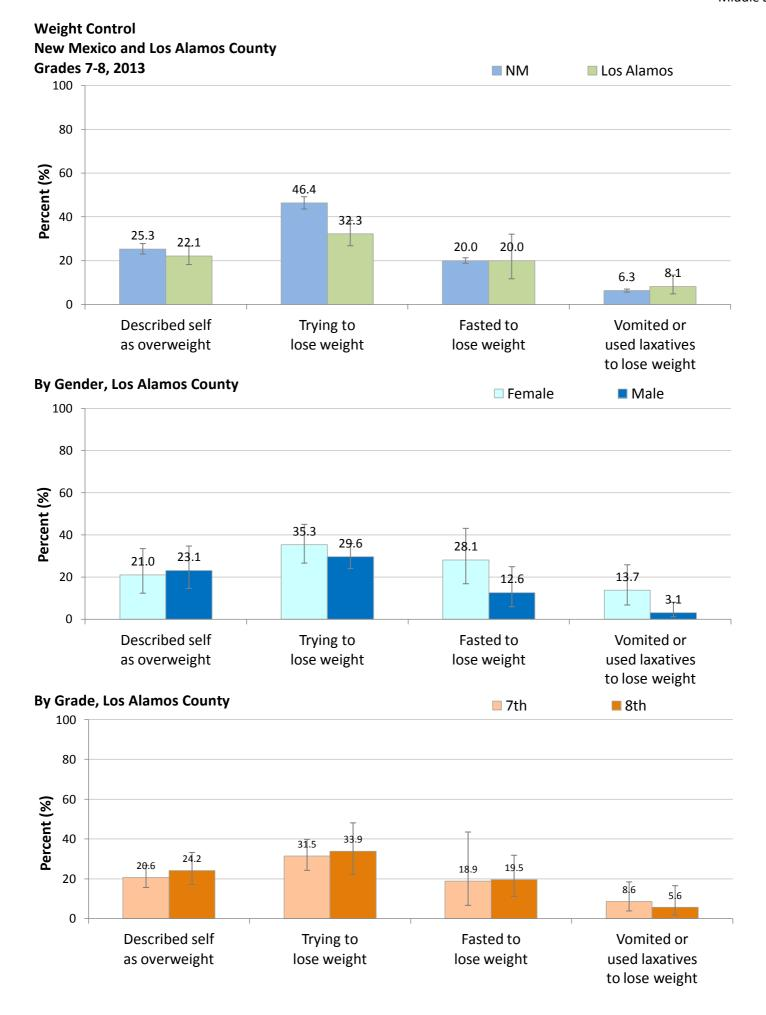
^{*} Of those who ever had sexual intercourse, the last time they had sexual intercourse.

Weight Control

Weight Control Indicators by Year, Los Alamos County Grades 7-8, 2009-2013

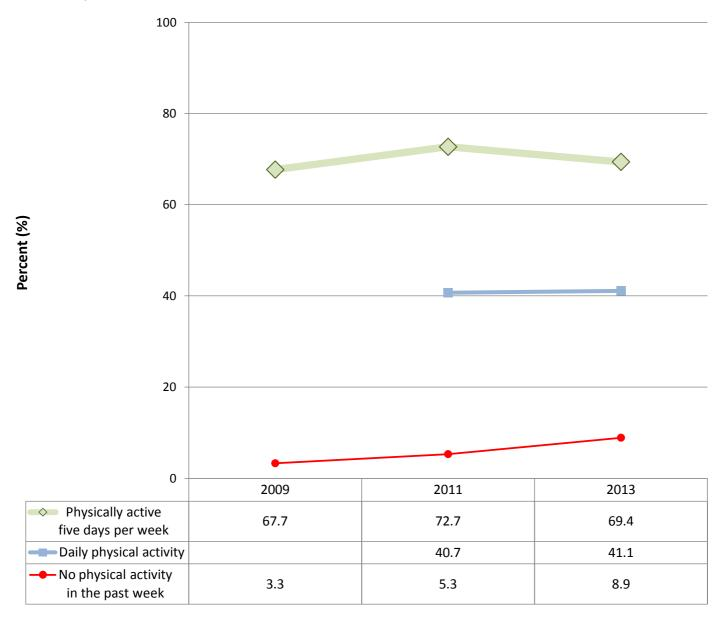


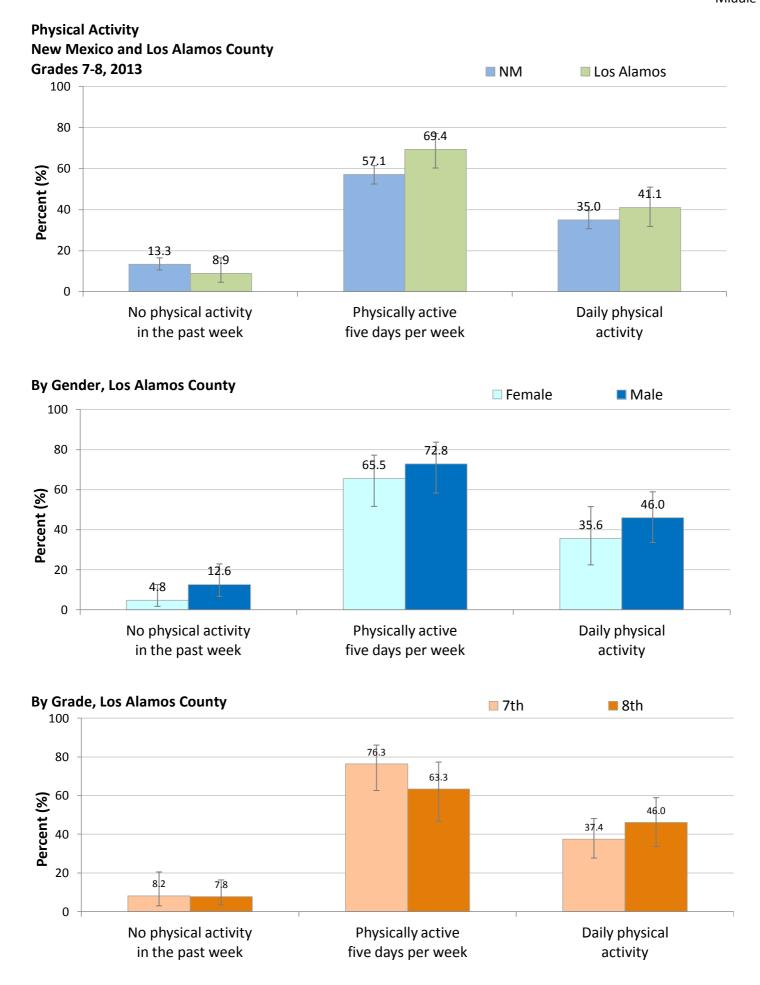
^{*} Of those who ever had sexual intercourse, the last time they had sexual intercourse.



Physical Activity

Physical Activity Indicators by Year, Los Alamos County Grades 7-8, 2009-2013

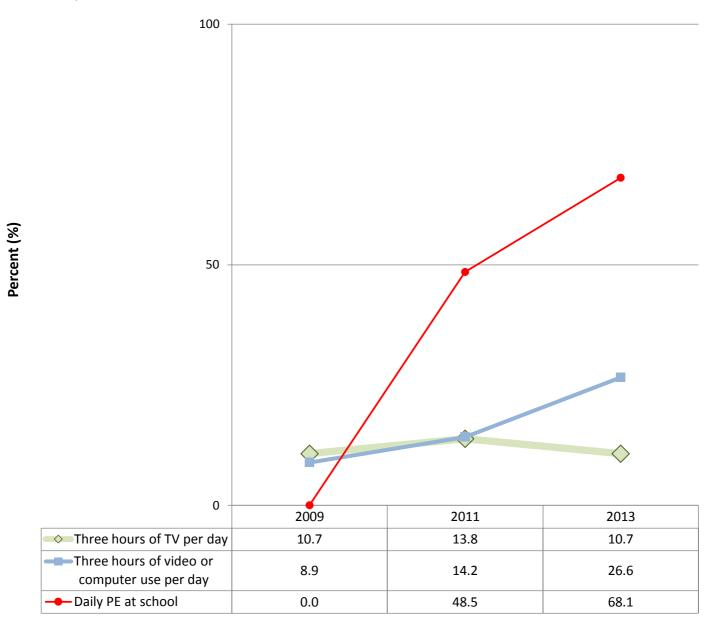


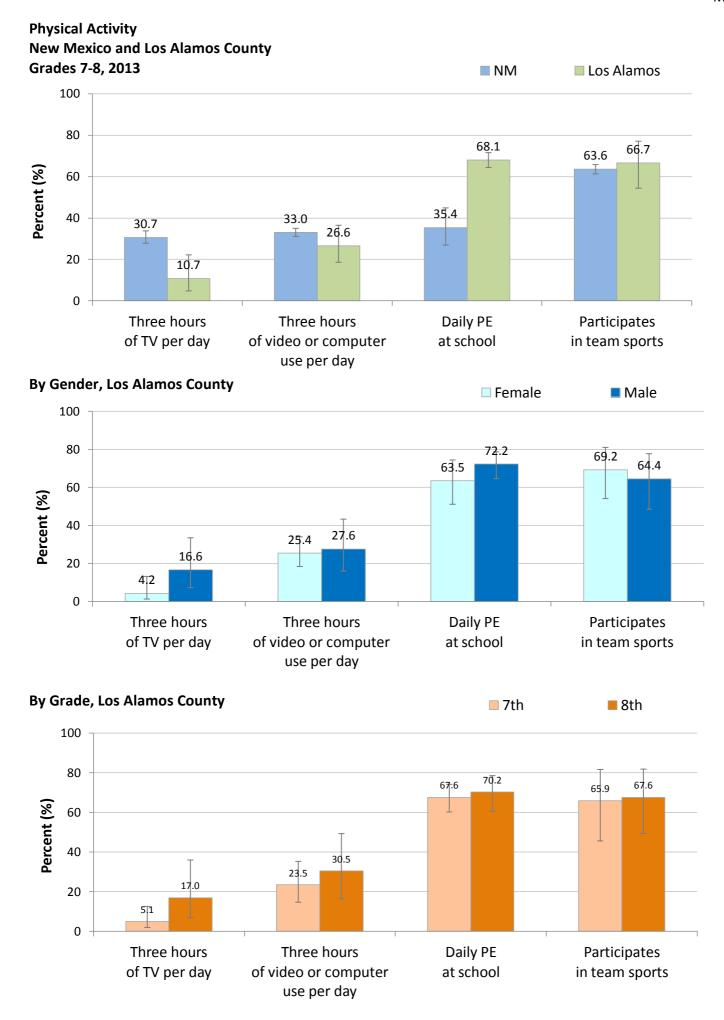


Physically active: A total of 60 minutes per day of physical activity.

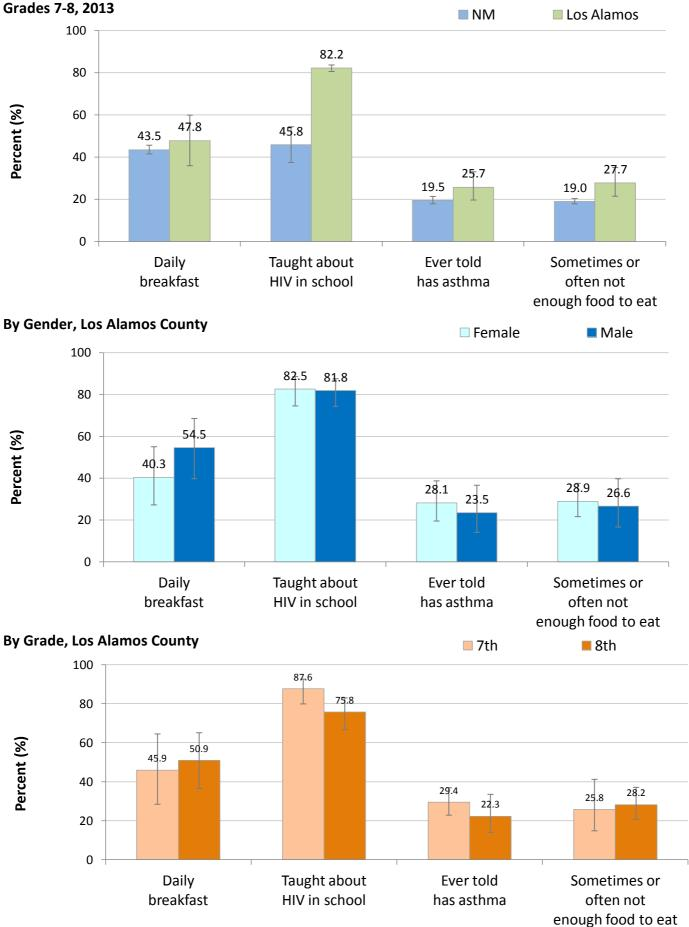
Physical Activity

Physical Activity Indicators by Year, Los Alamos County Grades 7-8, 2009-2013



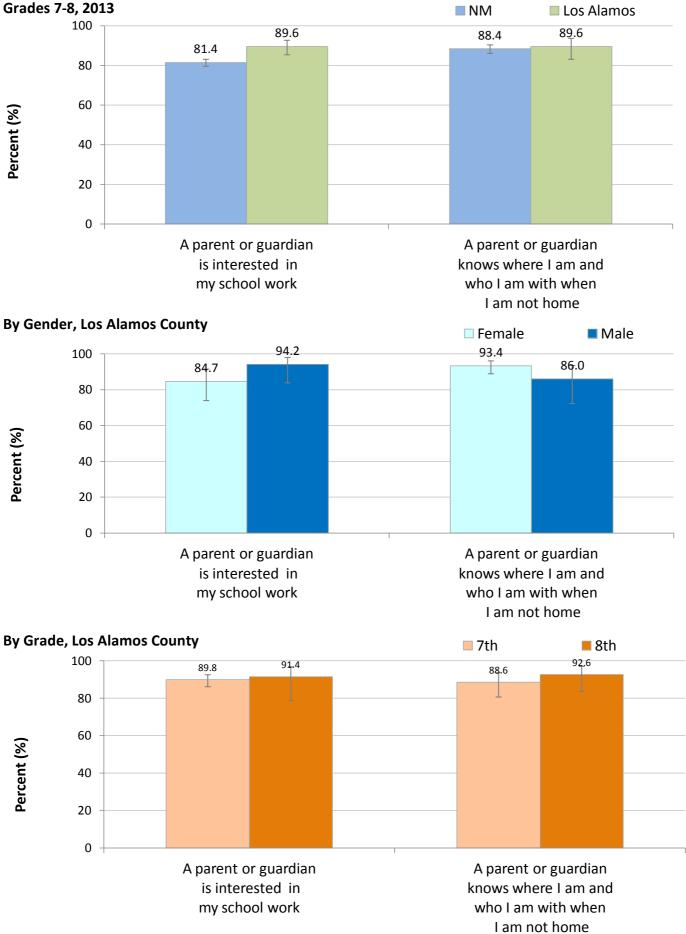


Other Health-Related Topics New Mexico and Los Alamos County Grades 7.8, 2012

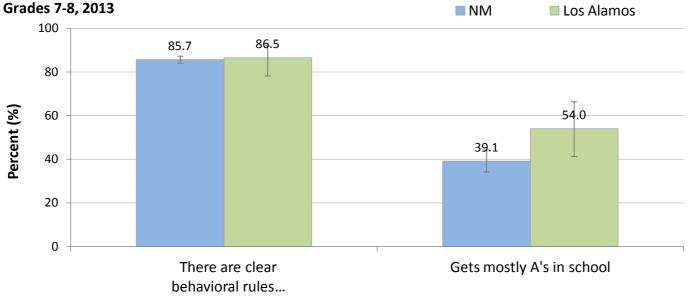


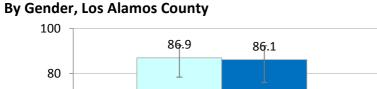
Resiliency/Protective Factors

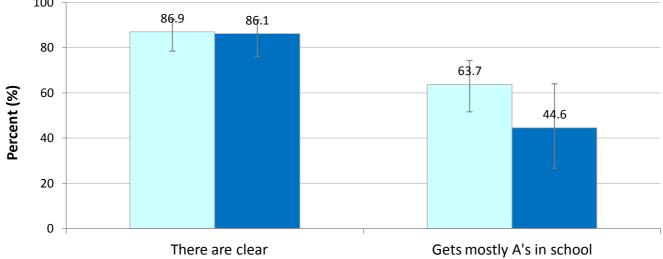
Resiliency/Protective Factors: In the home New Mexico and Los Alamos County



Resiliency/Protective Factors: In the school **New Mexico and Los Alamos County**



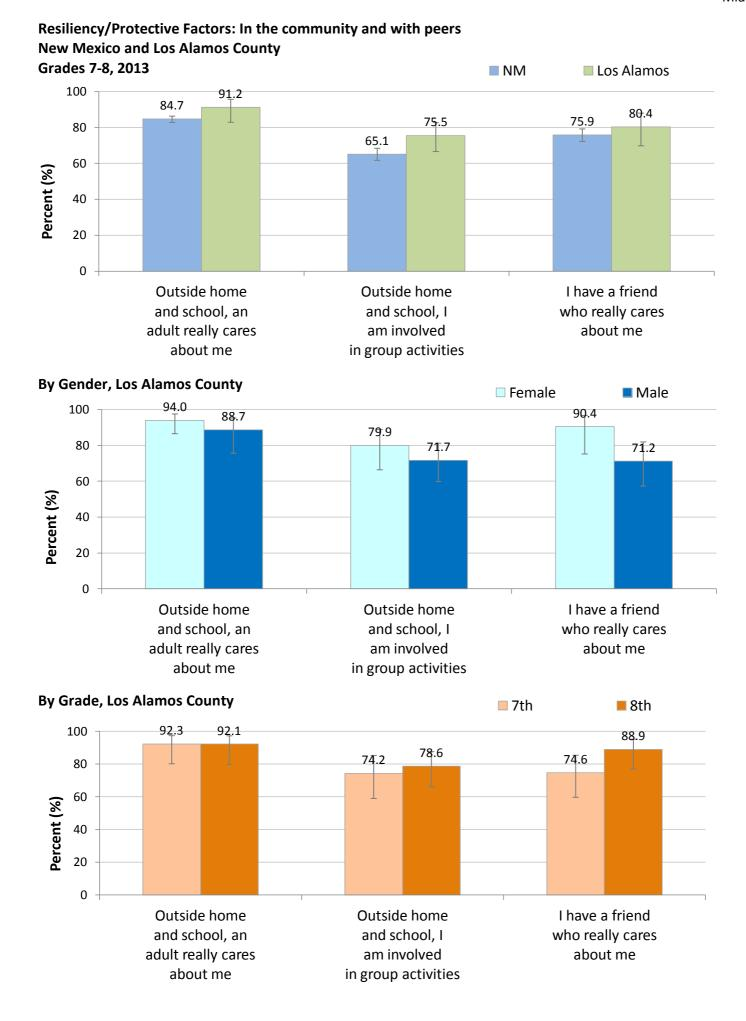




Female

Male

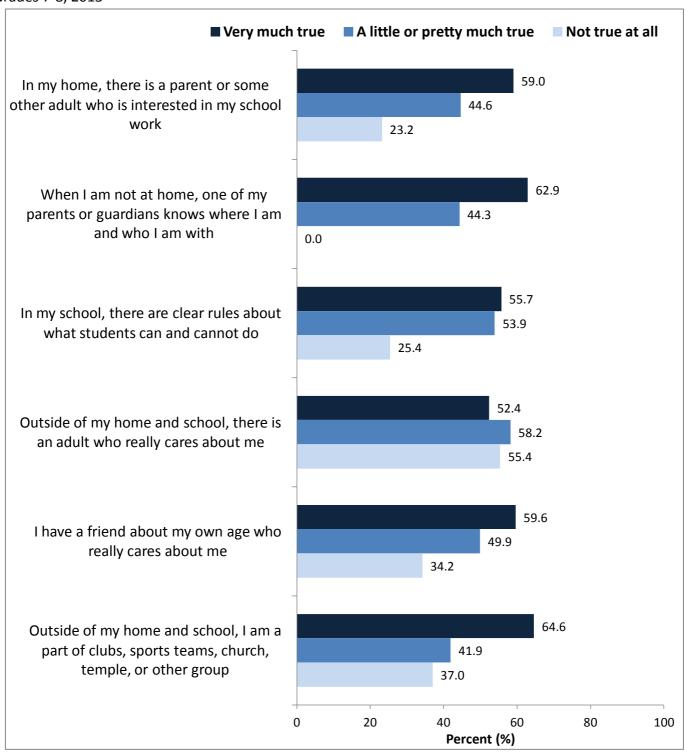




Relationship Between Selected Risk Behaviors and Resiliency/Protective Factors

Got mostly A's in school

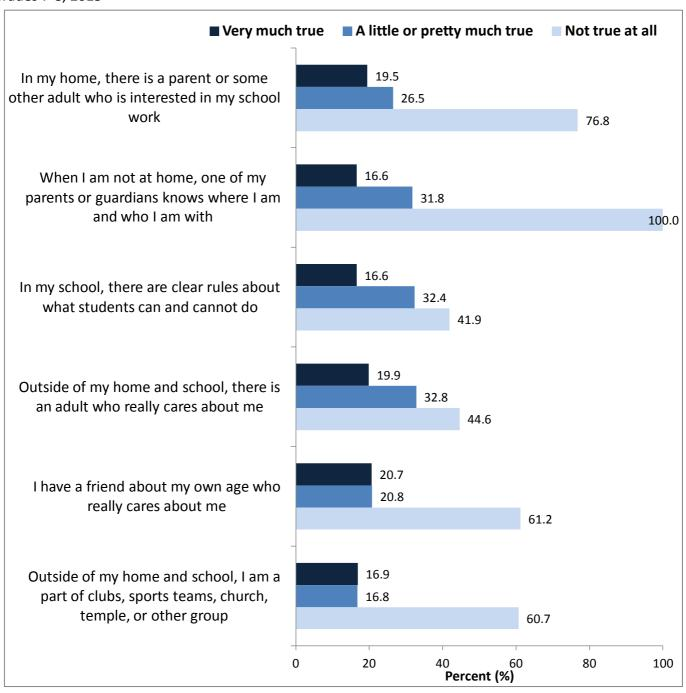
by Selected Resiliency Factors Los Alamos County Grades 7-8, 2013



- Of those who said it was 'Very much true' that a parent or other adult was interested in their school work, 59.0% got mostly A's in school
- Of those who said it was 'A little or pretty much true' that a parent or other adult was interested in their school work, 44.6% got mostly A's in school
- Of those who said it was 'Not true at all' that a parent or other adult was interested in their school work, 23.2% got mostly A's in school

Ever thought about killing self

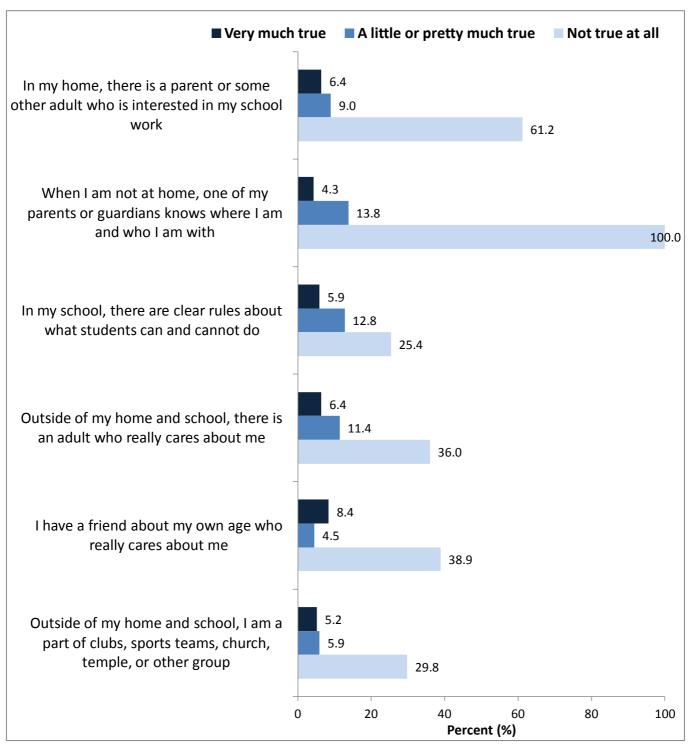
by Selected Resiliency Factors Los Alamos County Grades 7-8, 2013



- Of those who said it was 'Very much true' that a parent or other adult was interested in their school work, 19.5% ever seriously thought about killing themselves.
- Of those who said it was 'A little or pretty much true' that a parent or other adult was interested in their school work, 26.5% ever seriously thought about killing themselves.
- Of those who said it was 'Not true at all' that a parent or other adult was interested in their school work, 76.8% ever seriously thought about killing themselves.

Ever attempted to kill self

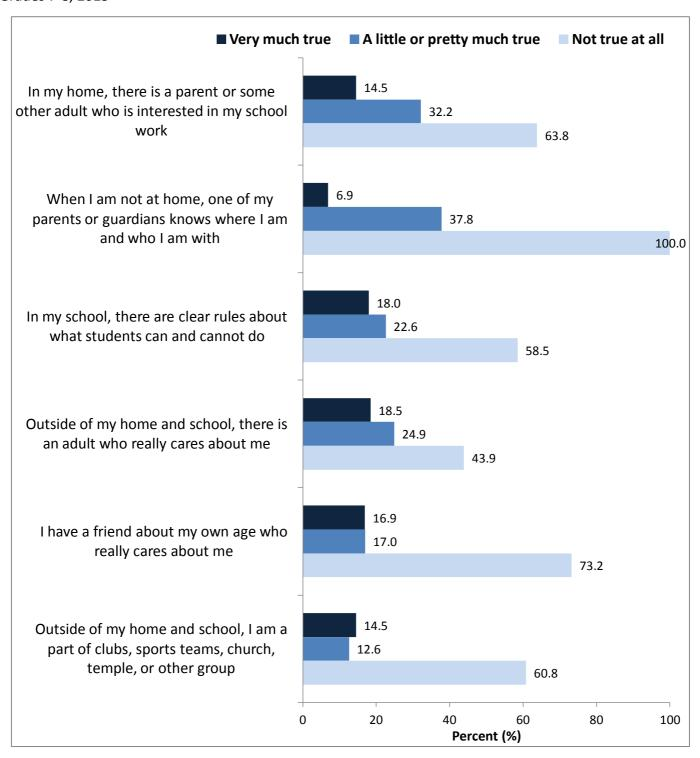
by Selected Resiliency Factors Los Alamos County Grades 7-8 2013



- Of those who said it was 'Very much true' that a parent or other adult was interested in their school work, 6.4% ever attempted to kill themselves.
- Of those who said it was 'A little or pretty much true' that a parent or other adult was interested in their school work, 9.0% ever attempted to kill themselves.
- Of those who said it was 'Not true at all' that a parent or other adult was interested in their school work, 61.2% ever attempted to kill themselves.

Ever tried cigarettes

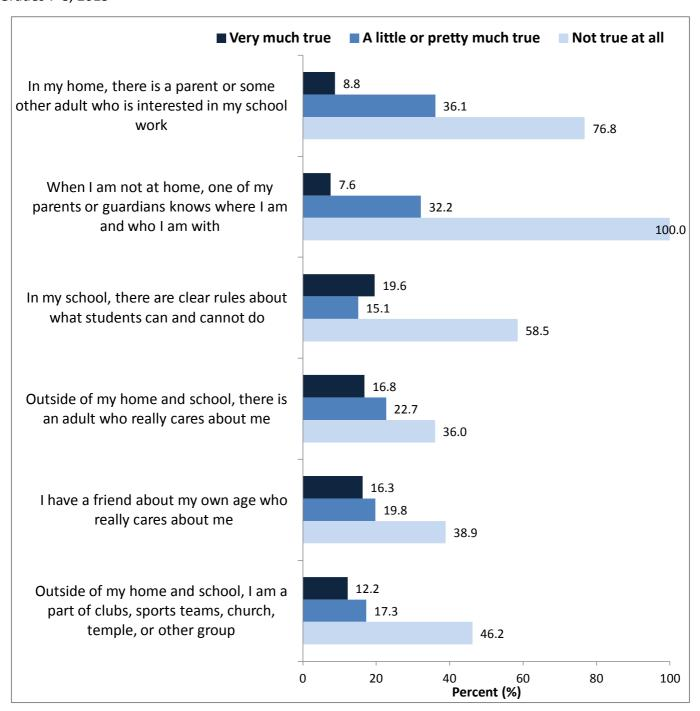
by Selected Resiliency Factors Los Alamos County Grades 7-8, 2013



- Of those who said it was 'Very much true' that a parent or other adult was interested in their school work, 14.5% ever tried smoking a cigarette.
- Of those who said it was 'A little or pretty much true' that a parent or other adult was interested in their school work, 32.2% ever tried smoking a cigarette.
- Of those who said it was 'Not true at all' that a parent or other adult was interested in their school work, 63.8% ever tried smoking a cigarette.

Ever had a drink of alcohol

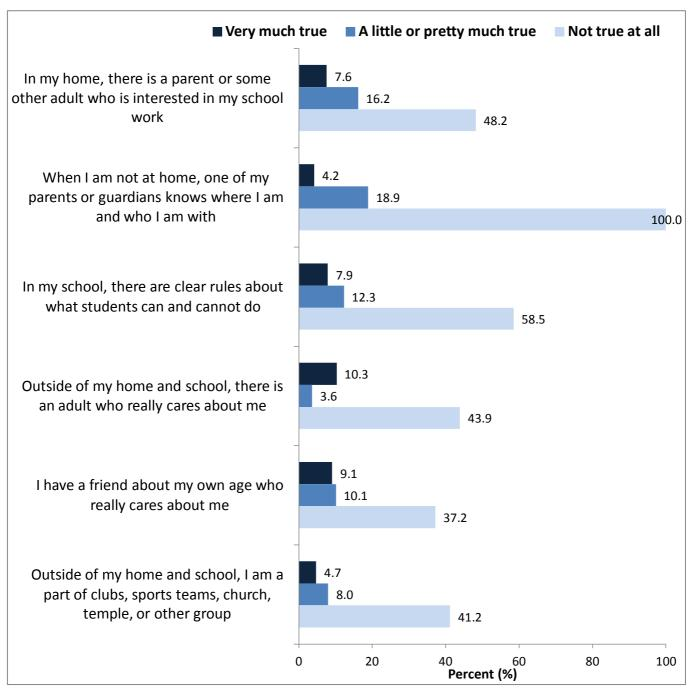
by Selected Resiliency Factors Los Alamos County Grades 7-8, 2013



- Of those who said it was 'Very much true' that a parent or other adult was interested in their school work, 8.8% ever had a drink of alcohol.
- Of those who said it was 'A little or pretty much true' that a parent or other adult was interested in their school work, 36.1% ever had a drink of alcohol.
- Of those who said it was 'Not true at all' that a parent or other adult was interested in their school work, 76.8% ever had a drink of alcohol.

Current drinking

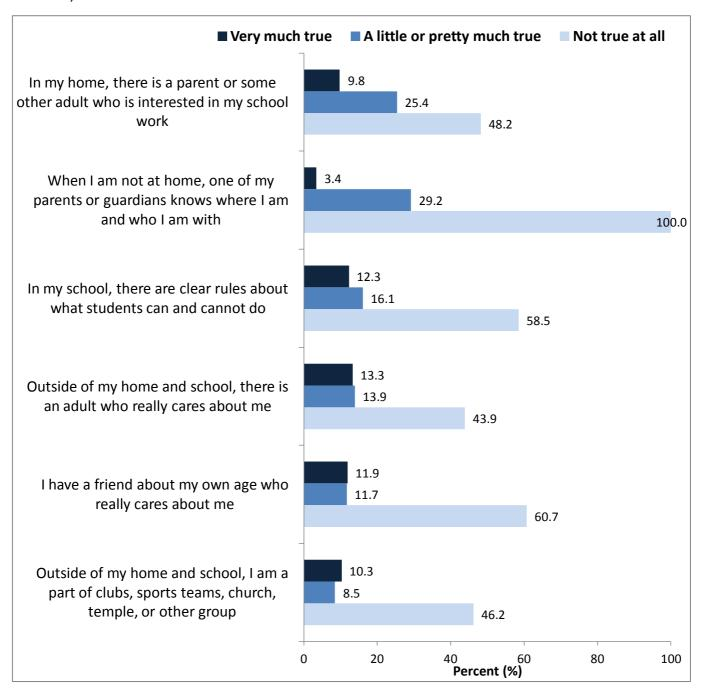
by Selected Resiliency Factors Los Alamos County Grades 7-8, 2013



- Of those who said it was 'Very much true' that a parent or other adult was interested in their school work, 7.6% engaged in current drinking.
- Of those who said it was 'A little or pretty much true' that a parent or other adult was interested in their school work, 16.2% engaged in current drinking.
- Of those who said it was 'Not true at all' that a parent or other adult was interested in their school work, 48.2% engaged in current drinking.

Ever used marijuana

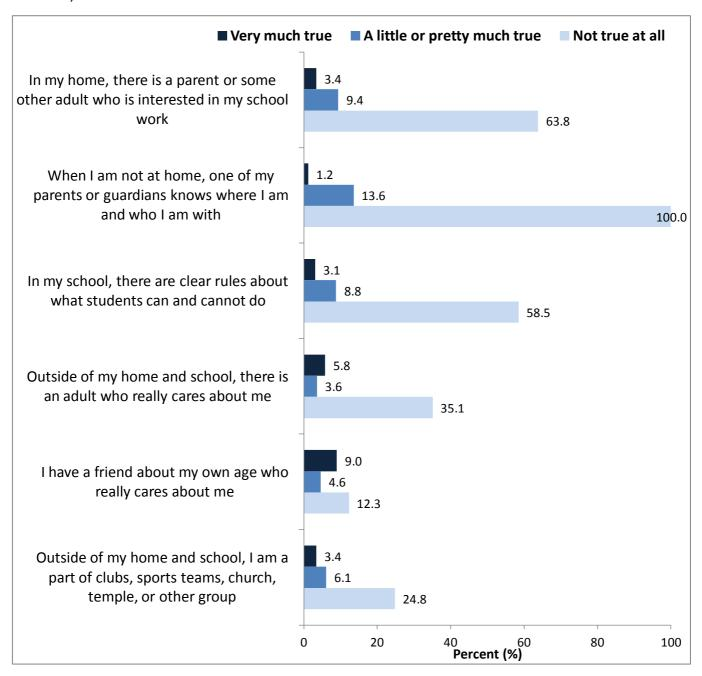
by Selected Resiliency Factors Los Alamos County Grades 7-8, 2013



- Of those who said it was 'Very much true' that a parent or other adult was interested in their school work, 9.8% ever used marijuana.
- Of those who said it was 'A little or pretty much true' that a parent or other adult was interested in their school work, 25.4% ever used marijuana.
- Of those who said it was 'Not true at all' that a parent or other adult was interested in their school work, 48.2% ever used marijuana.

Ever used synthetic marijuana

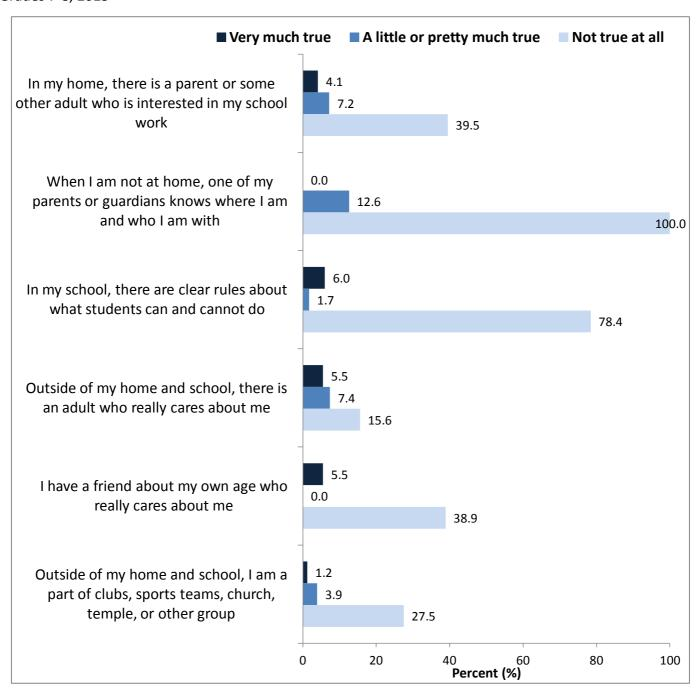
by Selected Resiliency Factors Los Alamos County Grades 7-8, 2013



- Of those who said it was 'Very much true' that a parent or other adult was interested in their school work, 3.4% ever used synthetic marijuana.
- Of those who said it was 'A little or pretty much true' that a parent or other adult was interested in their school work, 9.4% ever used synthetic marijuana.
- Of those who said it was 'Not true at all' that a parent or other adult was interested in their school work, 63.8% ever used synthetic marijuana.

Ever had sexual intercourse

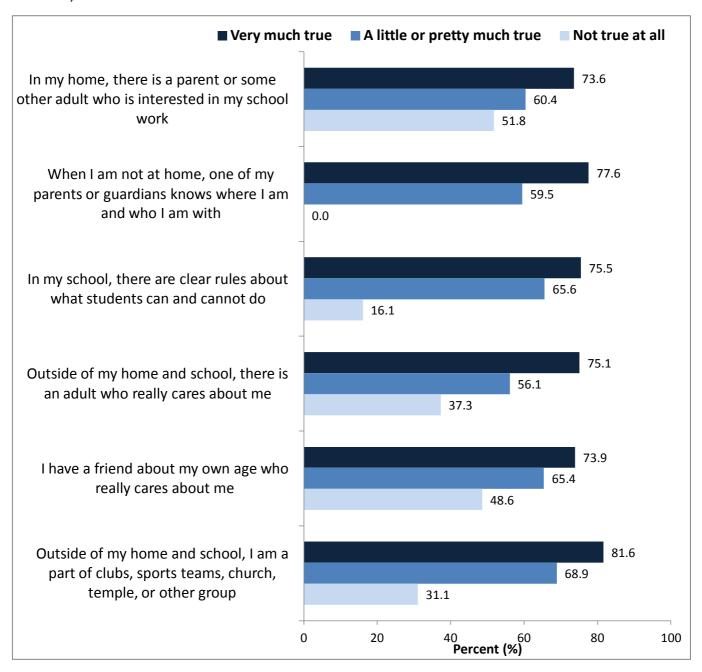
by Selected Resiliency Factors Los Alamos County Grades 7-8, 2013



- Of those who said it was 'Very much true' that a parent or other adult was interested in their school work, 4.1% ever had sexual intercourse.
- Of those who said it was 'A little or pretty much true' that a parent or other adult was interested in their school work, 7.2% ever had sexual intercourse.
- Of those who said it was 'Not true at all' that a parent or other adult was interested in their school work, 39.5% ever had sexual intercourse.

Physically active five days per week

by Selected Resiliency Factors Los Alamos County Grades 7-8, 2013



- Of those who said it was 'Very much true' that a parent or other adult was interested in their school work, 73.6% were physically active on at least five days per week.
- Of those who said it was 'A little or pretty much true' that a parent or other adult was interested in their school work, 60.4% were physically active on at least five days per week.
- Of those who said it was 'Not true at all' that a parent or other adult was interested in their school work, 51.8% were physically active on at least five days per week.

Appendix A Questionnaire with Results

${\bf 2013~Middle~School~Question naire}$

NM YRRS

Los Alamos County

	Number of	
	responses	<u>%</u>
1. How old are you?		
A. 10 years old or younger	1	0.7%
B. 11 years old	1	0.7%
C. 12 years old	54	39.1%
D. 13 years old	68	49.3%
E. 14 years old	14	10.1%
F. 15 years old	0	0.0%
G. 16 years old or older	0	0.0%
2. What is your sex?		
A. Female	75	54.3%
B. Male	63	45.7%
3. In what grade are you?		
A. 6th grade	0	0.0%
B. 7th grade	76	57.6%
C. 8th grade	61	52.6%
D. Ungraded or other grade	1	0.9%
4. Are you Hispanic or Latino?		
A. Yes	40	30.3%
B. No	92	69.7%
5. What is your race? (Select one or more responses.)		
A. American Indian or Alaska Native	12	10.3%
B. Asian	10	8.6%
C. Black or African American	3	2.6%
D. Native Hawaiian or Other Pacific Islander	3	2.6%
E. White	99	85.3%

	Weighted	
	Percent (%)	(95% CI)
6. During the past 12 months, how would you describe your grades in school?	<u>(70)</u>	<u>(20 / 0 C1)</u>
A. Mostly A's	51.9	(39.4-64.0)
B. Mostly B's	29.2	(21.5-38.2)
C. Mostly C's	8.6	(6.0-12.2)
D. Mostly D's	3.5	(1.5-8.0)
E. Mostly F's	2.8	(0.7-10.7)
F. None of these grades	0.0	()
G. Not sure	4.0	(2.5-6.5)
7. Which one of these groups best describes you?		
A. American Indian or Alaska Native	3.5	(1.8-6.8)
B. Asian	5.0	(2.6-9.5)
C. Black or African American	2.8	(0.7-10.6)
D. Hispanic or Latino	22.9	(15.6-32.3)
E. Native Hawaiian or Other Pacific Islander	0.7	(0.1-5.2)
F. White	65.0	(54.5-74.2)
Personal Safety		
The next 3 questions ask about personal safety.		
8. When you ride a bicycle, how often do you wear a helmet?		
A. I do not ride a bicycle	14.1	(8.3-23.0)
B. Never wear a helmet	20.4	(15.4-26.6)
C. Rarely wear a helmet	12.3	(7.1-20.6)
D. Sometimes wear a helmet	6.3	(3.6-10.7)
E. Most of the time wear a helmet	20.2	(16.3-24.9)
F. Always wear a helmet	26.7	(18.6-36.6)
9. How often do you wear a seat belt when riding in a car?		
A. Never	1.0	(0.2-6.2)
B. Rarely	3.0	(1.1-7.6)
C. Sometimes	4.3	(1.3-12.9)
D. Most of the time	28.8	(19.8-39.7)
E. Always	63.0	(50.3-74.1)

10. Have you ever ridden in a car driven by someone who had been drinking alcohol?		
A. Yes	18.4	(13.0-25.5)
B. No	65.2	(58.4-71.3)
C. Not sure	16.4	(12.7-21.0)
Violence-Related Behaviors		
The next 2 questions ask about violence-related behaviors.		
11. Have you ever carried a weapon, such as a gun, knife, or club?		
A. Yes	45.0	(34.0-56.5)
B. No	55.0	(43.5-66.0)
12. Have you ever been in a physical fight?		
A. Yes	40.4	(28.8-53.1)
B. No	59.6	(46.9-71.2)
Bullying		
The next 2 questions ask about bullying. Bullying is when 1 or more students tease, threaten, spread rumors about, hit, shove, or hurt another student over and over again. It is not bullying when 2 students of about the same strength or power argue or fight or tease each other in a friendly way.		
13. Have you ever been bullied on school property?		
A. Yes	45.2	(34.3-56.5)
B. No	54.8	(43.5-65.7)
14. Have you ever been electronically bullied? (Count being bullied through e-mail, chat rooms, instant messaging, Web sites, or texting.)		
A. Yes	26.4	(18.4-36.2)
B. No	73.6	(63.8-81.6)
Sadness and Attempted Suicide		
The next 3 questions ask about attempted suicide. Sometimes people feel so depressed about the future that they may consider attempting suicide or killing themselves.		
15 Have you ever seriously thought about killing yourself?		
A. Yes	23.4	(15.0-34.6)
B. No	76.6	(65.4-85.0)

		Wildaic
16 Have you ever made a plan about how you would kill yourself?		
A. Yes	18.1	(13.3-24.3)
B. No	81.9	(75.7-86.7)
17. Have you ever tried to kill yourself?		
A. Yes	9.3	(4.2-19.4)
B. No	90.7	(80.6-95.8)
<u>Tobacco Use</u>		
The next 17 questions ask about tobacco use.		
18. Have you ever tried cigarette smoking, even one or two puffs?		
A. Yes	21.2	(15.6-28.1)
B. No	78.8	(71.9-84.4)
19. How old were you when you smoked a whole cigarette for the first time?		
A. I have never smoked a whole cigarette	82.3	(71.8-89.5)
B. 8 years old or younger	2.8	(1.1-7.0)
C. 9 years old	3.0	(0.6-14.1)
D. 10 years old	1.7	(0.2-11.2)
E. 11 years old	1.8	(0.5-5.6)
F. 12 years old	2.1	(0.9-4.8)
G. 13 years old or older	6.3	(2.4-15.6)
20. About how many cigarettes have you smoked in your entire life?		
B. 1 or more puffs but never a whole cigarette	79.7	(72.7-85.3)
C. 1 cigarette	4.9	(2.5-9.2)
D. 2 to 5 cigarettes	2.5	(0.6-9.9)
E. 6 to 15 cigarettes (about ½ a pack total)	5.6	(2.5-12.3)
F. 16 to 25 cigarettes (about 1 pack total)	2.0	(0.8-5.1)
G. 26 to 99 cigarettes (more than 1 pack, but less than 5 packs)	1.0	(0.1-6.4)
H. 100 or more cigarettes (5 or more packs)	1.3	(0.2-8.5)
A. 0 cigarettes	3.0	(0.8-11.0)
21. During the past 30 days, on how many days did you smoke cigarettes?		
A. 0 days	91.8	(83.8-96.1)
B. 1 or 2 days	1.7	(0.3-10.3)
C. 3 to 5 days	0.7	(0.1-5.1)
D. 6 to 9 days	0.7	(0.1-4.0)
E. 10 to 19 days	3.4	(1.3-8.7)
F. 20 to 29 days	0.0	()
G. All 30 days	1.7	(0.5-5.9)

22. Have you ever smoked cigarettes daily, that is, at least one cigarette every day for 30 days?		
A. Yes	4.5	(1.7-11.7)
B. No	95.5	(88.3-98.3)
23. During the past 30 days, on how many days did you smoke cigarettes on school property?		
A. 0 days	98.0	(93.0-99.5)
B. 1 or 2 days	0.7	(0.1-4.2)
C. 3 to 5 days	0.7	(0.1-4.4)
D. 6 to 9 days	0.7	(0.1-4.4)
E. 10 to 19 days	0.0	()
F. 20 to 29 days	0.0	()
G. All 30 days	0.0	()
24. During the past 30 days, how did you usually get your own cigarettes? (Select only one response.)		
A. I did not smoke cigarettes during the past 30 days	91.6	(83.1-96.1)
B. I bought them in a store such as a convenience store, supermarket, discount store,		
or gas station	0.0	()
C. I bought them from a vending machine	0.0	()
D. I gave someone else money to buy them for me	2.8	(0.7-10.7)
E. I borrowed (or bummed) them from someone else	1.8	(0.4-7.3)
F. A person 18 years old or older gave them to me	0.7	(0.1-4.5)
G. I took them from a store or family member	1.7	(0.5-6.2)
H. I got them some other way	1.4	(0.4-4.2)
25. During the past 30 days, what brand of cigarettes did you usually smoke? (Select only one response.)		
A. I did not smoke cigarettes during the past 30 days	88.1	(81.8-92.5)
B. I do not have a usual brand	4.2	(1.8-9.4)
C. Camel	1.3	(0.4-4.5)
D. Marlboro	4.6	(1.5-12.9)
E. Newport	0.0	()
F. Virginia Slims	0.0	()
G. GPS, Basic, or Doral	0.0	()
H. Some other brand	1.7	(0.4-7.2)

26. During the past 30 days, how many times have you seen or heard commercials on TV, the Internet, or on the radio about the dangers of cigarette smoking?		
A. 0 times	36.9	(26.6-48.7)
B. 1 to 3 times during the past 30 days	36.2	(24.6-49.6)
C. 1 to 3 times during the past week	17.1	(24.0-47.0) $(10.4-26.9)$
D. Daily or almost daily	5.7	(2.0-15.1)
E. More than once a day	4.0	(1.3-11.5)
E. Wore than once a day	4.0	(1.3-11.3)
27. During the past 12 months, did you ever try to quit smoking cigarettes?		
A. I did not smoke during the past 12 months	85.7	(78.3-90.8)
B. Yes	6.9	(2.4-18.1)
C. No	7.4	(4.1-13.1)
28. During the past 30 days, on how many days did you smoke cigars, cigarillos, or little		
cigars?		
A. 0 days	96.4	(90.3-98.7)
B. 1 or 2 days	0.6	(90.3-96.7) $(0.1-3.7)$
C. 3 to 5 days	0.7	(0.1-3.7) $(0.1-4.4)$
D. 6 to 9 days	0.7	(0.1-4.4) ()
E. 10 to 19 days	0.0	(0.1-4.4)
F. 20 to 29 days	0.7	(0.1-4.4) $(0.1-5.0)$
G. All 30 days	1.0	(0.1-3.0) $(0.2-6.5)$
G. 7 III 30 talys	1.0	(0.2-0.3)
29. During the past 30 days, on how many days did you use chewing tobacco, snuff, or dip, such as Redman, Levi Garrett, Beechnut, Skoal, Skoal Bandits, or Copenhagen?		
A. 0 days	97.0	(89.6-99.2)
B. 1 or 2 days	0.0	()
C. 3 to 5 days	0.7	(0.1-4.4)
D. 6 to 9 days	0.7	(0.1-4.4)
E. 10 to 19 days	0.0	()
F. 20 to 29 days	0.7	(0.1-4.4)
G. All 30 days	1.0	(0.2-6.4)
30. During the past 7 days, on how many days were you in the same room with someone who was smoking cigarettes?		
A. 0 days	64.7	(53.9-74.2)
B. 1 or 2 days	20.0	(16.9-23.4)
C. 3 or 4 days	5.0	(1.8-13.2)
D. 5 or 6 days	2.8	(1.3-6.3)
E. 7 days	7.5	(3.7-14.6)

31. Do you think smoke from other people's cigarettes is harmful to you?		
A. Definitely yes	54.6	(44.8-64.1)
B. Probably yes	34.8	(27.6-42.8)
C. Probably not	6.9	(3.5-13.0)
D. Definitely not	3.7	(2.0-6.8)
32. Do you think that you will try smoking a cigarette soon?		
A. I have already tried smoking cigarettes	14.5	(9.5-21.3)
B. Yes	4.2	(2.2-7.9)
C. No	81.3	(75.2-86.2)
33. Do you think you will smoke a cigarette at anytime during the next year?		
A. Definitely yes	5.7	(2.6-12.0)
B. Probably yes	4.4	(2.1-8.9)
C. Probably not	11.3	(7.2-17.3)
D. Definitely not	78.6	(70.5-85.0)
34. If one of your best friends offered you a cigarette, would you smoke it?		
A. Definitely yes	3.0	(1.1-7.6)
B. Probably yes	6.1	(3.1-11.6)
C. Probably not	14.3	(7.1-26.6)
D. Definitely not	76.6	(63.4-86.1)
Alcohol		
The next 8 questions ask about drinking alcohol. This includes drinking beer, wine, wine coolers, and liquor such as rum, gin, vodka, or whiskey. For these questions, drinking alcohol does not include drinking a few sips of wine for religious purposes.		
35. Have you ever had a drink of alcohol, other than a few sips?		
A. Yes	18.9	(12.4-27.6)
B. No	81.1	(72.4-87.6)
36. How old were you when you had your first drink of alcohol other than a few sips?		
A. I have never had a drink of alcohol other than a few sips	80.4	(70.9-87.4)
B. 8 years old or younger	5.8	(3.1-10.6)
C. 9 years old	1.3	(0.2-8.3)
D. 10 years old	1.9	(0.4-8.2)
E. 11 years old	1.8	(0.4-7.3)
F. 12 years old	3.6	(1.4-9.1)
G. 13 years old or older	5.2	(2.4-10.8)

37. During the past 30 days, on how many days did you have at least one drink of		
alcohol?	88.5	(90.2.02.6)
A. 0 days B. 1 or 2 days	6.4	(80.2-93.6) (3.4-12.0)
C. 3 to 5 days	1.7	(3.4-12.0) $(0.4-7.0)$
D. 6 to 9 days	0.7	(0.4-7.0) $(0.1-5.0)$
E. 10 to 19 days	1.7	(0.1-5.0) $(0.5-5.6)$
•		
F. 20 to 29 days	0.0	()
G. All 30 days	1.0	(0.2-6.4)
38. During the past 30 days, on how many days did you have 5 or more drinks of alcohol in a row, that is, within a couple of hours?		
A. 0 days	94.3	(89.5-97.0)
B. 1 day	2.4	(1.0-5.4)
C. 2 days	1.7	(0.4-6.7)
D. 3 to 5 days	0.0	()
E. 6 to 9 days	0.0	()
F. 10 to 19 days	0.0	()
G. 20 or more days	1.7	(0.5-5.5)
39. If you wanted to get some beer, wine, or hard liquor (for example, vodka, whiskey, or gin), how easy would it be for you to get?		
A. Very hard	48.6	(41.7-55.5)
B. Sort of hard	27.0	(20.1-35.2)
C. Sort of easy	14.8	(8.3-25.1)
D. Very easy	9.6	(6.1-14.8)
40. How wrong do your parents feel it would be for you to drink alcohol (beer, wine, or hard liquor) regularly?		
A. Very wrong	86.6	(78.3-92.1)
B. Wrong	9.6	(4.5-19.5)
C. A little bit wrong	2.1	(0.8-5.5)
D. Not wrong at all	1.7	(0.5-5.6)
41. How wrong do you think it is for someone your age to drink alcohol (beer, wine, or hard liquor) regularly?		
A. Very wrong	70.4	(59.0-79.8)
B. Wrong	20.8	(13.5-30.7)
C. A little bit wrong		
C. 11 little of wrong	7.2	(3.8-13.3)

 42. How much do you think people risk harming themselves (physically or in other ways) if they have one or two drinks of beer, wine, or hard liquor nearly every day? A. No risk B. Slight risk C. Moderate risk D. Great risk 	1.0 10.2 33.8 55.0	(0.2-6.2) (7.2-14.2) (25.6-43.1) (43.0-66.5)
Marijuana and other Drug Use The part 8 questions sell shout marijuane use and other drug use. Marijuane also is		
The next 8 questions ask about marijuana use and other drug use. Marijuana also is called grass or pot.		
43. Have you ever used marijuana?		
A. Yes	15.4	(10.8-21.4)
B. No	84.6	(78.6-89.2)
44. How old were you when you tried marijuana for the first time?		
A. I have never tried marijuana	84.5	(78.3-89.2)
B. 8 years old or younger	1.8	(0.5-6.1)
C. 9 years old	2.8	(0.5-13.5)
D. 10 years old	0.6	(0.1-4.3)
E. 11 years old	1.3	(0.2-7.5)
F. 12 years old	5.7	(2.9-10.8)
G. 13 years old or older	3.3	(1.5-7.0)
45. During the past 30 days, how many times did you use marijuana?		
A. 0 times	91.7	(87.8-94.5)
B. 1 or 2 times	2.4	(0.7-8.2)
C. 3 to 9 times	1.5	(0.2-10.3)
D. 10 to 19 times	3.3	(1.3-8.6)
E. 20 to 39 times	0.0	()
F. 40 or more times	1.0	(0.2-6.4)
46. Have you ever used "synthetic marijuana" (also called "K2" or "Spice")?		
A. Yes	7.5	(4.6-11.9)
B. No	92.5	(88.1-95.4)
47. 11		
47. Have you ever used any form of cocaine, including powder, crack, or freebase?	<i></i>	(2.1.0.0)
A. Yes	5.6	(3.1-9.9)
B. No	94.4	(90.1-96.9)

48. Have you ever sniffed glue, or breathed the contents of spray cans, or inhaled any paints or sprays to get high?		
A. Yes	9.7	(6.2-14.9)
B. No	90.3	(85.1-93.8)
49. Have you ever taken a prescription drug (such as OxyContin, Percocet, Vicodin, codeine, Adderall, Ritalin, or Xanax) without a doctor's prescription?		
A. Yes	8.2	(5.1-13.2)
B. No	91.8	(86.8-94.9)
50. Have you ever used a pain killer to get high, like Vicodin, OxyContin (also called Oxy or OC), or Percocet (also called Percs)?		
A. Yes	3.7	(1.4-9.5)
B. No	96.3	(90.5-98.6)
51. Have you ever used a needle to inject any illegal drug into your body?		
A. Yes	1.0	(0.2-6.4)
B. No	99.0	(93.6-99.8)
Sexual Behavior		
The next 4 questions ask about sexual intercourse.		
52. Have you ever had sexual intercourse?		
A. Yes	6.3	(2.3-16.6)
B. No	93.7	(83.4-97.7)
53. How old were you when you had sexual intercourse for the first time? A. I have never had sexual intercourse	94.6	(86.2-98.0)
53. How old were you when you had sexual intercourse for the first time? A. I have never had sexual intercourse		(86.2-98.0) (0.2-6.7)
53. How old were you when you had sexual intercourse for the first time?A. I have never had sexual intercourseB. 8 years old or younger	1.0	(0.2-6.7)
53. How old were you when you had sexual intercourse for the first time?A. I have never had sexual intercourseB. 8 years old or youngerC. 9 years old		(0.2-6.7) (0.2-9.1)
53. How old were you when you had sexual intercourse for the first time?A. I have never had sexual intercourseB. 8 years old or youngerC. 9 years oldD. 10 years old	1.0 1.2	(0.2-6.7) (0.2-9.1) (0.2-6.7)
53. How old were you when you had sexual intercourse for the first time?A. I have never had sexual intercourseB. 8 years old or youngerC. 9 years old	1.0 1.2 1.0	(0.2-6.7) (0.2-9.1) (0.2-6.7) ()
 53. How old were you when you had sexual intercourse for the first time? A. I have never had sexual intercourse B. 8 years old or younger C. 9 years old D. 10 years old E . 11 years old 	1.0 1.2 1.0 0.0	(0.2-6.7) (0.2-9.1) (0.2-6.7)
 53. How old were you when you had sexual intercourse for the first time? A. I have never had sexual intercourse B. 8 years old or younger C. 9 years old D. 10 years old E. 11 years old F. 12 years old G. 13 years old or older 	1.0 1.2 1.0 0.0 0.0	(0.2-6.7) (0.2-9.1) (0.2-6.7) ()
 53. How old were you when you had sexual intercourse for the first time? A. I have never had sexual intercourse B. 8 years old or younger C. 9 years old D. 10 years old E. 11 years old F. 12 years old G. 13 years old or older 54. With how many people have you ever had sexual intercourse? 	1.0 1.2 1.0 0.0 0.0 2.0	(0.2-6.7) (0.2-9.1) (0.2-6.7) () () (0.3-13.2)
 53. How old were you when you had sexual intercourse for the first time? A. I have never had sexual intercourse B. 8 years old or younger C. 9 years old D. 10 years old E. 11 years old F. 12 years old G. 13 years old or older 54. With how many people have you ever had sexual intercourse? A. I have never had sexual intercourse 	1.0 1.2 1.0 0.0 0.0 2.0	(0.2-6.7) (0.2-9.1) (0.2-6.7) () (0.3-13.2)
 53. How old were you when you had sexual intercourse for the first time? A. I have never had sexual intercourse B. 8 years old or younger C. 9 years old D. 10 years old E. 11 years old F. 12 years old G. 13 years old or older 54. With how many people have you ever had sexual intercourse? A. I have never had sexual intercourse B. 1 person 	1.0 1.2 1.0 0.0 0.0 2.0	(0.2-6.7) (0.2-9.1) (0.2-6.7) () (0.3-13.2) (83.4-97.7) (0.6-8.2)
 53. How old were you when you had sexual intercourse for the first time? A. I have never had sexual intercourse B. 8 years old or younger C. 9 years old D. 10 years old E. 11 years old F. 12 years old G. 13 years old or older 54. With how many people have you ever had sexual intercourse? A. I have never had sexual intercourse B. 1 person C. 2 people 	1.0 1.2 1.0 0.0 0.0 2.0 93.7 2.2 0.7	(0.2-6.7) (0.2-9.1) (0.2-6.7) () (0.3-13.2) (83.4-97.7) (0.6-8.2) (0.1-4.6)
 53. How old were you when you had sexual intercourse for the first time? A. I have never had sexual intercourse B. 8 years old or younger C. 9 years old D. 10 years old E. 11 years old F. 12 years old G. 13 years old or older 54. With how many people have you ever had sexual intercourse? A. I have never had sexual intercourse B. 1 person C. 2 people D. 3 people 	1.0 1.2 1.0 0.0 0.0 2.0 93.7 2.2 0.7 0.0	(0.2-6.7) (0.2-9.1) (0.2-6.7) () (0.3-13.2) (83.4-97.7) (0.6-8.2) (0.1-4.6) ()
 53. How old were you when you had sexual intercourse for the first time? A. I have never had sexual intercourse B. 8 years old or younger C. 9 years old D. 10 years old E. 11 years old F. 12 years old G. 13 years old or older 54. With how many people have you ever had sexual intercourse? A. I have never had sexual intercourse B. 1 person C. 2 people D. 3 people E. 4 people 	1.0 1.2 1.0 0.0 0.0 2.0 93.7 2.2 0.7 0.0 1.4	(0.2-6.7) (0.2-9.1) (0.2-6.7) () (0.3-13.2) (83.4-97.7) (0.6-8.2) (0.1-4.6) () (0.2-9.0)
 53. How old were you when you had sexual intercourse for the first time? A. I have never had sexual intercourse B. 8 years old or younger C. 9 years old D. 10 years old E. 11 years old F. 12 years old G. 13 years old or older 54. With how many people have you ever had sexual intercourse? A. I have never had sexual intercourse B. 1 person C. 2 people D. 3 people 	1.0 1.2 1.0 0.0 0.0 2.0 93.7 2.2 0.7 0.0	(0.2-6.7) (0.2-9.1) (0.2-6.7) () (0.3-13.2) (83.4-97.7) (0.6-8.2) (0.1-4.6) ()

A. I have never had sexual intercourse B. Yes C. No 2.8 (0.7-10.6) C. No 3.6 (1.3-9.4) Body Weight The next 4 questions ask about body weight. 56. How do you describe your weight? A. Very underweight B. Slightly underweight C. About the right weight D. Slightly overweight L. 20,0 (16.5-26.0) E. Very overweight 1. 20,0-3-4.3) 57. Which of the following are you trying to do about your weight? A. Lose weight B. Gain weight C. Stay the same weight D. I am not trying to do anything about my weight 58. Have you ever gone without eating for 24 hours or more (also called fasting) to lose weight or to keep from gaining weight? A. Yes B. No 8. 1 (4.8-13.4) B. Have you ever vomited or taken laxatives to lose weight or to keep from gaining weight? A. Yes B. No 8. 1 (4.8-13.4) B. No 8. 1 (4.8-13.4) B. No 8. 1 (4.8-13.4) B. No 9. 19. 9 (86.6-95.2)	55. The last time you had sexual intercourse, did you or your partner use a condom?		
B. Yes 2.8 (0.7-10.6) C. No 3.6 (1.3-9.4) Body Weight The next 4 questions ask about body weight. 56. How do you describe your weight? 4 (0.4-4.5) A. Very underweight 1.4 (0.4-4.5) B. Slightly underweight 26.8 (21.2-33.3) C. About the right weight 49.7 (40.7-58.7) D. Slightly overweight 20.9 (16.5-26.0) E. Very overweight 1.2 (0.3-4.3) 57. Which of the following are you trying to do about your weight? 32.3 (26.8-38.4) B. Gain weight 30.9 (7.6-15.5) C. Stay the same weight 10.9 (7.6-15.5) C. Stay the same weight 30.1 (24.5-36.3) D. I am not trying to do anything about my weight 26.7 (20.4-34.0) 58. Have you ever gone without eating for 24 hours or more (also called fasting) to lose weight or to keep from gaining weight? 20.0 (11.7-32.1) B. No 80.0 (67.9-88.3) 59. Have you ever vomited or taken laxatives to lose weight or to keep from gaining weight? 4.48-13.4) A. Yes 8.1		93.7	(83.4-97.7)
Body Weight The next 4 questions ask about body weight. 56. How do you describe your weight? A. Very underweight 1.4 (0.4-4.5) B. Slightly underweight 26.8 (21.2-33.3) C. About the right weight 49.7 (40.7-58.7) D. Slightly overweight 20.9 (16.5-26.0) E. Very overweight 1.2 (0.3-4.3) 57. Which of the following are you trying to do about your weight? 32.3 (26.8-38.4) B. Gain weight 10.9 (7.6-15.5) C. Stay the same weight 30.1 (24.5-36.3) D. I am not trying to do anything about my weight 26.7 (20.4-34.0) 58. Have you ever gone without eating for 24 hours or more (also called fasting) to lose weight or to keep from gaining weight? 20.0 (11.7-32.1) B. No 80.0 (67.9-88.3) 59. Have you ever vomited or taken laxatives to lose weight or to keep from gaining weight? A. Yes 8.1 (4.8-13.4)	B. Yes	2.8	
The next 4 questions ask about body weight. 56. How do you describe your weight? A. Very underweight 1.4 (0.4-4.5) B. Slightly underweight 26.8 (21.2-33.3) C. About the right weight 49.7 (40.7-58.7) D. Slightly overweight 20.9 (16.5-26.0) E. Very overweight 1.2 (0.3-4.3) 57. Which of the following are you trying to do about your weight? A. Lose weight 32.3 (26.8-38.4) B. Gain weight 10.9 (7.6-15.5) C. Stay the same weight 30.1 (24.5-36.3) D. I am not trying to do anything about my weight 58. Have you ever gone without eating for 24 hours or more (also called fasting) to lose weight or to keep from gaining weight? A. Yes 20.0 (11.7-32.1) B. No 80.0 (67.9-88.3) 59. Have you ever vomited or taken laxatives to lose weight or to keep from gaining weight? A. Yes 8.1 (4.8-13.4)	C. No	3.6	(1.3-9.4)
The next 4 questions ask about body weight. 56. How do you describe your weight? A. Very underweight 1.4 (0.4-4.5) B. Slightly underweight 26.8 (21.2-33.3) C. About the right weight 49.7 (40.7-58.7) D. Slightly overweight 20.9 (16.5-26.0) E. Very overweight 1.2 (0.3-4.3) 57. Which of the following are you trying to do about your weight? A. Lose weight 32.3 (26.8-38.4) B. Gain weight 10.9 (7.6-15.5) C. Stay the same weight 30.1 (24.5-36.3) D. I am not trying to do anything about my weight 58. Have you ever gone without eating for 24 hours or more (also called fasting) to lose weight or to keep from gaining weight? A. Yes 20.0 (11.7-32.1) B. No 80.0 (67.9-88.3) 59. Have you ever vomited or taken laxatives to lose weight or to keep from gaining weight? A. Yes 8.1 (4.8-13.4)			,
56. How do you describe your weight? A. Very underweight A. Very underweight B. Slightly underweight C. About the right weight D. Slightly overweight D. Sloghtly overweight D. Sloght	Body Weight		
A. Very underweight B. Slightly underweight C. About the right weight C. About the right weight D. Slightly overweight D. Sloghtly overwe	The next 4 questions ask about body weight.		
B. Slightly underweight 26.8 (21.2-33.3) C. About the right weight 49.7 (40.7-58.7) D. Slightly overweight 20.9 (16.5-26.0) E. Very overweight 1.2 (0.3-4.3) 57. Which of the following are you trying to do about your weight? 32.3 (26.8-38.4) A. Lose weight 32.3 (26.8-38.4) B. Gain weight 10.9 (7.6-15.5) C. Stay the same weight 30.1 (24.5-36.3) D. I am not trying to do anything about my weight 26.7 (20.4-34.0) 58. Have you ever gone without eating for 24 hours or more (also called fasting) to lose weight or to keep from gaining weight? 20.0 (11.7-32.1) B. No 80.0 (67.9-88.3) 59. Have you ever vomited or taken laxatives to lose weight or to keep from gaining weight? 8.1 (4.8-13.4)	56. How do you describe your weight?		
C. About the right weight 49.7 (40.7-58.7) D. Slightly overweight 20.9 (16.5-26.0) E. Very overweight 1.2 (0.3-4.3) 57. Which of the following are you trying to do about your weight? 32.3 (26.8-38.4) A. Lose weight 32.3 (26.8-38.4) B. Gain weight 10.9 (7.6-15.5) C. Stay the same weight 30.1 (24.5-36.3) D. I am not trying to do anything about my weight 26.7 (20.4-34.0) 58. Have you ever gone without eating for 24 hours or more (also called fasting) to lose weight or to keep from gaining weight? 20.0 (11.7-32.1) B. No 80.0 (67.9-88.3) 59. Have you ever vomited or taken laxatives to lose weight or to keep from gaining weight? 8.1 (4.8-13.4) A. Yes 8.1 (4.8-13.4)	A. Very underweight	1.4	(0.4-4.5)
D. Slightly overweight E. Very overweight 1.2 (0.3-4.3) 57. Which of the following are you trying to do about your weight? A. Lose weight 32.3 (26.8-38.4) B. Gain weight 10.9 (7.6-15.5) C. Stay the same weight 30.1 (24.5-36.3) D. I am not trying to do anything about my weight 26.7 (20.4-34.0) 58. Have you ever gone without eating for 24 hours or more (also called fasting) to lose weight or to keep from gaining weight? A. Yes 20.0 (11.7-32.1) B. No 80.0 (67.9-88.3) 59. Have you ever vomited or taken laxatives to lose weight or to keep from gaining weight? A. Yes 8.1 (4.8-13.4)	B. Slightly underweight	26.8	(21.2-33.3)
E. Very overweight 1.2 (0.3-4.3) 57. Which of the following are you trying to do about your weight? A. Lose weight 32.3 (26.8-38.4) B. Gain weight 10.9 (7.6-15.5) C. Stay the same weight 30.1 (24.5-36.3) D. I am not trying to do anything about my weight 58. Have you ever gone without eating for 24 hours or more (also called fasting) to lose weight or to keep from gaining weight? A. Yes 20.0 (11.7-32.1) B. No 59. Have you ever vomited or taken laxatives to lose weight or to keep from gaining weight? A. Yes 8.1 (4.8-13.4)	C. About the right weight	49.7	(40.7-58.7)
57. Which of the following are you trying to do about your weight? A. Lose weight B. Gain weight C. Stay the same weight D. I am not trying to do anything about my weight 58. Have you ever gone without eating for 24 hours or more (also called fasting) to lose weight or to keep from gaining weight? A. Yes 20.0 (11.7-32.1) B. No 59. Have you ever vomited or taken laxatives to lose weight or to keep from gaining weight? A. Yes 8.1 (4.8-13.4)	D. Slightly overweight	20.9	(16.5-26.0)
A. Lose weight B. Gain weight 10.9 (7.6-15.5) C. Stay the same weight 30.1 (24.5-36.3) D. I am not trying to do anything about my weight 26.7 (20.4-34.0) 58. Have you ever gone without eating for 24 hours or more (also called fasting) to lose weight or to keep from gaining weight? A. Yes 20.0 (11.7-32.1) B. No 80.0 (67.9-88.3) 59. Have you ever vomited or taken laxatives to lose weight or to keep from gaining weight? A. Yes 8.1 (4.8-13.4)	E. Very overweight	1.2	(0.3-4.3)
A. Lose weight B. Gain weight 10.9 (7.6-15.5) C. Stay the same weight 30.1 (24.5-36.3) D. I am not trying to do anything about my weight 26.7 (20.4-34.0) 58. Have you ever gone without eating for 24 hours or more (also called fasting) to lose weight or to keep from gaining weight? A. Yes 20.0 (11.7-32.1) B. No 80.0 (67.9-88.3) 59. Have you ever vomited or taken laxatives to lose weight or to keep from gaining weight? A. Yes 8.1 (4.8-13.4)			
B. Gain weight C. Stay the same weight 30.1 (24.5-36.3) D. I am not trying to do anything about my weight 26.7 (20.4-34.0) 58. Have you ever gone without eating for 24 hours or more (also called fasting) to lose weight or to keep from gaining weight? A. Yes 20.0 (11.7-32.1) B. No 80.0 (67.9-88.3) 59. Have you ever vomited or taken laxatives to lose weight or to keep from gaining weight? A. Yes 8.1 (4.8-13.4)	57. Which of the following are you trying to do about your weight?		
C. Stay the same weight D. I am not trying to do anything about my weight 58. Have you ever gone without eating for 24 hours or more (also called fasting) to lose weight or to keep from gaining weight? A. Yes B. No 20.0 (11.7-32.1) 80.0 (67.9-88.3) 59. Have you ever vomited or taken laxatives to lose weight or to keep from gaining weight? A. Yes 8.1 (4.8-13.4)	<u> </u>		(26.8-38.4)
D. I am not trying to do anything about my weight 58. Have you ever gone without eating for 24 hours or more (also called fasting) to lose weight or to keep from gaining weight? A. Yes 20.0 (11.7-32.1) B. No 59. Have you ever vomited or taken laxatives to lose weight or to keep from gaining weight? A. Yes 8.1 (4.8-13.4)		10.9	(7.6-15.5)
58. Have you ever gone without eating for 24 hours or more (also called fasting) to lose weight or to keep from gaining weight? A. Yes 20.0 (11.7-32.1) B. No 80.0 (67.9-88.3) 59. Have you ever vomited or taken laxatives to lose weight or to keep from gaining weight? A. Yes 8.1 (4.8-13.4)	C. Stay the same weight	30.1	(24.5-36.3)
weight or to keep from gaining weight? A. Yes B. No 20.0 (11.7-32.1) 80.0 (67.9-88.3) 59. Have you ever vomited or taken laxatives to lose weight or to keep from gaining weight? A. Yes 8.1 (4.8-13.4)	D. I am not trying to do anything about my weight	26.7	(20.4-34.0)
B. No 80.0 (67.9-88.3) 59. Have you ever vomited or taken laxatives to lose weight or to keep from gaining weight? A. Yes 81. (4.8-13.4)			
59. Have you ever vomited or taken laxatives to lose weight or to keep from gaining weight? A. Yes 8.1 (4.8-13.4)	A. Yes	20.0	(11.7-32.1)
weight? A. Yes 8.1 (4.8-13.4)	B. No	80.0	(67.9-88.3)
B. No 91.9 (86.6-95.2)	A. Yes	8.1	(4.8-13.4)
	B. No	91.9	(86.6-95.2)

23.7

(16.9-32.3)

Breakfast

The next question asks about eating breakfast.

60. During the past 7	days,	on how many	days di	id you ear	t breakfast?
-----------------------	-------	-------------	---------	------------	--------------

A. 0 days	12.1	(8.7-16.5)
B. 1 day	4.6	(2.2-9.4)
C. 2 days	9.0	(4.6-17.0)
D. 3 days	5.3	(3.0-9.3)
E. 4 days	5.0	(2.9-8.5)
F. 5 days	8.4	(4.7-14.6)
G. 6 days	7.8	(4.4-13.5)
H. 7 days	47.8	(35.9-59.9)

Physical Activity

The next 5 questions ask about physical activity.

61. During the past 7 days, on how many days were you physically active for a total of at least 60 minutes per day? (Add up all the time you spent in any kind of physical activity that increased your heart rate and made you breathe hard some of the time.)

A. 0 days	8.9	(4.6-16.5)
B. 1 day	2.1	(0.5-7.9)
C. 2 days	4.6	(2.6-8.0)
D. 3 days	4.9	(2.3-10.3)
E. 4 days	10.1	(6.6-15.3)
F. 5 days	19.7	(13.9-27.0)
G. 6 days	8.7	(2.8-23.6)
H. 7 days	41.1	(31.8-51.0)

62. On an average school day, how many hours do you watch TV?

A. I do not watch TV on an average school day

B. Less than 1 hour per day	28.9	(20.4-39.1)
C. 1 hour per day	19.3	(14.0-25.9)
D. 2 hours per day	17.4	(9.8-29.0)
E. 3 hours per day	4.7	(1.3-15.4)
F. 4 hours per day	3.3	(1.6-6.9)
G. 5 or more hours per day	2.7	(0.7-10.6)

18.1

(11.4-27.6)

63. On an average school day, how many hours do you play video or computer games or use a computer for something that is not school work? (Count time spent on things such as Xbox, PlayStation, an iPod, an iPad or other tablet, a smartphone, YouTube, Facebook or other social networking tools, and the Internet.)

D.

3 or more teams

Face	book or other social networking tools, and the Internet.)		
A	. I do not play video or computer games or use a computer for something that is not		
scho	ol work	14.6	(8.5-24.0)
В	. Less than 1 hour per day	29.0	(18.0-43.2)
C	. 1 hour per day	11.3	(8.1-15.5)
D	. 2 hours per day	18.5	(12.8-26.0)
E	. 3 hours per day	11.3	(7.5-16.5)
F	4 hours per day	8.0	(3.7-16.6)
G	. 5 or more hours per day	7.3	(3.3-15.5)
64.]	n an average week when you are in school, on how many days do you go to physical		
	ation (PE) classes?		
A.	0 days	28.9	(25.5-32.5)
B.	1 day	0.0	()
C.	2 days	0.0	()
D.	3 days	0.0	()
E.	4 days	3.0	(1.7-5.3)
F.	5 days	68.1	(64.4-71.6)
65. l	During the past 12 months, on how many sports teams did you play? (Count any		
tean	as run by your school or community groups.)		
A.	0 teams	33.3	(22.9-45.6)
B.	1 team	25.2	(17.7-34.5)
C.	2 teams	23.4	(17.2-30.9)
			*

Health-Related Topics

The next 3 questions ask about other health-related topics.

66. Have you ever been taught about AIDS or HIV infection in school?		
A. Yes	82.2	(80.6-83.7)
B. No	12.3	(9.7-15.5)
C. Not sure	5.5	(2.8-10.7)
67. Has a doctor or nurse ever told you that you have asthma?		
A. Yes	25.7	(19.6-33.0)
B. No	67.8	(60.7-74.2)
C. Not sure	6.4	(3.3-12.1)
68. Do you have enough food to eat, sometimes not enough to eat, or often not enough to eat?		
A. Enough food to eat	72.3	(65.0-78.6)
B. Sometimes not enough to eat	25.5	(19.4-32.7)
C. Often not enough to eat	2.2	(0.8-5.7)
Resiliency Factors		
How true do you feel the following 7 statements are for you?		
69. My friends get into a lot of trouble.		
A. Not true at all	39.1	(31.6-47.2)
B. A little true	48.9	(40.4-57.4)
C. Pretty much true	7.9	(3.6-16.5)
D. Very much true	4.1	(2.4-6.9)
70. I have a friend about my own age who really cares about me.		
A. NJ-4 4 may and a 11		
A. Not true at all	8.4	(4.0-16.7)
A. Not true at all B. A little true	8.4 11.2	(4.0-16.7) (6.1-19.4)
B. A little true	11.2	(6.1-19.4)
B. A little true C. Pretty much true	11.2 24.6	(6.1-19.4) (15.1-37.4)
B. A little true C. Pretty much true D. Very much true	11.2 24.6	(6.1-19.4) (15.1-37.4)
B. A little trueC. Pretty much trueD. Very much true71. Outside of my home and school, there is an adult who really cares about me.	11.2 24.6 55.8	(6.1-19.4) (15.1-37.4) (45.5-65.7)
B. A little trueC. Pretty much trueD. Very much true71. Outside of my home and school, there is an adult who really cares about me.A. Not true at all	11.2 24.6 55.8	(6.1-19.4) (15.1-37.4) (45.5-65.7) (3.7-14.9)

72. In my home, there is a parent or some other adult who is interested in my school		
work.		
A. Not true at all	4.3	(2.2-8.1)
B. A little true	6.1	(3.8-9.5)
C. Pretty much true	21.3	(15.3-28.7)
D. Very much true	68.4	(61.1-74.8)
73. In my school, there are clear rules about what students can and cannot do.		
A. Not true at all	4.0	(1.6-10.0)
B. A little true	9.5	(5.3-16.5)
C. Pretty much true	31.5	(26.8-36.7)
D. Very much true	54.9	(47.3-62.3)
74. When I am not at home, one of my parents/guardians knows where I am and who I am with.		
A. Not true at all	1.0	(0.2-6.7)
B. A little true	9.4	(6.0-14.5)
		` ,
	25.2	(26.5.44.0)
C. Pretty much true	35.2 54.4	(26.5-44.9)
D. Very much true	35.2 54.4	(26.5-44.9) (47.3-61.3)
•		` ′
D. Very much true		` ′
D. Very much true 75. Outside of my home and school, I am a part of clubs, sports teams, church/temple, or		` ′
D. Very much true 75. Outside of my home and school, I am a part of clubs, sports teams, church/temple, or other group activities.	54.4	(47.3-61.3)
D. Very much true 75. Outside of my home and school, I am a part of clubs, sports teams, church/temple, or other group activities. A. Not true at all	54.4 16.6	(47.3-61.3)

Appendix B About this Report

Appendix B: About this Report

This report contains county level results from the 2013 New Mexico Middle School Youth Risk and Resiliency Survey (YRRS). The YRRS is a statewide survey of public school students in middle schools and high schools throughout New Mexico. Statewide and county level results are available at

www.YouthRisk.org, and

nmhealth.org/go/youth.

School district reports are available only with permission from the appropriate school district superintendent. Forms for this are permission are available under the "Requesting Data" link on the youthrisk.org site. Together, these documents comprise a useful tool for those working on youth-related issues at the state and local level.

Using the Report

The YRRS is organized into two major content areas: risk behaviors and protective (resiliency) factors. Risk behaviors include behaviors associated with unintentional injury, violence, mental health, tobacco use, alcohol use, drug use, sexual activity, physical activity, and nutrition. Protective or resiliency factors are measures of the positive and supportive relationships, experiences, activities, resources and values that encourage healthy youth development. Resiliency factors and related traits include caring and supportive relationships in the family, school, community and with peers; boundaries set by the family and school; positive peer support; meaningful participation and constructive use of time in school and outside of school.

The main section of this report consists of a module of results for each main topic area of the YRRS. Each module starts with a set of line charts illustrating change in behavior over the years of the survey (for counties or school districts that only have one recent year of data, the line charts are omitted). The line charts are followed by one or more sets of three bar charts. The first bar chart in each set compares the county prevalence of a group of behaviors to the NM prevalence for the same behaviors; the second compares the county prevalence for girls to that of boys for the same behaviors, and the third compares the county prevalence for each grade level.

Following the section on distinct risk and resiliency factors is a section that illustrates the relationship between risk behaviors and protective factors. This section consists of a set of bar charts, each showing the prevalence of a particular risk behavior for students with varying levels of selected protective factors.

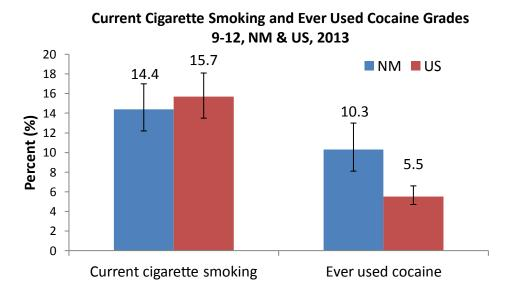
In some cases with very few students in a particular age or gender group, data have been suppressed to protect the anonymity of the individual respondents. Suppressed data are marked with "--". In cases where there are fewer than 50 respondents per grade level or gender, grade level or gender charts have been omitted.

Understanding the Charts - and A Word about Error Bars

The bar charts in this report present the percentage of students who reported engaging in any given risk behavior or who reported having any given protective factor. The height of the bars conveys the percentage of students reporting each trait, and provides a quick visual comparison between different groups of students reporting that trait. A label for each bar presents the actual percentage of students who reported each trait. For instance, the chart on page 17, Unintentional Injury, shows that 5.7% of students in New Mexico rarely or never wore seatbelts, while 4.0% of students in Los Alamos County rarely or never wore seatbelts.

Because of the high cost and logistical complications involved in conducting a statewide survey, the YRRS was administered to a sample of students, rather than to every single student in each school district. Because YRRS data are from a *sample* of students, and not the entire student body, the results in this report are *estimates*. As with all estimates, there is some uncertainty associated with each of these results. On the charts in this report, this degree of uncertainty is represented by an error bar (or confidence interval). The error bar is the thin 'I' shaped line that extends above and below the end of each bar in a chart. One of the major influences on the size of the confidence interval or error bar is the number of participants in the survey. In general, this means that with more students participating in the survey, there will be a higher degree of confidence in the results (i.e., error bars will be smaller).

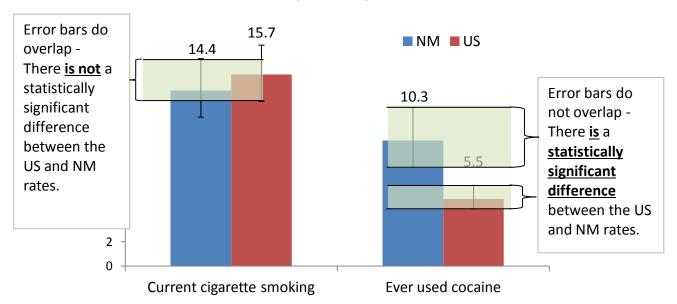
The proper interpretation of an error bar can be illustrated by looking at the chart below. This chart compares the New Mexico high school prevalence of cigarette smoking and cocaine use to the United States prevalence for 2013. The chart shows that the prevalence of current cigarette smoking was 14.4% for New Mexico and 15.7% for the United States. The error bar for the estimate of current smoking among New Mexico students extends a little more than 2 percentage points in either direction, from 12.2% to 16.8%. This means that we are confident that the actual percentage of smokers in this group of students was between 12.2% and 16.8%. The error bar for the estimate of current smoking in the US also extends more than 2 percentage points in either direction, so we are confident that the actual percentage of smokers among this group was between 13.5% and 18.1%.



How does knowing the upper and lower limits of our error bars help us? While it appears at first glance that New Mexico has a lower prevalence of smoking than the United States (14.4% vs. 15.7%), a closer look at the error bars shows a more complicated picture. The error bars for the New Mexico estimate (12.2%–16.8%) and the US estimate (13.5%-18.1%) overlap. Because of this overlap, we do not have a high degree of confidence that the prevalence of smoking in New Mexico was actually different from the prevalence in the United States. In other words, the difference between the prevalence of smoking in New Mexico and the United States was not statistically significant.

For cocaine use it appears that New Mexico had a higher prevalence than the United States (10.3% vs. 5.5%). The error bar for New Mexico extends from 8.1% to 13.0%, and the error bar for the United States extends from 4.7% to 6.6%. Because the higher bound of the US error bar (6.6%) is lower than the lower bound of the NM error bar (8.1%), these error bars do not overlap. For cocaine use, we are confident in saying that the New Mexico prevalence was higher than the US prevalence. In other words, the difference between the prevalence of cocaine use in New Mexico and the United States was a statistically significant difference.

Current Cigarette Smoking and Ever Used Cocaine Grades 9-12, NM & US, 2013



For some small school districts, error bars have been removed from this report. With small populations, the number of students sampled can approach the total student population. In these cases, error bars would have limited meaning because with a high percentage of students surveyed, there is less uncertainty around the estimates than error bars suggest.

Risk Behavior and Resiliency/Protective Factor Definitions

Personal Safety (Injury, Violence, and Bullying)

Rarely or never wore a bike helmet

Of those who rode a bicycle, answered 'Never' or 'Rarely' to the question, *When you ride* a bicycle, how often do you wear a helmet?

Rarely or never wore a seatbelt

Answered 'Never' or 'Rarely' to the question, *How often do you wear a seat belt when riding in a car?*

Ever carried a weapon

Answered 'Yes' to the question, *Have you ever carried a weapon, such as a gun, knife, or club?*

Ever been in a physical fight

Answered 'Yes' to the question, Have you ever been in a physical fight?

Ever bullied on school property

Answered 'Yes' to the question, Have you ever been bullied on school property?

Ever bullied electronically

Answered 'Yes' to the question, *Have you ever been electronically bullied?* (Include being bullied through e-mail, chat rooms, instant messaging, Web sites, or texting.)

Mental Health

Ever seriously thought about killing self

Answered 'Yes' to the question, *Have you ever seriously thought about killing yourself?*

Ever planned to kill self

Answered 'Yes' to the question, Have you ever made a plan about how you would kill yourself?

Ever tried to kill self

Answered 'Yes' to the question, Have you ever tried to kill yourself?

Tobacco Use

Ever smoked cigarettes

Answered 'Yes' to the question, *Have you ever tried cigarette smoking, even one or two puffs?*

First smoked a cigarette before age 11

Answered '10 years old' or younger to the question, *How old were you when you smoked a whole cigarette for the first time?*

Smoked at least one whole cigarette in life

Answered '1 cigarette' or more to the question, *About how many cigarettes have you smoked in your entire life?*

Current cigarette smoking (Smoked cigarettes at least once in the past 30 days)

Answered '1 or 2 days' or more to the question, *During the past 30 days,* on how many days did you smoke cigarettes?

Non-smoker

Answered '0 days' to the question, *During the past 30 days, on how many days did you smoke cigarettes?*

Frequent cigarette smoking

Answered '20 to 29 days' or more to the question, *During the past 30 days,* on how many days did you smoke cigarettes?

Smoked on school property

Answered '1 or 2 days' or more to the question, *During the past 30 days,* on how many days did you smoke cigarettes on school property?

Of those who smoked in the past 12 months, tried to quit smoking

Answered 'Yes' to the question, *During the past 12 months, did you ever try to quit smoking cigarettes?*, among those who answered 'Yes' or 'No' to the

Successful quit attempt by one who smoked in the past 12 months

Answered 'Yes' to the question, *During the past 12 months, did you ever try to quit smoking cigarettes?*

- and -

Answered '0 days' to the question, *During the past 30 days, on how many days did you smoke cigarettes?* (i.e., were currently non-smokers.)

Unsuccessful quit attempt by one who smoked in the past 12 months

Answered 'Yes' to the question, *During the past 12 months, did you ever try to quit smoking cigarettes?*

- and -

Answered '1 or 2 days' or more to the question, *During the past 30 days,* on how many days did you smoke cigarettes? (i.e., were current smokers.)

Current cigar smoking

Answered '1 or 2 days' or more to the question, *During the past 30 days,* on how many days did you smoke cigars, cigarillos, or little cigars?

Current spit tobacco use

Answered '1 or 2 days' or more to the question, *During the past 30 days*, on how many days did you use chewing tobacco, snuff, or dip, such as Redman,

Exposed to second hand cigarette smoke

Answered '1 or 2 days' or more to the question, *During the past 7 days, on how many days were you in the same room with someone who was smoking cigarettes?*

Alcohol Use

Ever drank alcohol

Answered 'Yes' to the question, Have you ever had a drink of alcohol, other than a few sips?

Drank alcohol before age 11

Answered '10 years old' or younger to the question, *How old were you when you had your first drink of alcohol other than a few sips?*

Current drinking

Answered '1 or 2 days' or more to the question, *During the past 30 days,* on how many days did you have at least one drink of alcohol?

Binge drinking (Had 5 or more drinks on a single occasion at least once in the past 30 days)

Answered '1 day' or more to the question, *During the past 30 days, on how*many days did you have 5 or more drinks of alcohol in a row, that is, within

It would be very easy or sort of easy to get alcohol

Answered 'Very easy' or 'Sort of easy' to the question, *If you wanted to get some beer, wine, or hard liquor (for example, vodka, whiskey, or gin),*

My parents think my regular alcohol use would be wrong

Answered 'Very wrong' or 'Wrong' to the question, *How wrong do your parents feel it would be for you to drink alcohol (beer, wine, or hard liquor) regularly?*

I think regular alcohol use by people my age is very wrong

Answered 'Very wrong' or 'Wrong' to the question, *How wrong do you think it is for someone your age to drink alcohol (beer, wine, or hard liquor) regularly?*

People face great risk from daily alcohol use

Answered great risk to the question, How much do you think people risk harming themselves (physically or in other ways) if they have one or two

Ever rode in a car with a drinking driver

Answered 'Yes' to the question, Have you ever ridden in a car driven by someone who had been drinking alcohol?

Drug use

Ever used marijuana

Answered 'Yes' to the question, Have you ever used marijuana?

First used marijuana before age 11

Answered '10 years old' or younger to the question, How old were you when you tried marijuana for the first time?

Current marijuana use

Answered '1 or 2 times' or more to the question, *During the past 30 days, how many times did you use marijuana?*

Ever used a prescription drug without a doctor's prescription

Answered 'Yes' to the question, *Have you ever taken a prescription drug* (such as OxyContin, Percocet, Vicodin, codeine, Adderall, Ritalin, or Xanax) without a doctor's prescription?

Ever used a painkiller to get high

Answered 'Yes' to the question, Have you ever used a pain killer to get high, like Vicodin, OxyContin (also called Oxy or OC), or Percocet (also called Percs)?

Ever used cocaine

Answered 'Yes' to the question, *Have you ever used any form of cocaine, including powder, crack, or freebase?*

Ever used inhalants

Answered 'Yes' to the question, Have you ever sniffed glue, or breathed the contents of spray cans, or inhaled any paints or sprays to get high?

Ever used illegal injection drugs

Answered 'Yes' to the question, *Have you ever used a needle to inject any illegal drug into your body?*

Sexual Activity

Ever had sexual intercourse

Answered 'Yes' to the question, Have you ever had sexual intercourse?

Had sexual intercourse before age 11

Answered '10 years old' or younger to the question, *How old were you when you had sexual intercourse for the first time?*

Had sexual intercourse with three or more people in lifetime

Answered '3 people' or more to the question, With how many people have you ever had sexual intercourse?

Used a condom (among those who ever had sexual intercourse)

Answered 'Yes' to the question, *The last time you had sexual intercourse, did you or your partner use a condom?*

- among those who -

Answered 'Yes' to the question, Have you ever had sexual intercourse?

Taught about HIV/AIDS

Answered 'Yes' to the question, Have you ever been taught about AIDS or HIV infection in school?

Body Weight and Weight Control

Self-described as slightly or very overweight

Answered 'Very overweight' or 'Slightly overweight' to the question, *How do you describe your weight?*

Trying to lose weight

Answered 'Lose weight' to the question, Which of the following are you trying to do about your weight?

Ever fasted to lose weight

Answered 'Yes' to the question, Have you ever gone without eating for 24 hours or more (also called fasting) to lose weight or to keep from gaining weight?

Ever vomited or used laxatives to lose weight

Answered 'Yes' to the question, Have you ever vomited or taken laxatives to lose weight or to keep from gaining weight?

Physical Activity

No physical activity in the past week

Answered '0 days' to the question, During the past 7 days, on how many days were you physically active for a total of at least 60 minutes per day? (Add up all the time you spend in any kind of physical activity that increases your heart rate and makes you breathe hard some of the time.)

Physically active five days per week

Answered '5 days' or more to the question, During the past 7 days, on how many days were you physically active for a total of at least 60 minutes per day? (Add up all the time you spend in any kind of physical activity that increases your heart rate and makes you breathe hard some of the time.)

Daily physical activity

Answered '7 days' to the question, During the past 7 days, on how many days were you physically active for a total of at least 60 minutes per day? (Add up all the time you spend in any kind of physical activity that increases your heart rate and makes you breathe hard some of the time.)

At least one day/week of physical education

Answered '1 day' or more to the question, In an average week when you are in school, on how many days do you go to physical education (PE) classes?

Daily physical education at school

Answered '5 days' to the question, *In an average week when you are in school,* on how many days do you go to physical education (PE) classes?

Resiliency/Protective Factors

Gets mostly A's in school

Answered 'Mostly A's' to the question, *During the past 12 months, how would you describe your grades in school?*

Unless otherwise noted, responses to other resiliency/protective factor questions refer to respondents who answered "Pretty much true" or "Very much true" to the questionnaire item indicated.



