

New Mexico Youth Risk and Resiliency Survey (YRRS) Middle School Survey Results Colfax County Grades 6-8 2013

New Mexico Department of Health
New Mexico Public Education Department
UNM Prevention Research Center







Suggested citation:

Green D, Peñaloza L, and FitzGerald C. 2014. *New Mexico Youth Risk and Resiliency Survey: Middle School Survey Results 2013, Colfax County.* Epidemiology and Response Division, New Mexico Department of Health; School and Family Support Bureau, New Mexico Public Education Department; and University of New Mexico Prevention Research Center.

ACKNOWLEDGEMENTS

This report is a product of the NM Youth Risk and Resiliency Survey (YRRS), a project that characterizes risk behaviors and resiliency/protective factors among New Mexico youth. The YRRS is a joint project of the New Mexico Department of Health (NMDOH) and the New Mexico Public Education Department (PED), with support and technical assistance from the University of New Mexico Prevention Research Center (UNM PRC); the Office of Substance Abuse Prevention, Behavioral Health Services Division (OSAP-BHSD); the Albuquerque Area Southwest Tribal Epidemiology Center (AASTEC); and the Division of Adolescent and School Health, Centers for Disease Control and Prevention (CDC-DASH). Gratitude is extended to the individuals listed below for their contribution toward developing and producing this report. (Individuals who served on the NM-YRRS 2013 Steering Committee are identified by an asterisk (*).)

NEW MEXICO DEPARTMENT OF HEALTH

Retta Ward, MPH, Cabinet Secretary, New Mexico Department of Health
Michael Landen, MD, MPH, State Epidemiologist and Director, Epidemiology and Response Division*
Toby Rosenblatt, Burea Chief, Injury and Behavioral Epidemiology Bureau
Lori Zigich, MPH, Survey Section Manager, Injury and Behavioral Epidemiology Bureau*
Dan Green, MPH, Survey Epidemiologist, Injury and Behavioral Epidemiology Bureau*
James Padilla, MS, Tobacco Epidemiologist, Tobacco Use Prevention and Control Program*
James Farmer, MPH, Health Services Manager, Office of School and Adolescent Health*

NEW MEXICO PUBLIC EDUCATION DEPARTMENT

Hanna Skandera, Secretary of Education
Paul Aguilar, Deputy Secretary, Finance and Operations
Denise Koscielniak, Director, Federal Programs
Dean Hopper, Director, Coordinated School Health & Wellness Bureau
Cris Kimbrough, Deputy Director, Coordinated School Health & Wellness Bureau*
Gabrielle Abousleman, HIV/STI Prevention Education Coordinator, Coordinated School
Health & Wellness Bureau

UNIVERSITY OF NEW MEXICO DIVISION FOR PREVENTION AND POPULATION SCIENCES, HEALTH EVALUATION AND RESEARCH TEAM

Linda J. Peñaloza, PhD, Associate Research Professor*
Laura Gutman, PhD, Multi-Media Development Specialist
Courtney FitzGerald, MSSW, LMSW, Associate Scientist II
Leona Woelk, MA, Associate Scientist II
José Canaca, MD, Associate Scientist I
Eric Chrisp, MS, Associate Scientist II

ALBUQUERQUE AREA SOUTHWEST TRIBAL EPIDEMIOLOGY CENTER

Kevin English, RPh, MPH, Director Judith Espinoza, MPH, Epidemiologist* Ophelia Spencer, Tribal Survey Coordinator

NEW MEXICO HUMAN SERVICES DEPARTMENT, BEHAVIORAL HEALTH SERVICES DIVISION

Karen Cheman, MPH, Prevention Staff Manager, Office of Substance Abuse Prevention *

Table of Contents

<u>Topic</u>	<u>Page</u>
Participation in Colfax County	7
Risk Behaviors at a Glance	9
Charts	15
Personal Safety (Injury, Violence, and Bullying)	16
Mental Health	21
Tobacco Use and Exposure	23
Alcohol Use	27
Drug Use	31
Sexual Behavior	35
Weight Control	37
Physical Activity	39
Other Health Related Topics	43
Resiliency/Protective Factors	45
Relationship Between Selected Risk Behaviors and Resiliency/Protective Factors	49
Appendix A: Questionnaire with Results	61
Appendix B: About this Report	77
Risk Behavior and Resiliency/Protective Factor Definitions	81

For a discussion of statistical significance, see Appendix B: About this Report

Participation in Colfax County Middle School (Grades 6-8)

The response rate for Colfax County was 71%.

A high response rate produces survey results that are more representative of the student population. A response rate of at least 60% allows generalization of results to the entire student body. A response rate of 70% is excellent and allows a high degree of confidence in results. Response rates below 60% are considered low, and caution should be exercised in interpreting results. Low response rates indicate that the data may represent only students who participated in the survey and not necessarily the entire student body.

Profile of students surveyed		
	Number of students	Percent (%)
	who responded	
<u>Total</u>	262	(100%)
		, ,
<u>Gender</u>		
Girls	129	(49.2%)
Boys	133	(50.8%)
20,0	.00	(00.070)
Race/Ethnicity		
(Totals may be more than 100% because resp	ondents	
were allowed to choose multiple race/ethnicitie		
American Indian or Alaska Native	34	(13.0)
Asian	4	(1.5)
Black or African-American	23	(8.8)
Hispanic	163	(62.2)
Native Hawaiian or Pacific Islander	9	(3.4)
White	189	(72.1)
VVIIICO	103	(12.1)
Grade Level		
6th	88	(34.8%)
7th	83	(32.8%)
8th	89	(37.2%)
Ungraded or other	2	(0.8%)
origiaueu di diliei	~	(0.070)

Risk Behaviors at a Glance

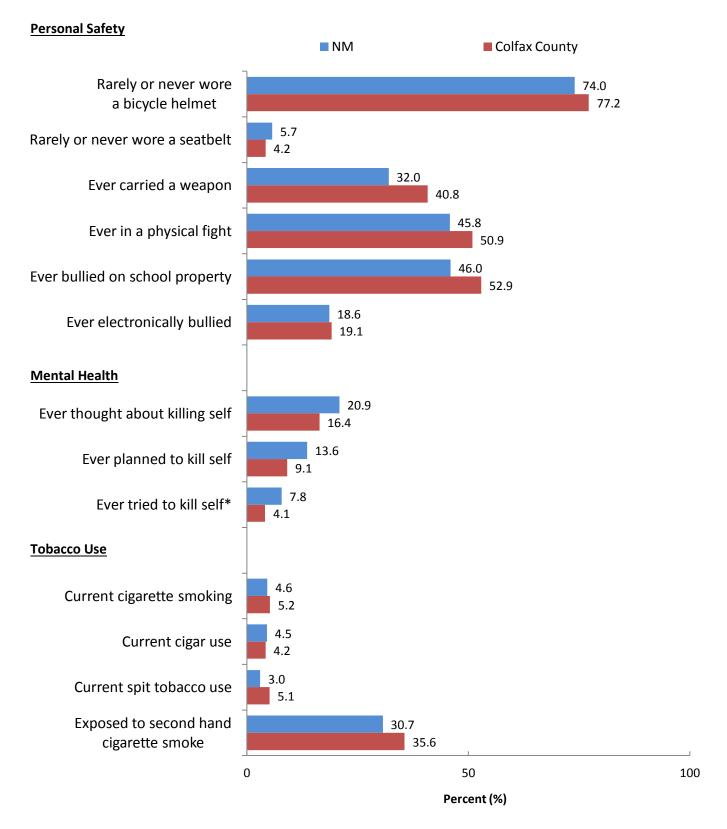
<u>Indicator</u>	<u>Colfax</u>	County	Nev	w Mexico
Personal Safety	%	(95% CI)	%	(95% CI)
Rarely or never wore a bicycle helmet (of those who				
rode a bicycle)	77.2	(71.7-82.0)	74.0	(68.8-78.6)
Rarely or never wore a seatbelt	4.2	(2.2-7.9)	5.7	(4.5-7.2)
Ever carried a weapon	40.8	(32.9-49.2)	32.0	(29.4-34.6)
Ever in a physical fight	50.9	(44.3-57.5)	45.8	(42.7-49.0)
Ever bullied on school property	52.9	(45.0-60.7)	46.0	(43.8-48.3)
Ever electronically bullied	19.1	(14.3-24.9)	18.6	(16.8-20.5)
Mental Health				
Ever thought about killing self	16.4	(13.1-20.3)	20.9	(19.0-23.0)
Ever planned to kill self	9.1	(5.8-13.9)	13.6	(11.9-15.6)
Ever tried to kill self	4.1	(2.5-6.7)	7.8	(6.8-8.9)
Tobacco Use				
Current cigarette smoking	5.2	(2.4-11.2)	4.6	(3.8-5.7)
Current cigar use	4.2	(1.9-9.3)	4.5	(3.5-5.9)
Current spit tobacco use	5.1	(2.9-8.6)	3.0	(2.4-3.8)
Exposed to second hand cigarette smoke	35.6	(28.8-43.1)	30.7	(27.5-34.1)
Alcohol Use				
Ever had a drink of alcohol	23.6	(16.8-32.1)	25.7	(22.4-29.2)
Current drinker	10.4	(6.5-16.1)	9.2	(7.8-11.0)
Binge drinker	4.1	(2.1-8.1)	3.9	(3.0-5.0)
First drink before age 11	11.2	(8.1-15.4)	11.9	(10.1-14.1)
Drug Use				
Ever used marijuana	15.6	(9.7-24.2)	15.7	(13.4-18.4)
Used marijuana before age 11	3.8	(1.9-7.5)	5.0	(3.9-6.5)
Current marijuana use	9.2	(4.8-17.1)	10.2	(8.6-12.2)
Ever used synthetic marijuana	7.5	(5.1-11.0)	7.3	(6.1-8.7)
Ever used cocaine	4.2	(2.5-7.0)	3.3	(2.7-4.1)
Ever used inhalants	8.6	(5.3-13.5)	9.3	(8.4-10.3)
Ever used prescription drugs without prescription	4.4	(2.5-7.7)	5.5	(4.8-6.2)
Ever used painkillers to get high	2.0	(0.7-5.5)	3.1	(2.6-3.6)

Risk Behaviors at a Glance

<u>Indicator</u>	Colfax	County	Nev	w Mexico
Sexual Behavior	%	(95% CI)	%	(95% CI)
Ever had sexual intercourse	12.6	(7.4-20.6)	8.3	(6.8-10.0)
Had sexual intercourse with 3 or more people *	5.4	(2.1-8.1)	3.0	(3.0-5.0)
Used a condom *	65.0	(8.1-15.4)	58.8	(10.1-14.1)
Body Weight				
Described self as overweight	26.3	(15.7-25.7)	25.3	(19.2-22.7)
Trying to lose weight	40.1	(20.0-33.1)	46.4	(21.8-26.4)
Ever fasted to lose weight	14.9	(73.8-83.2)	20.0	(78.2-80.9)
Ever vomited or used laxatives to lose weight	3.8	(64.3-76.4)	6.3	(66.7-72.4)
Physical Activity and Nutrition				
No physical activity in the past week	13.5	(76.5-85.4)	13.3	(71.9-78.3)
Physically active five days per week	59.4	(9.7-24.2)	57.1	(13.4-18.4)
Daily physical activity	39.9	(1.9-7.5)	35.0	(3.9-6.5)
Three hours of TV per day	24.6	(4.8-17.1)	30.7	(8.6-12.2)
Three hours of video or computer use per day	37.2	(5.1-11.0)	33.0	(6.1-8.7)
Daily PE at school	29.1	(2.5-7.0)	35.4	(2.7-4.1)
Participates in team sports	73.7	(5.3-13.5)	63.6	(8.4-10.3)
Daily breakfast	46.2	(2.5-7.7)	43.5	(4.8-6.2)

^{*} Among students who ever had sexual intercourse

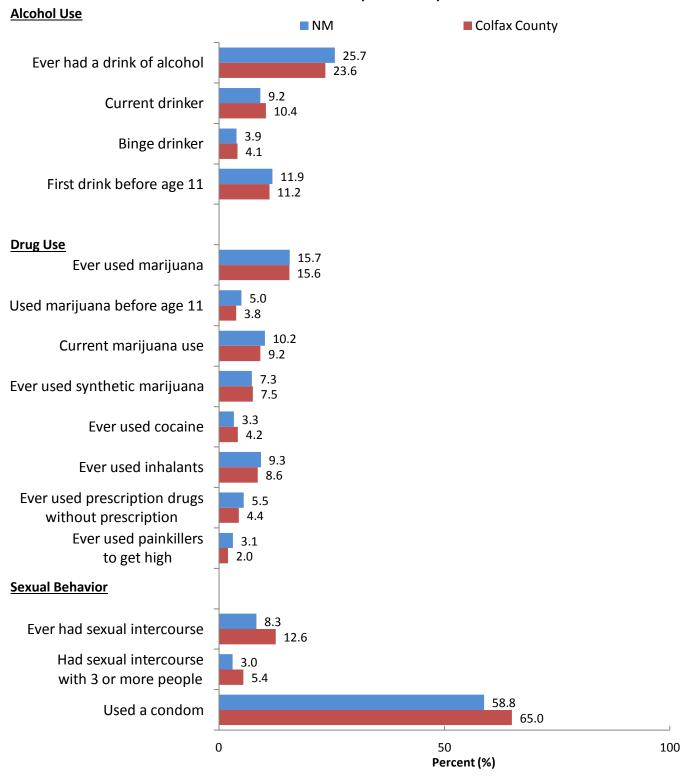
Risk Behaviors at a Glance



^{*} Statistically significant difference.

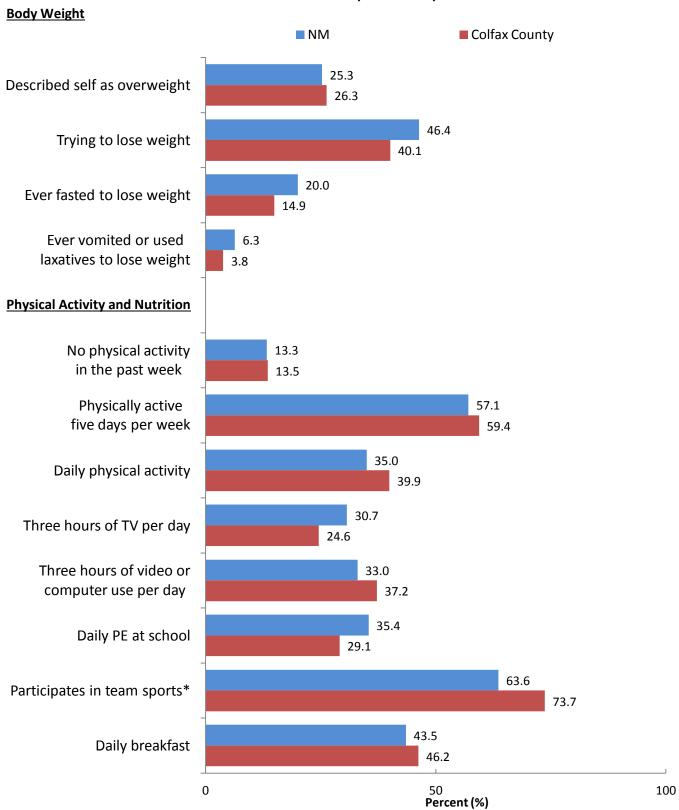
Risk Behaviors at a Glance

Colfax County and New Mexico Middle School (Grades 6-8)



No statistically significant differences.

Risk Behaviors at a Glance



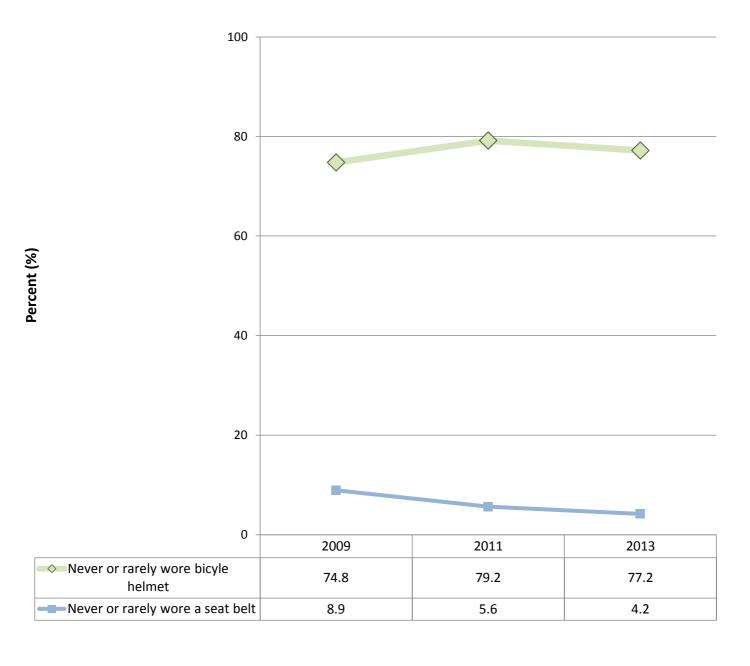
^{*} Statistically significant difference.

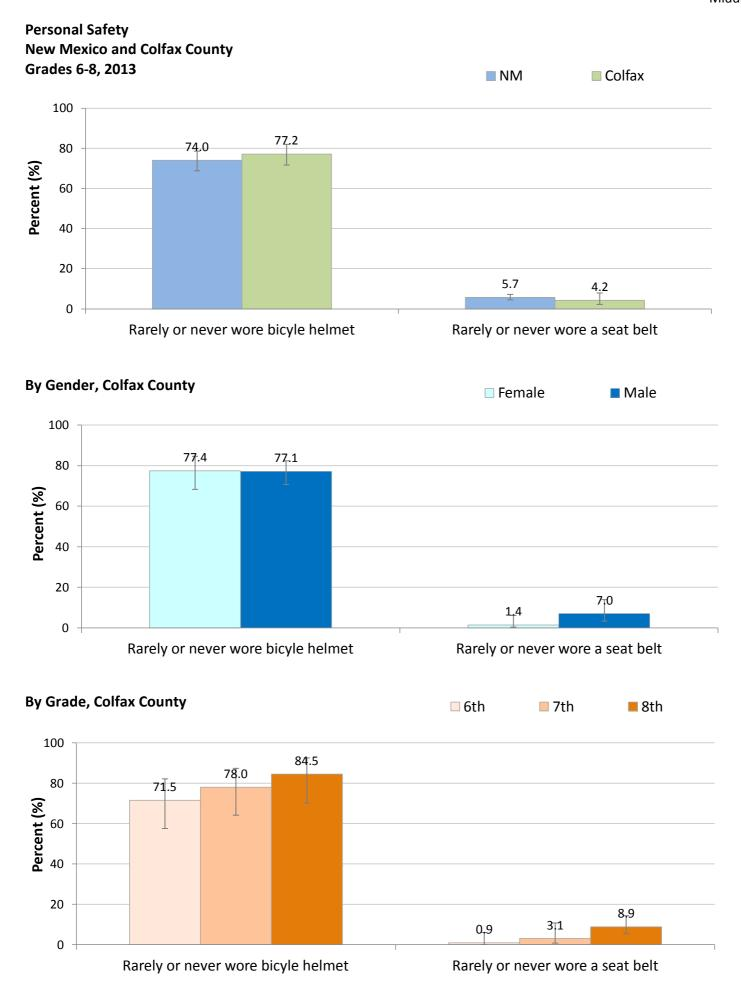
Colfax County Charts

For definitions of risk behaviors, see Appendix C.

Personal Safety

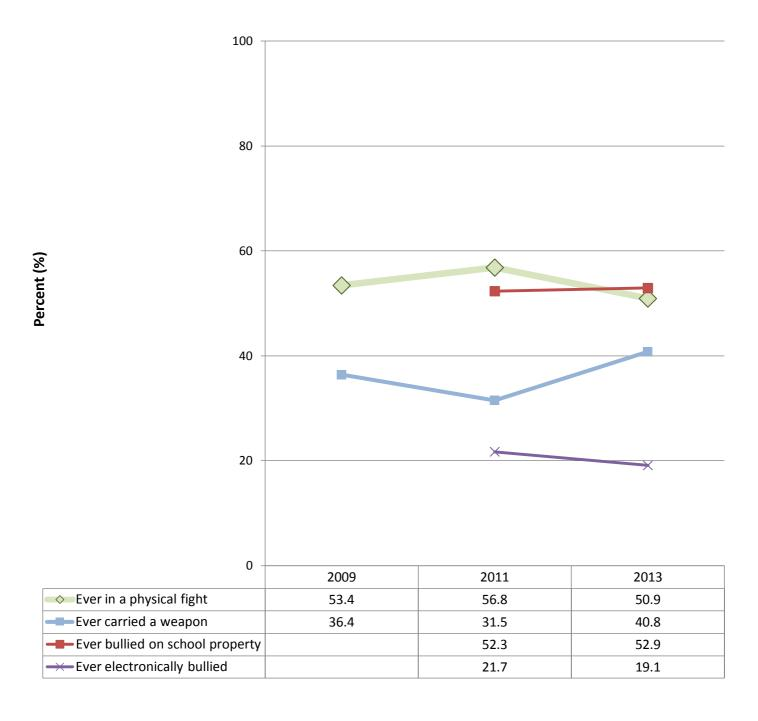
Behaviors Associated with Personal Safety by Year, Colfax County Grades 6-8, 2009-2013




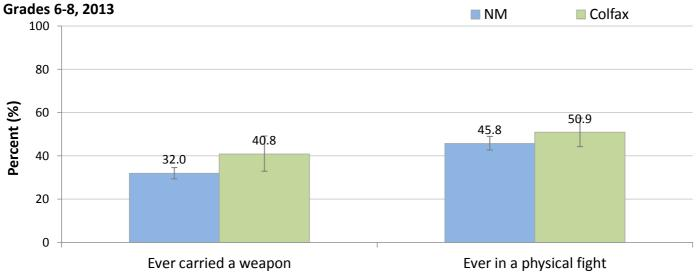


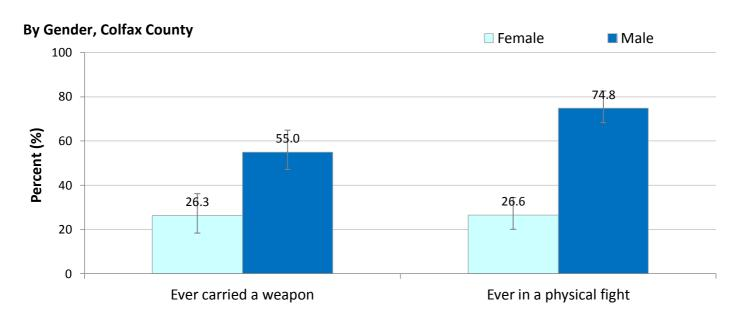
Personal Safety

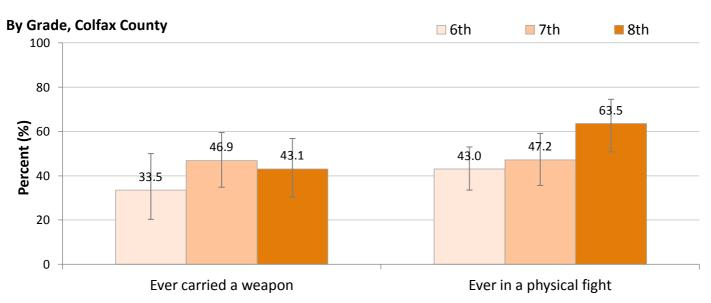
Behaviors Associated with Personal Safety by Year, Colfax County Grades 6-8, 2009-2013




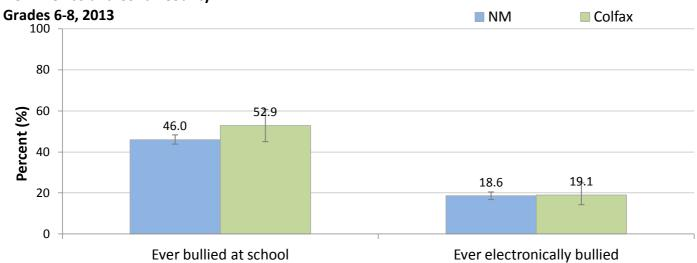


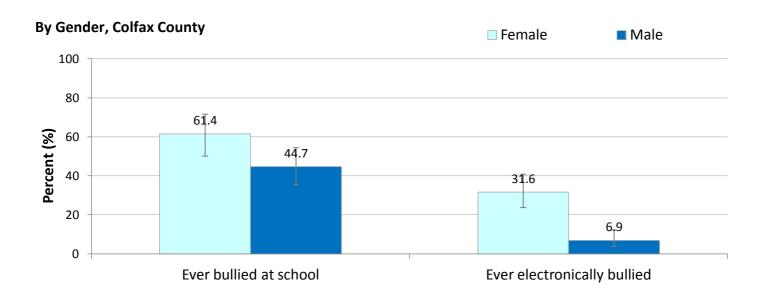


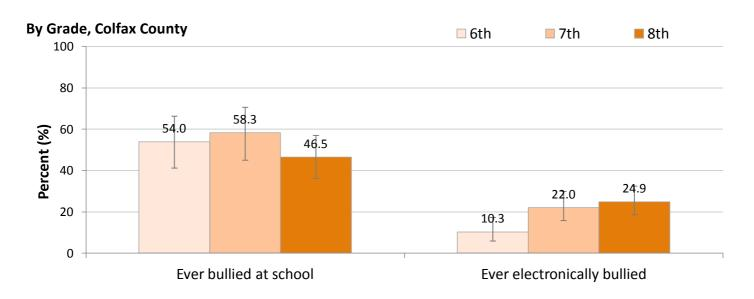






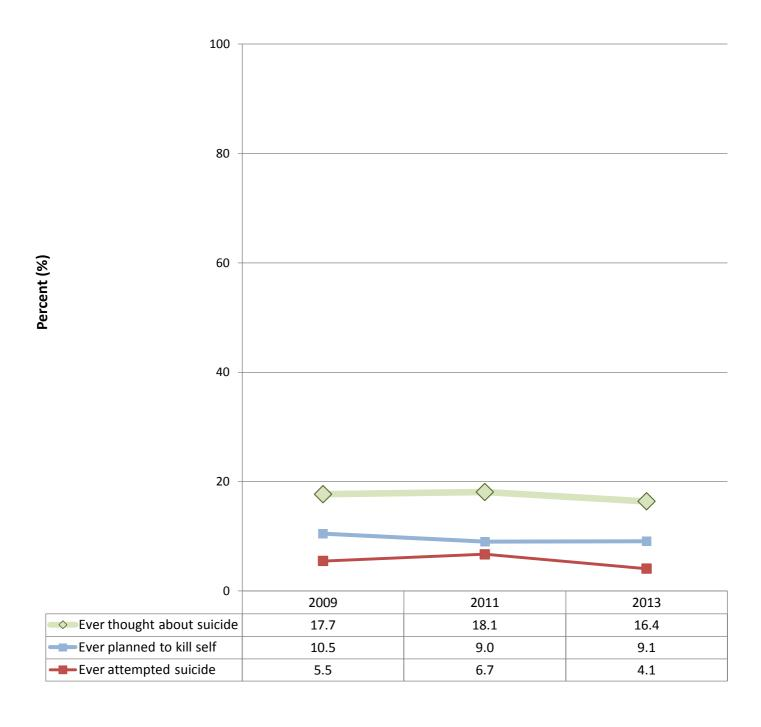


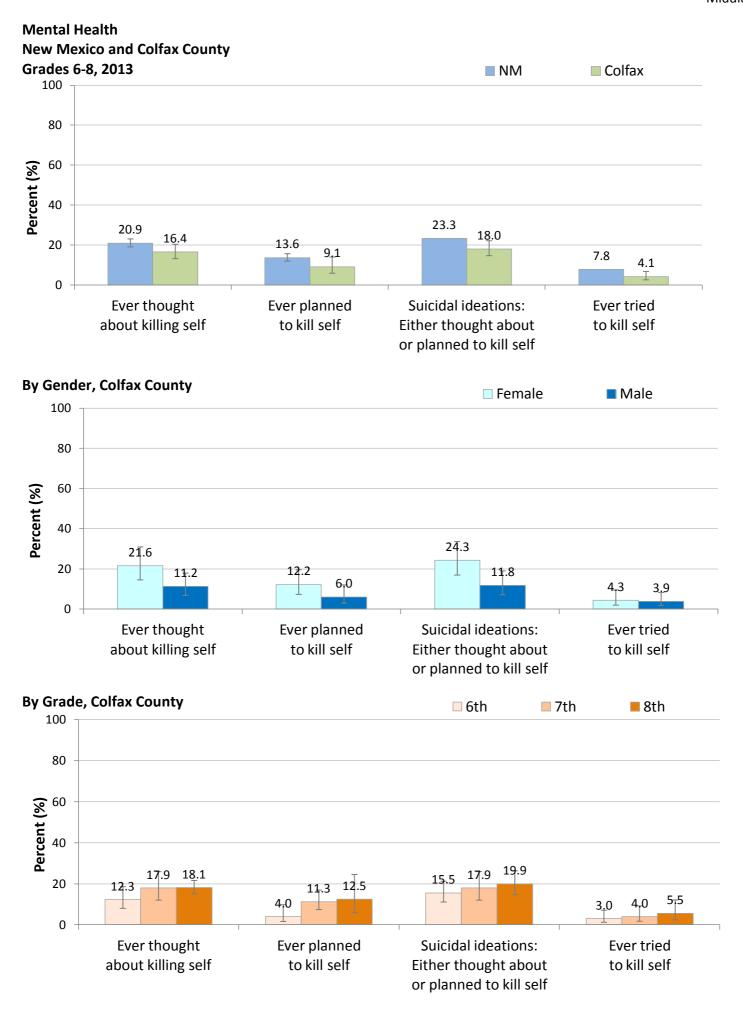




Mental Health

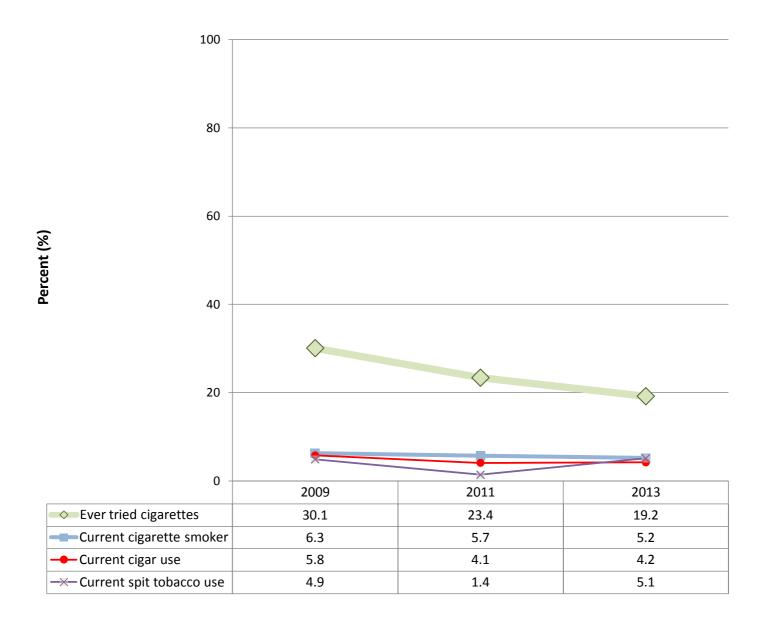
Behaviors Associated with Mental Health by Year, Colfax County Grades 6-8, 2009-2013

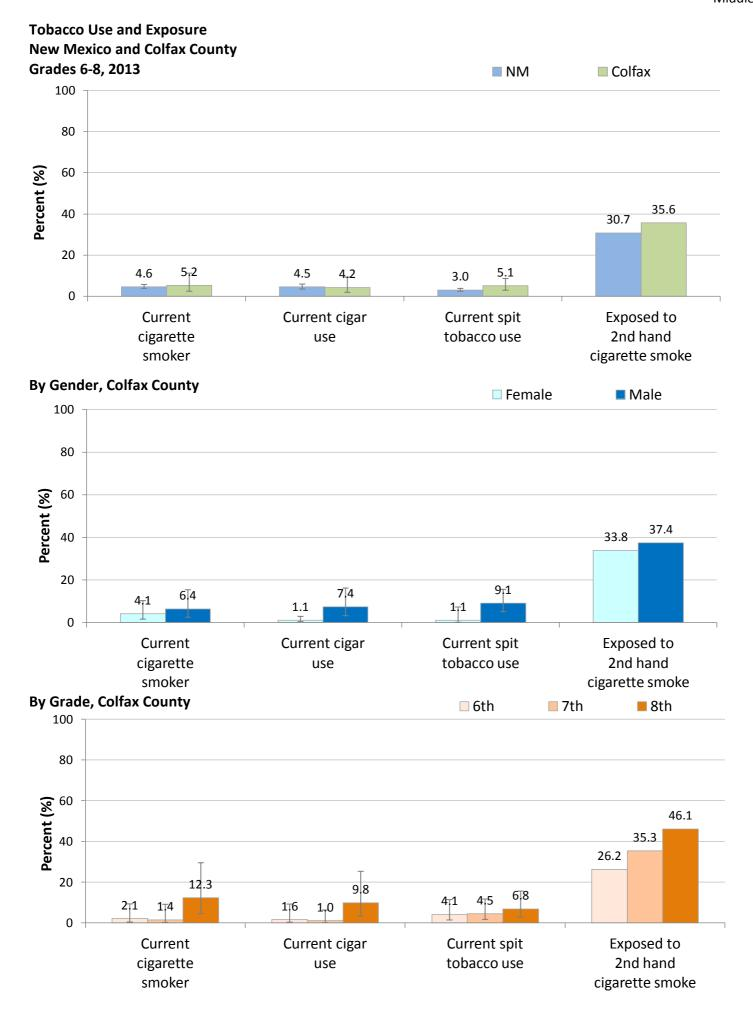


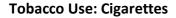


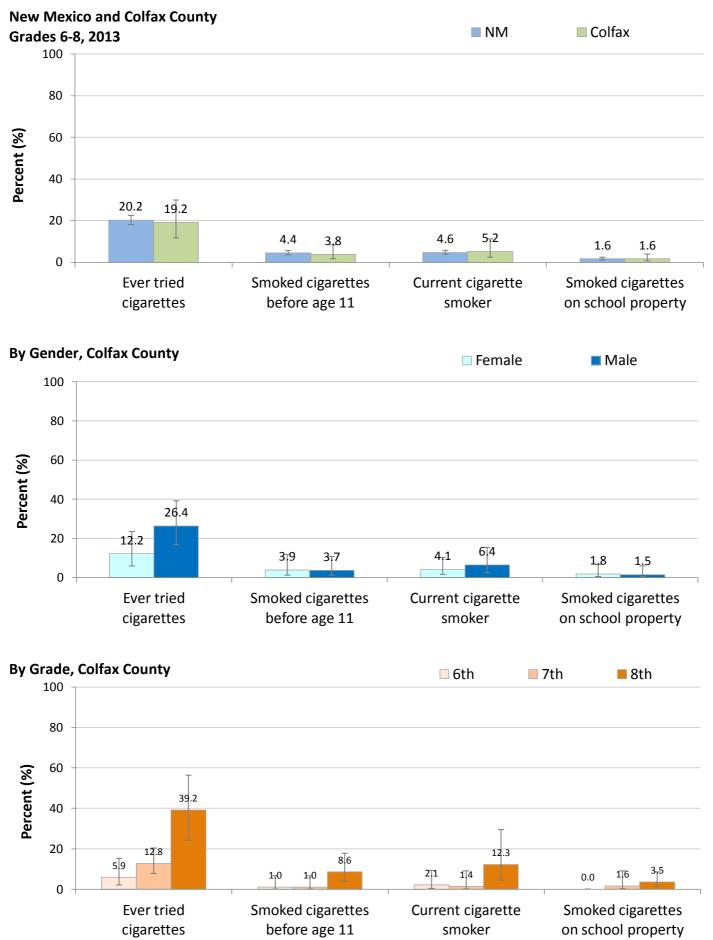
Tobacco Use and Exposure

Tobacco Use and Exposure by Year, Colfax County Grades 6-8, 2009-2013

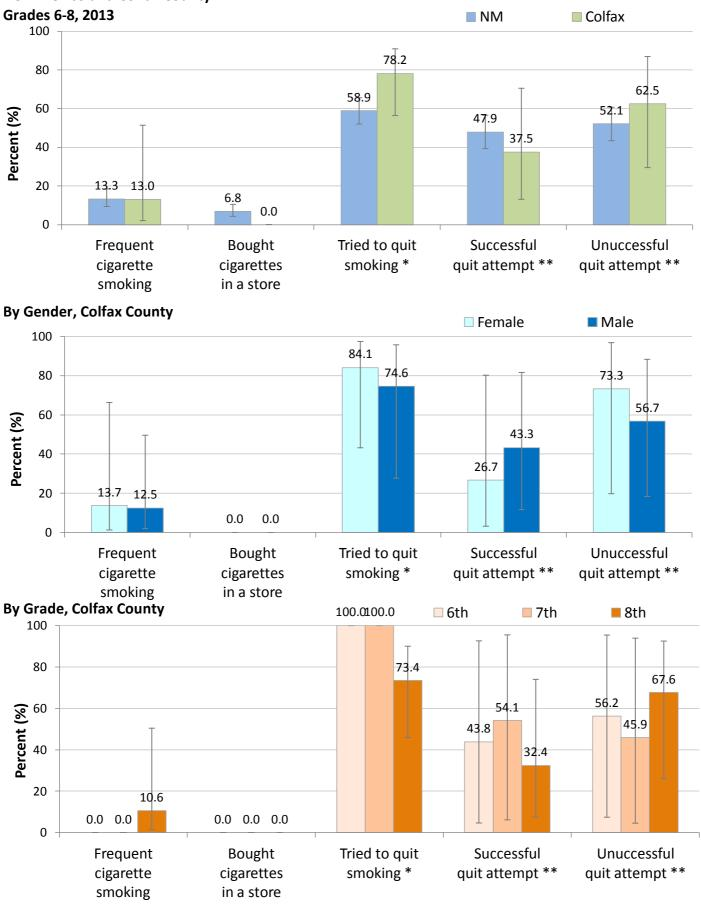








Behaviors of Current Cigarette Smokers New Mexico and Colfax County

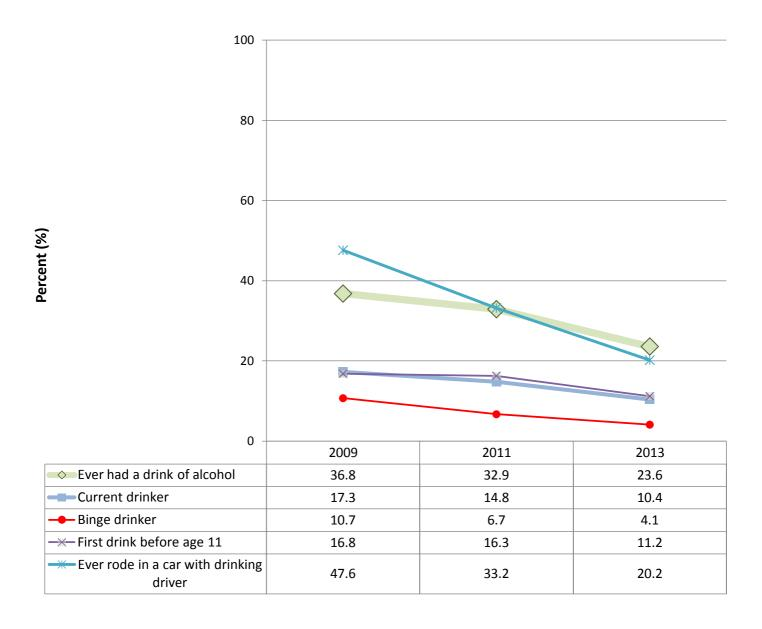


^{*} Among current cigarette smokers.

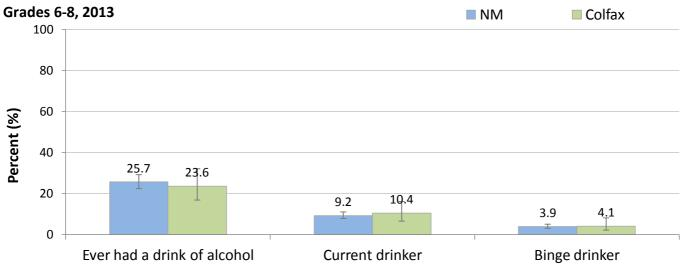
^{**} Among current cigarette smokers who tried to quit in the past 12 months.

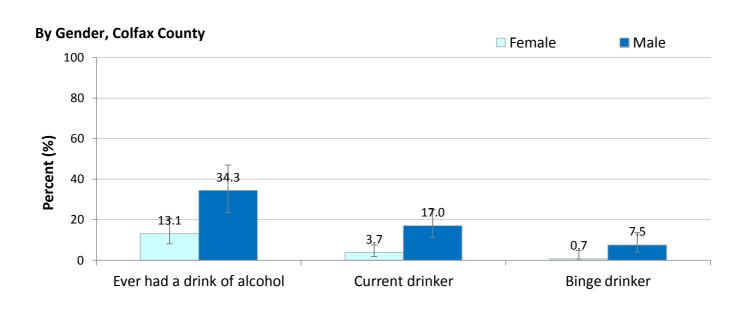
Alcohol Use

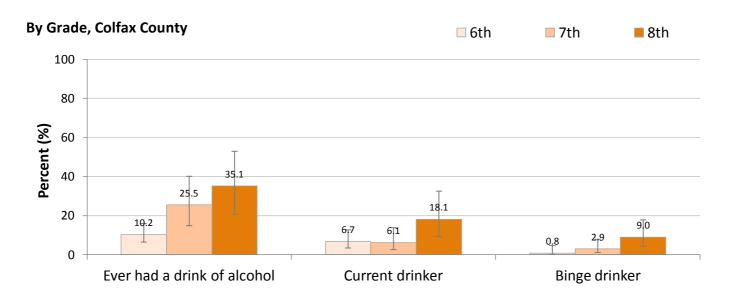
Alcohol Use by Year, Colfax County Grades 6-8, 2009-2013

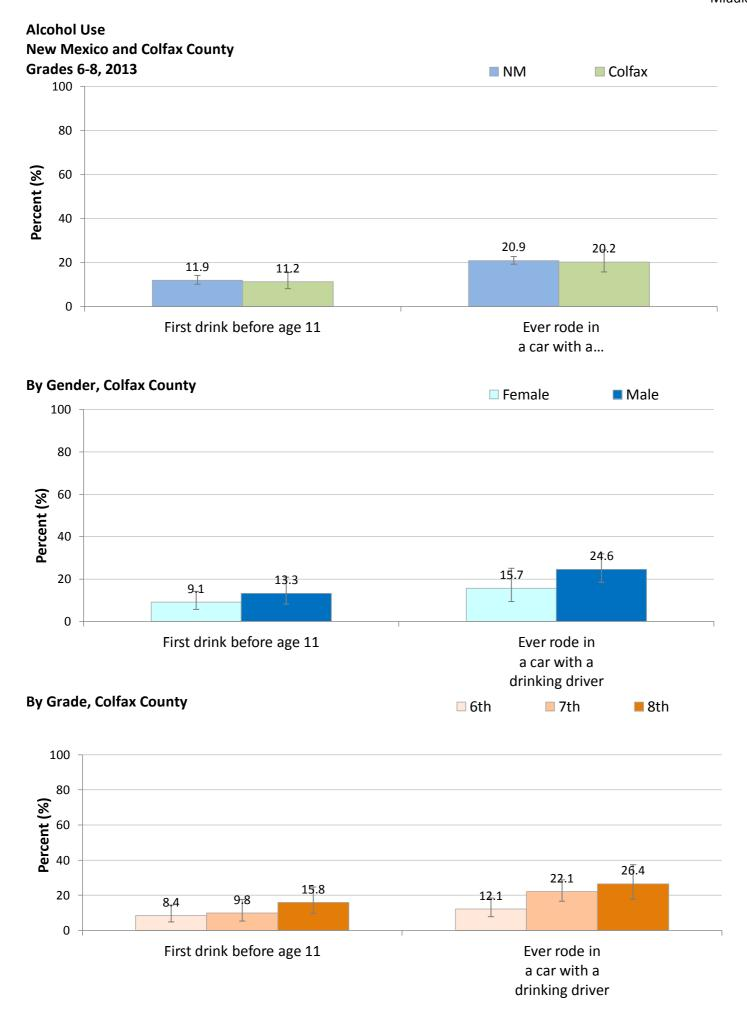




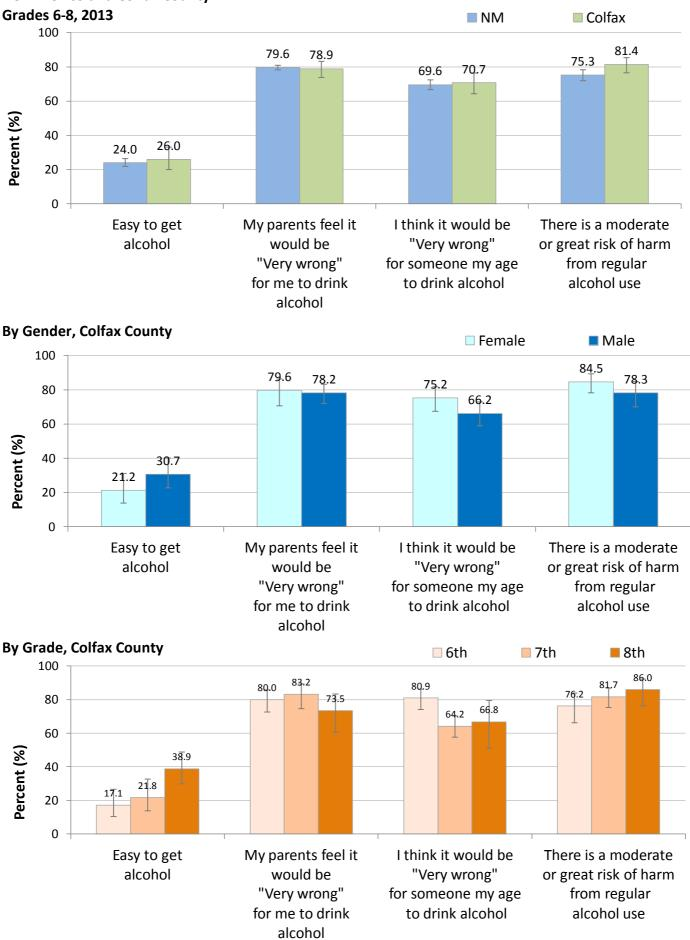








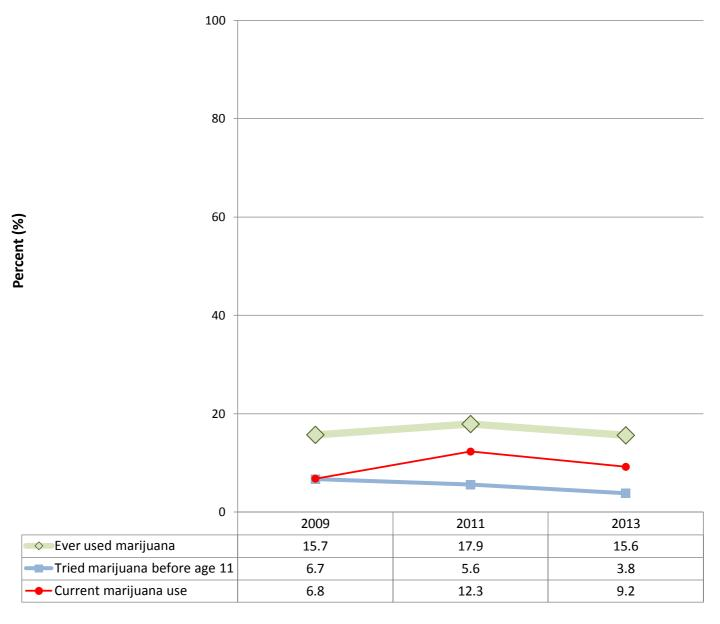
Alcohol Use: Access and Attitudes New Mexico and Colfax County

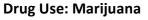


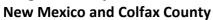
Drug Use: Marijuana

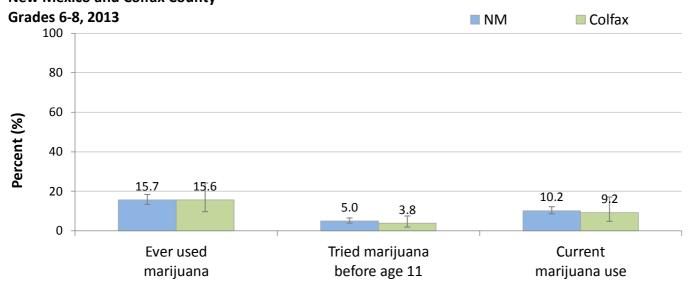
Drug Use: Marijuana Indicators

by Year, Colfax County Grades 6-8, 2009-2013

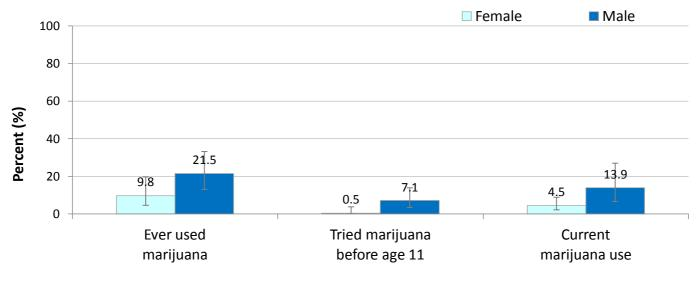


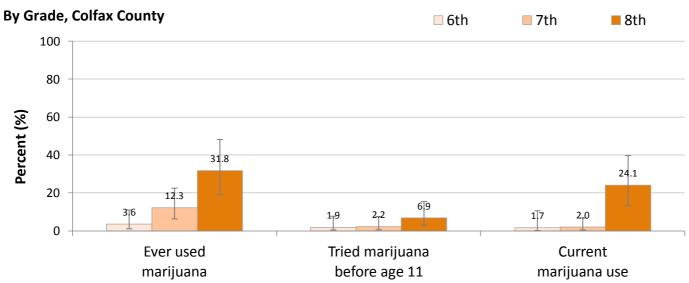






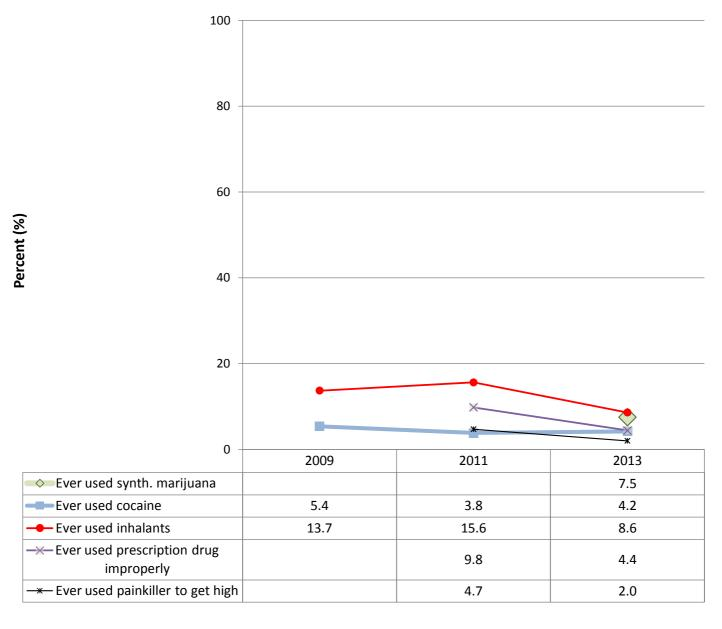
By Gender, Colfax County

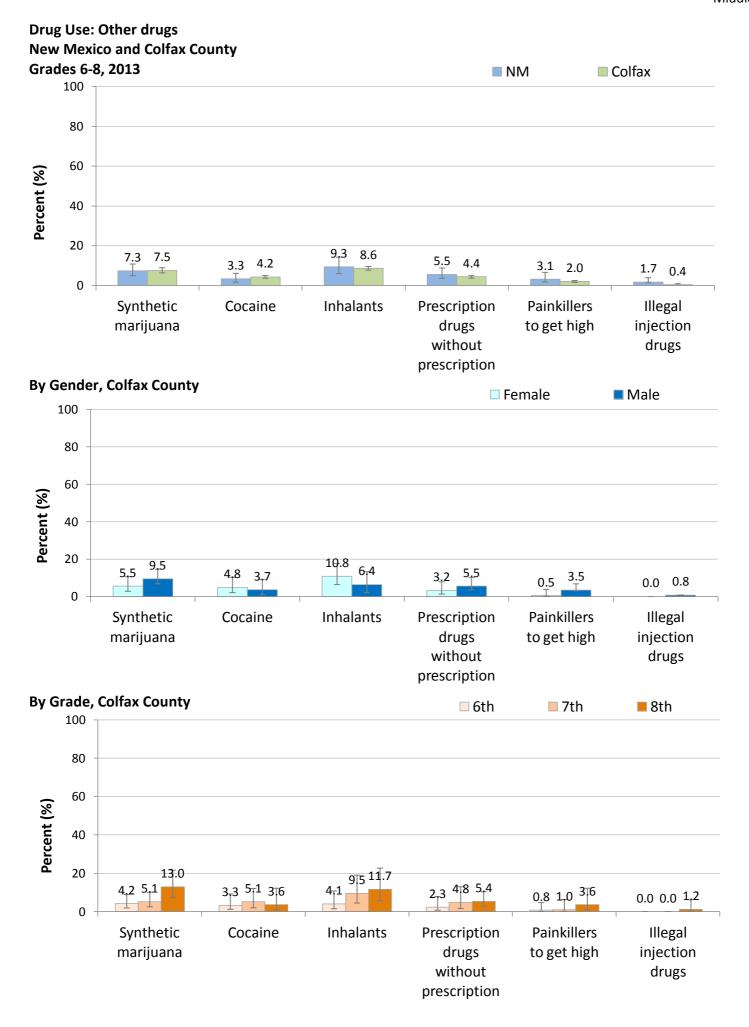




Drug Use

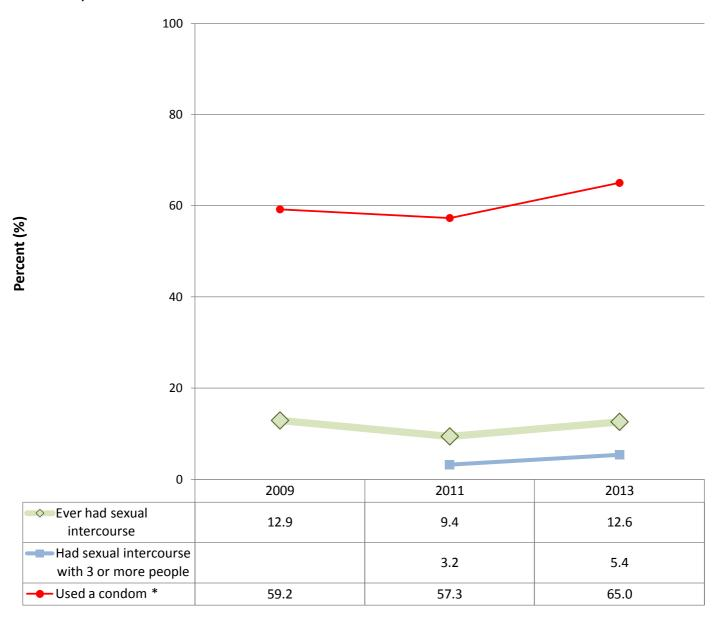
Drug Use Indicators by Year, Colfax County Grades 6-8, 2009-2013



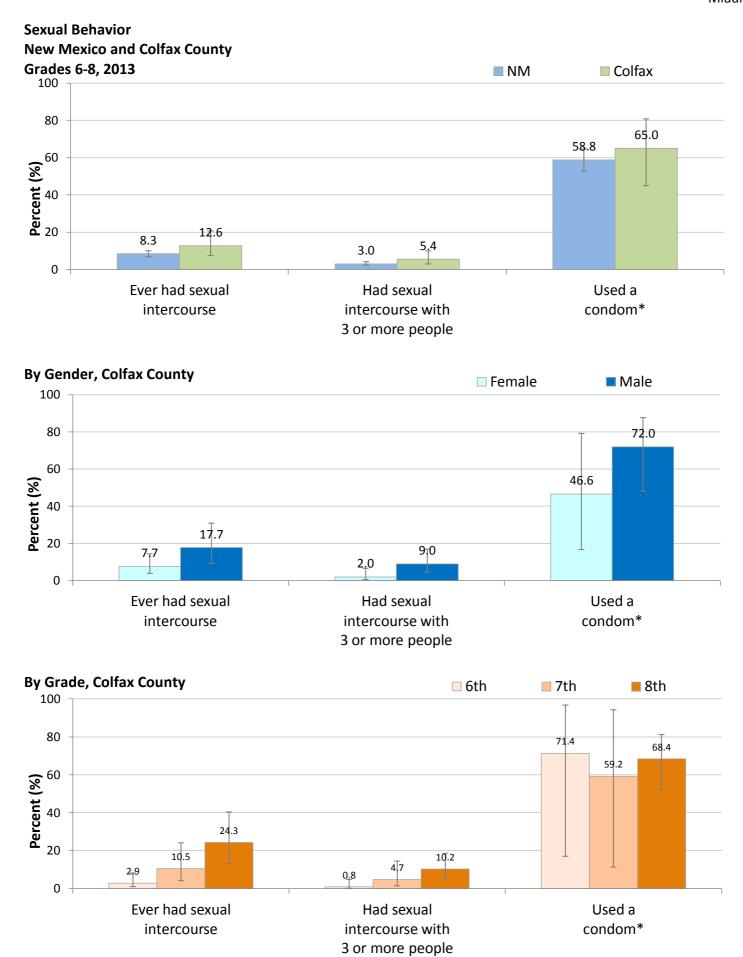


Sexual Behavior

Sexual Behavior Indicators by Year, Colfax County Grades 6-8, 2009-2013



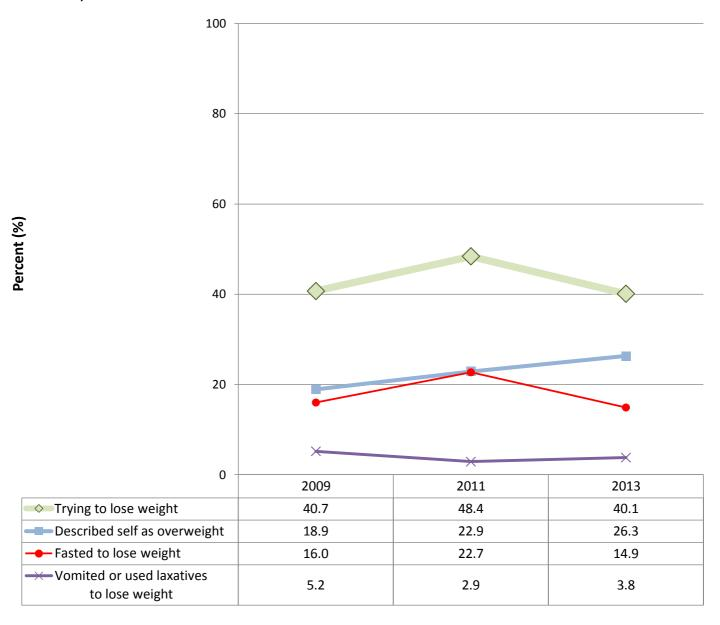
^{*} Of those who ever had sexual intercourse, the last time they had sexual intercourse.



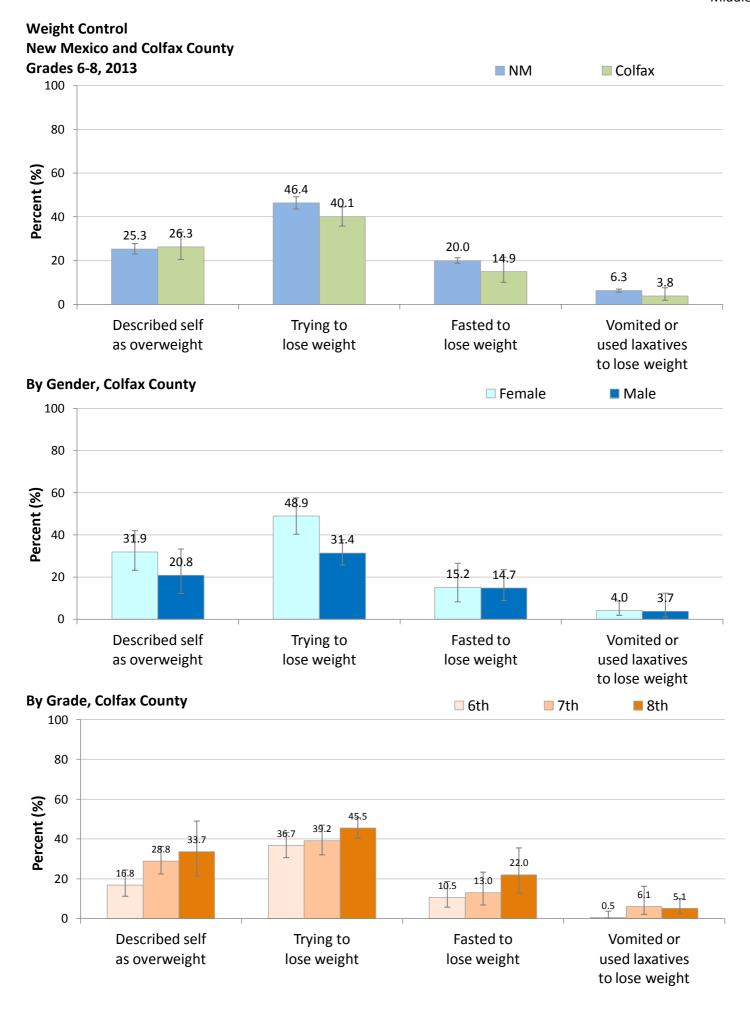
^{*} Of those who ever had sexual intercourse, the last time they had sexual intercourse.

Weight Control

Weight Control Indicators by Year, Colfax County Grades 6-8, 2009-2013

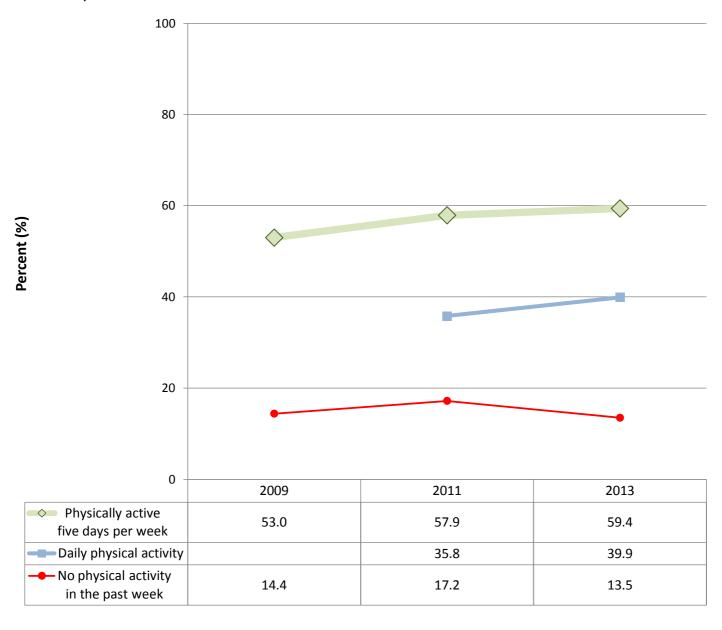


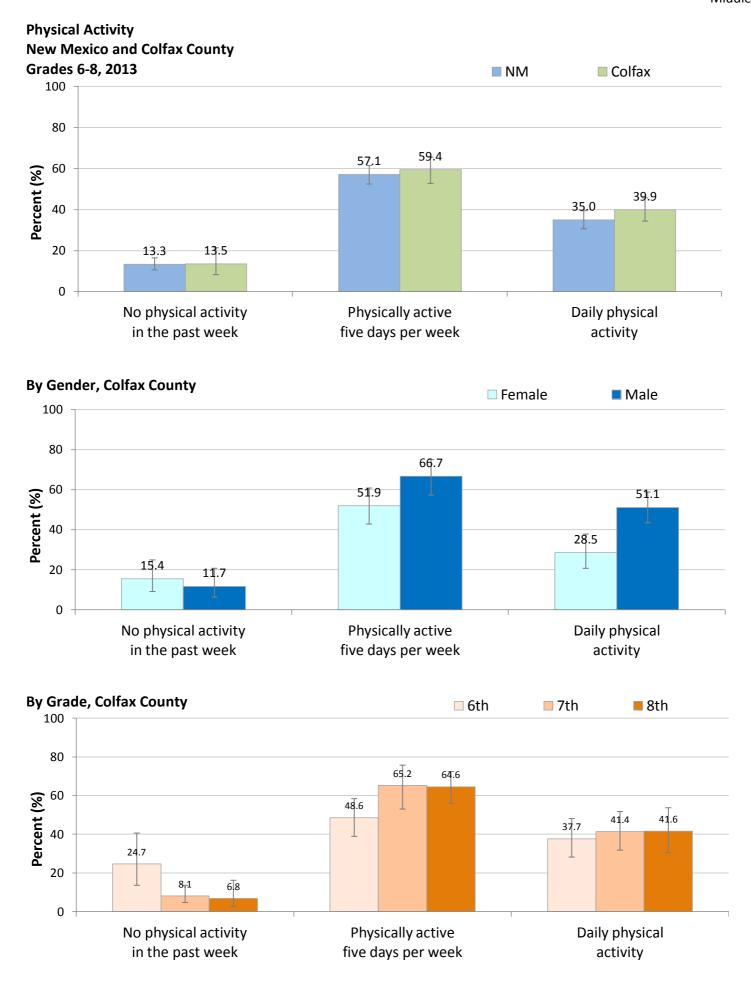
^{*} Of those who ever had sexual intercourse, the last time they had sexual intercourse.



Physical Activity

Physical Activity Indicators by Year, Colfax County Grades 6-8, 2009-2013

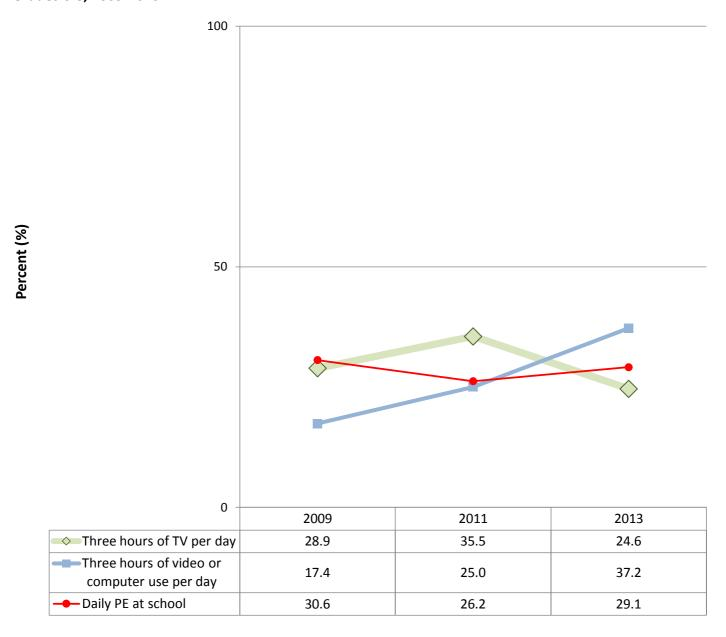


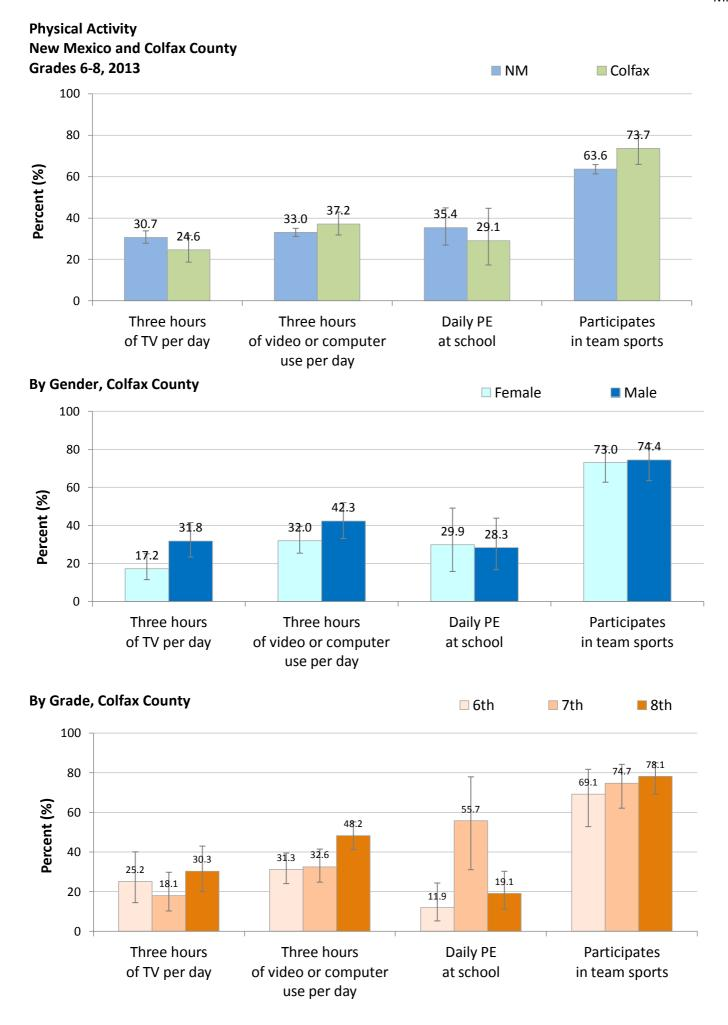


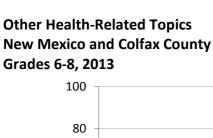
Physically active: A total of 60 minutes per day of physical activity.

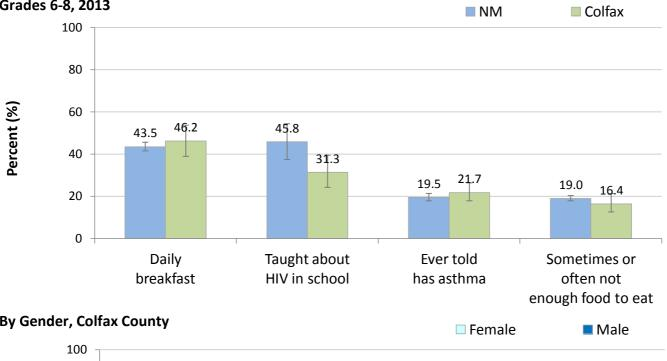
Physical Activity

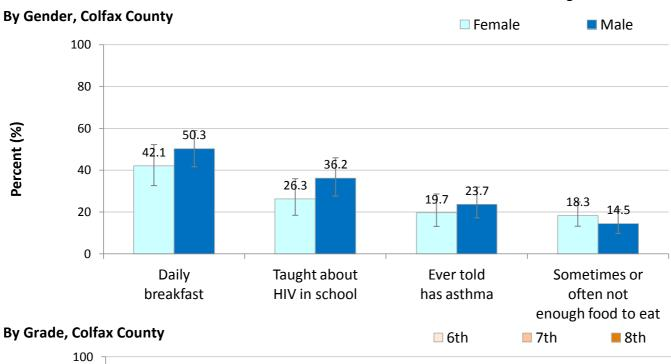
Physical Activity Indicators by Year, Colfax County Grades 6-8, 2009-2013

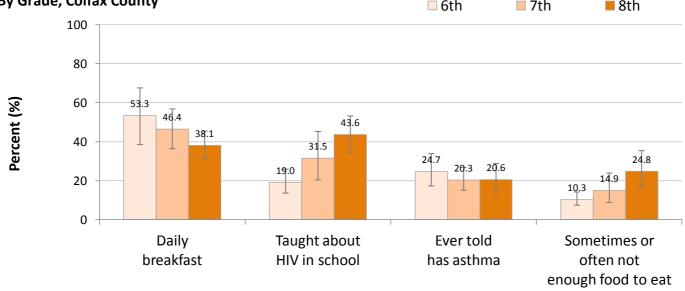






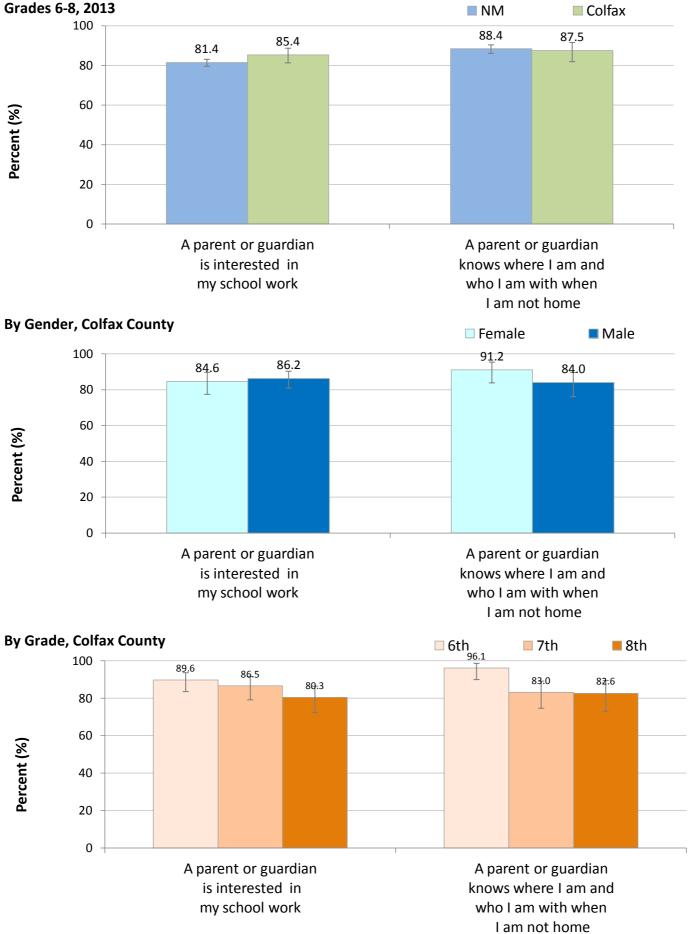






Resiliency/Protective Factors

Resiliency/Protective Factors: In the home New Mexico and Colfax County

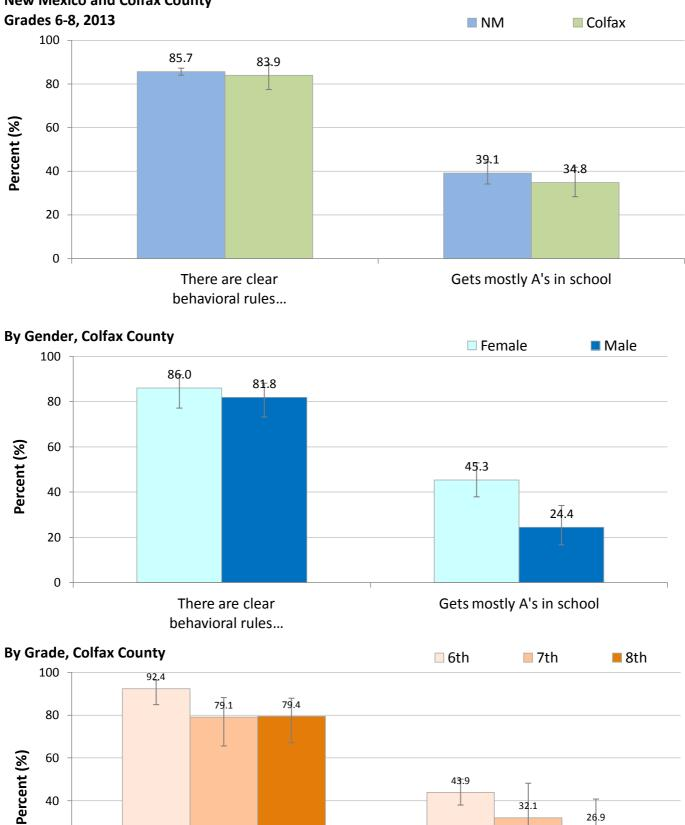


Resiliency/Protective Factors: In the school New Mexico and Colfax County

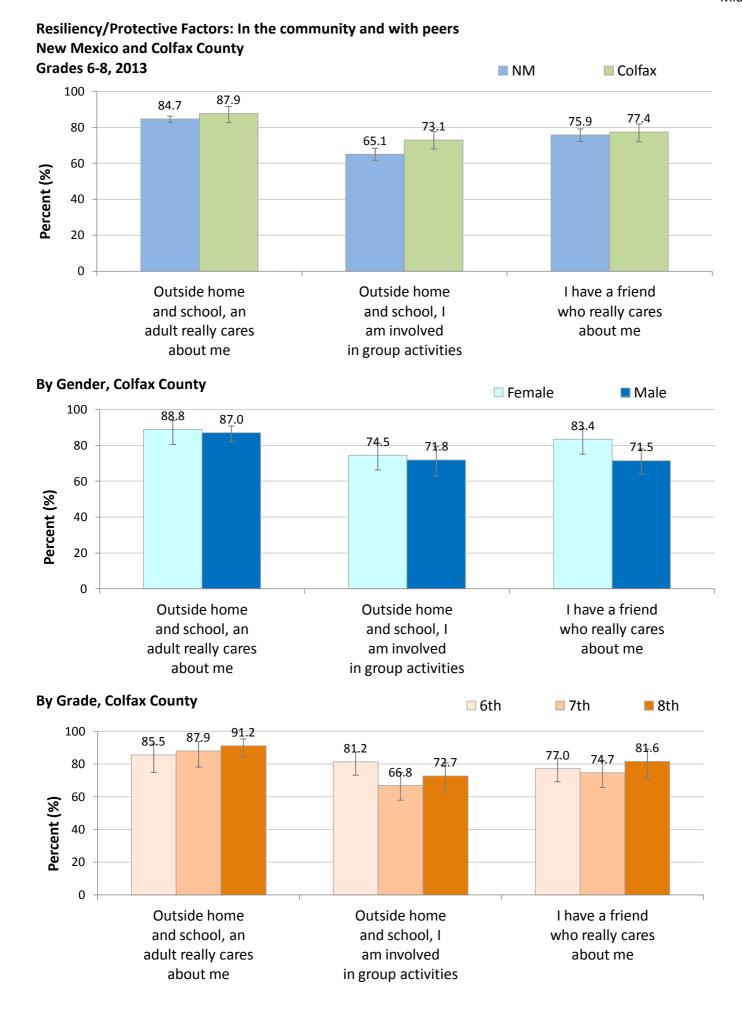
20

0

There are clear behavioral rules...



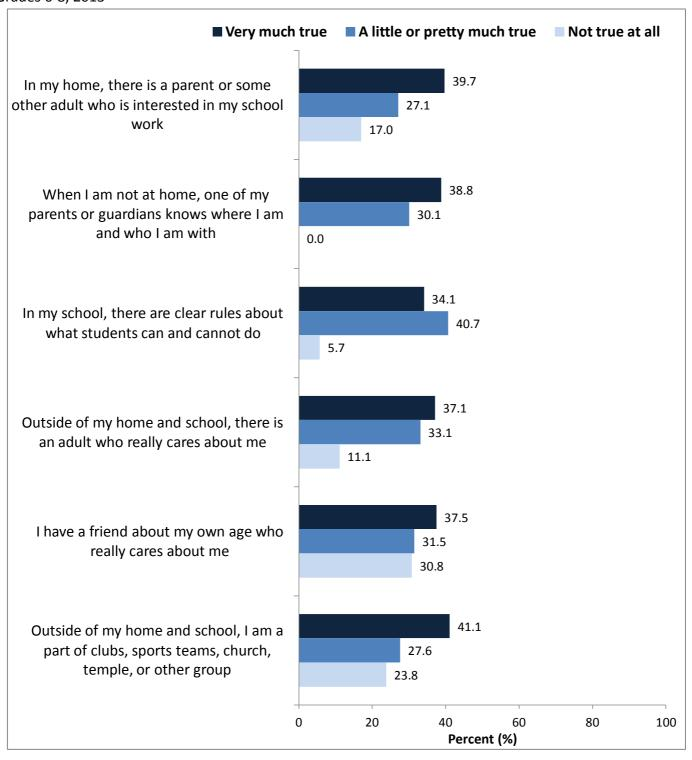
Gets mostly A's in school



Relationship Between Selected Risk Behaviors and Resiliency/Protective Factors

Got mostly A's in school

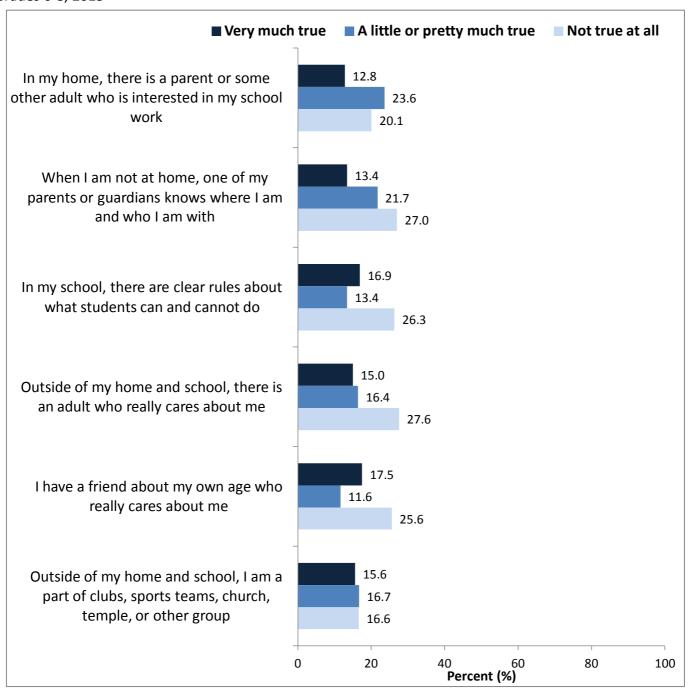
by Selected Resiliency Factors Colfax County Grades 6-8, 2013



- Of those who said it was 'Very much true' that a parent or other adult was interested in their school work, 39.7% got mostly A's in school
- Of those who said it was 'A little or pretty much true' that a parent or other adult was interested in their school work, 27.1% got mostly A's in school
- Of those who said it was 'Not true at all' that a parent or other adult was interested in their school work, 17.0% got mostly A's in school

Ever thought about killing self

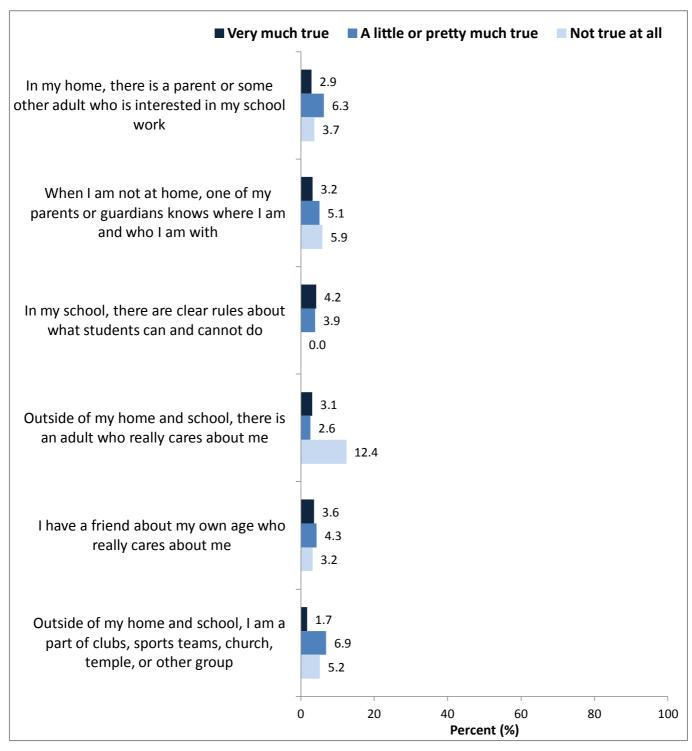
by Selected Resiliency Factors Colfax County Grades 6-8, 2013



- Of those who said it was 'Very much true' that a parent or other adult was interested in their school work, 12.8% ever seriously thought about killing themselves.
- Of those who said it was 'A little or pretty much true' that a parent or other adult was interested in their school work, 23.6% ever seriously thought about killing themselves.
- Of those who said it was 'Not true at all' that a parent or other adult was interested in their school work, 20.1% ever seriously thought about killing themselves.

Ever attempted to kill self

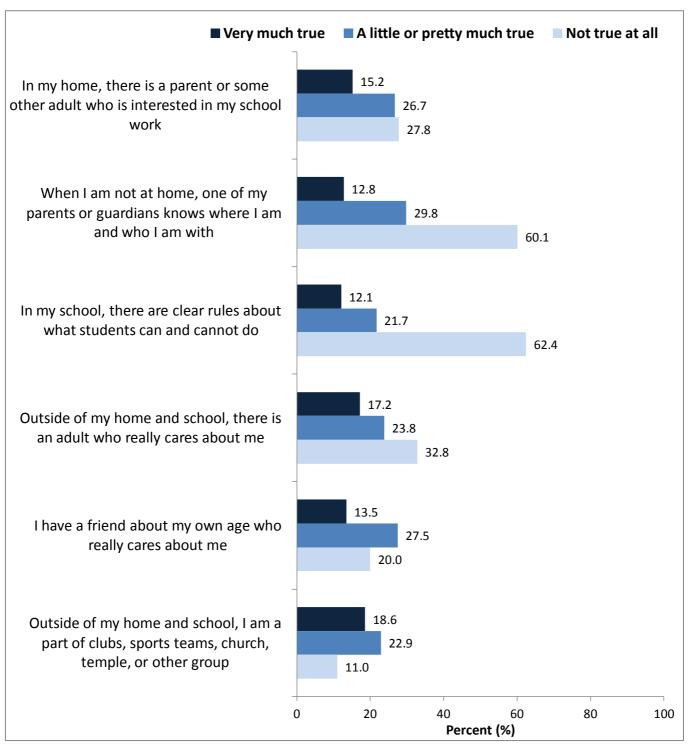
by Selected Resiliency Factors Colfax County Grades 6-8 2013



- Of those who said it was 'Very much true' that a parent or other adult was interested in their school work, 2.9% ever attempted to kill themselves.
- Of those who said it was 'A little or pretty much true' that a parent or other adult was interested in their school work, 6.3% ever attempted to kill themselves.
- Of those who said it was 'Not true at all' that a parent or other adult was interested in their school work, 3.7% ever attempted to kill themselves.

Ever tried cigarettes

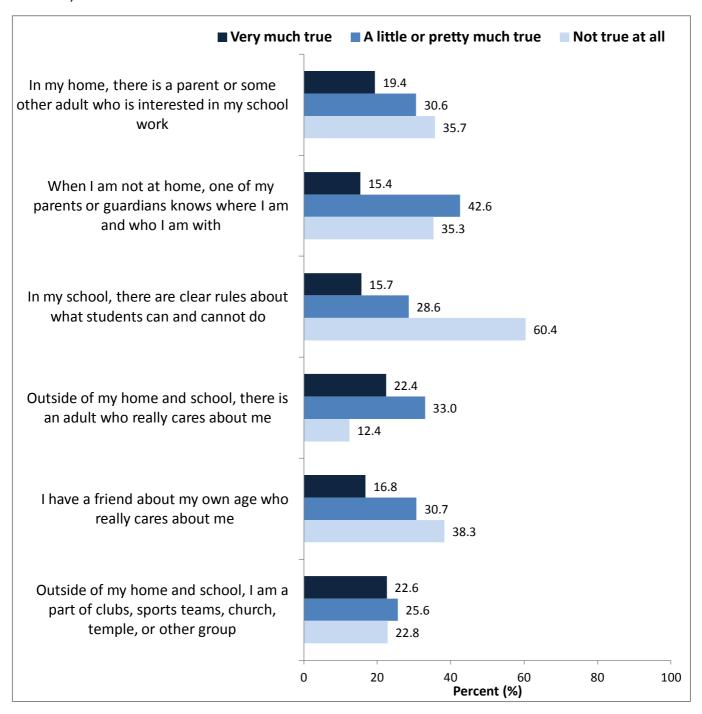
by Selected Resiliency Factors Colfax County Grades 6-8, 2013



- Of those who said it was 'Very much true' that a parent or other adult was interested in their school work, 15.2% ever tried smoking a cigarette.
- Of those who said it was 'A little or pretty much true' that a parent or other adult was interested in their school work, 26.7% ever tried smoking a cigarette.
- Of those who said it was 'Not true at all' that a parent or other adult was interested in their school work, 27.8% ever tried smoking a cigarette.

Ever had a drink of alcohol

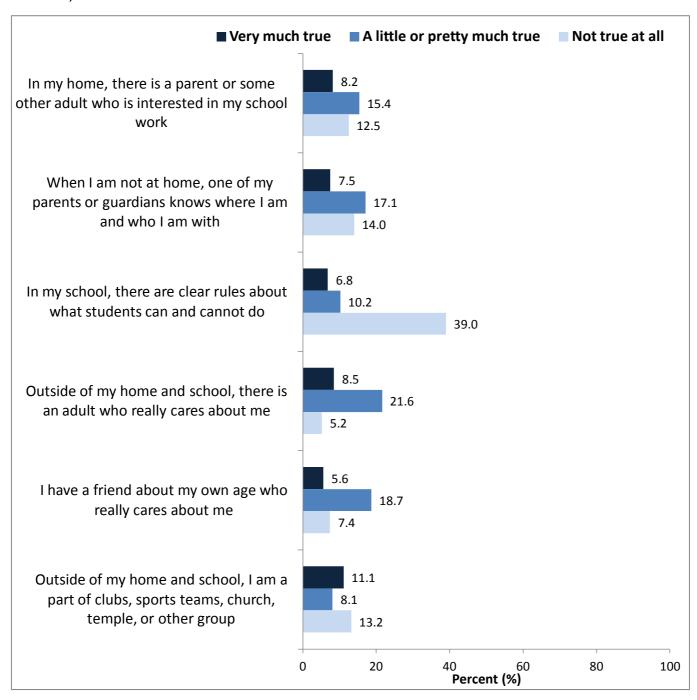
by Selected Resiliency Factors Colfax County Grades 6-8, 2013



- Of those who said it was 'Very much true' that a parent or other adult was interested in their school work, 19.4% ever had a drink of alcohol.
- Of those who said it was 'A little or pretty much true' that a parent or other adult was interested in their school work, 30.6% ever had a drink of alcohol.
- Of those who said it was 'Not true at all' that a parent or other adult was interested in their school work, 35.7% ever had a drink of alcohol.

Current drinking

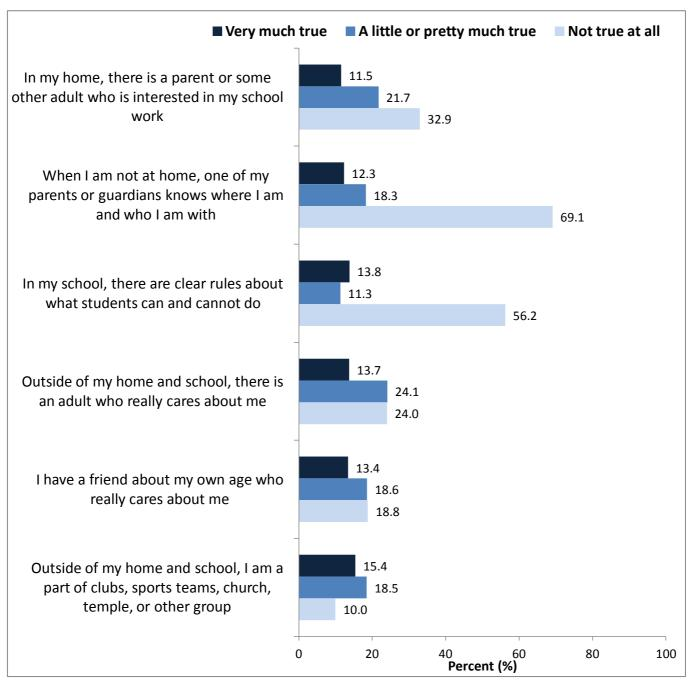
by Selected Resiliency Factors Colfax County Grades 6-8, 2013



- Of those who said it was 'Very much true' that a parent or other adult was interested in their school work, 8.2% engaged in current drinking.
- Of those who said it was 'A little or pretty much true' that a parent or other adult was interested in their school work, 15.4% engaged in current drinking.
- Of those who said it was 'Not true at all' that a parent or other adult was interested in their school work, 12.5% engaged in current drinking.

Ever used marijuana

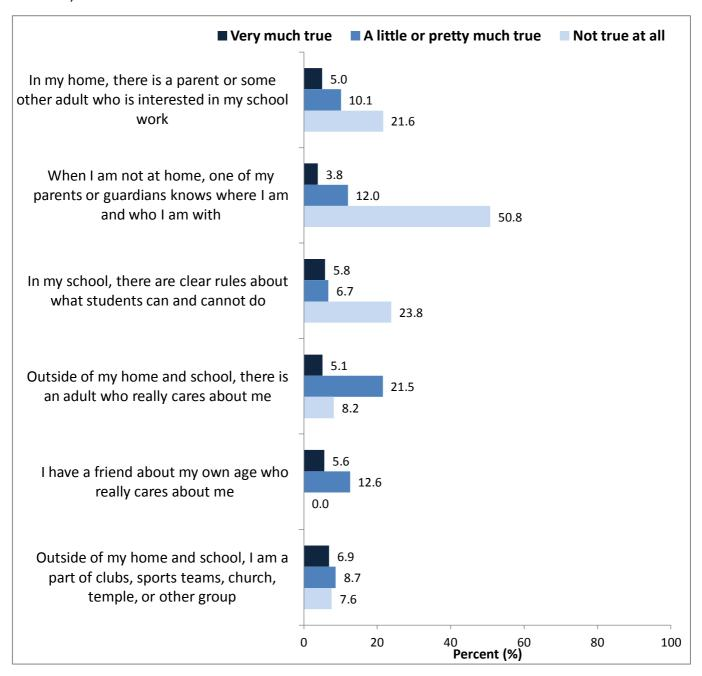
by Selected Resiliency Factors Colfax County Grades 6-8, 2013



- Of those who said it was 'Very much true' that a parent or other adult was interested in their school work, 11.5% ever used marijuana.
- Of those who said it was 'A little or pretty much true' that a parent or other adult was interested in their school work, 21.7% ever used marijuana.
- Of those who said it was 'Not true at all' that a parent or other adult was interested in their school work, 32.9% ever used marijuana.

Ever used synthetic marijuana

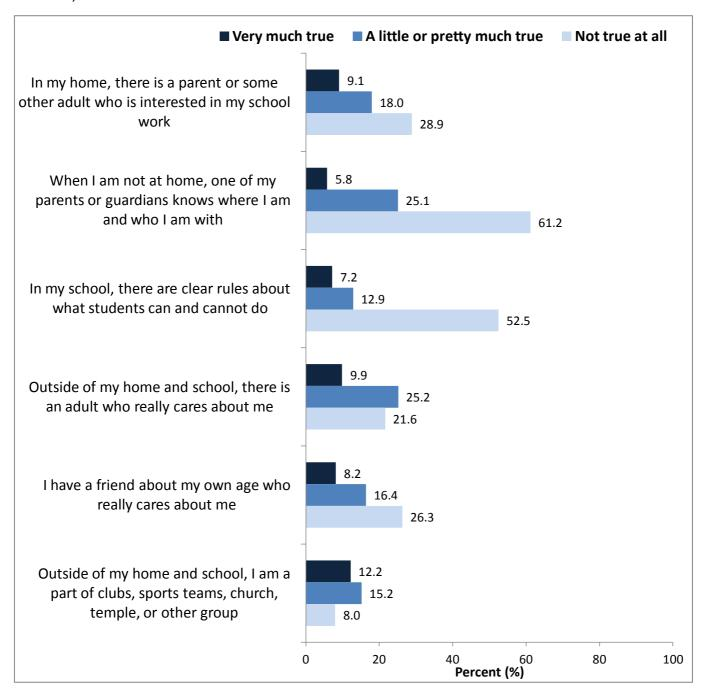
by Selected Resiliency Factors Colfax County Grades 6-8, 2013



- Of those who said it was 'Very much true' that a parent or other adult was interested in their school work, 5.0% ever used synthetic marijuana.
- Of those who said it was 'A little or pretty much true' that a parent or other adult was interested in their school work, 10.1% ever used synthetic marijuana.
- Of those who said it was 'Not true at all' that a parent or other adult was interested in their school work, 21.6% ever used synthetic marijuana.

Ever had sexual intercourse

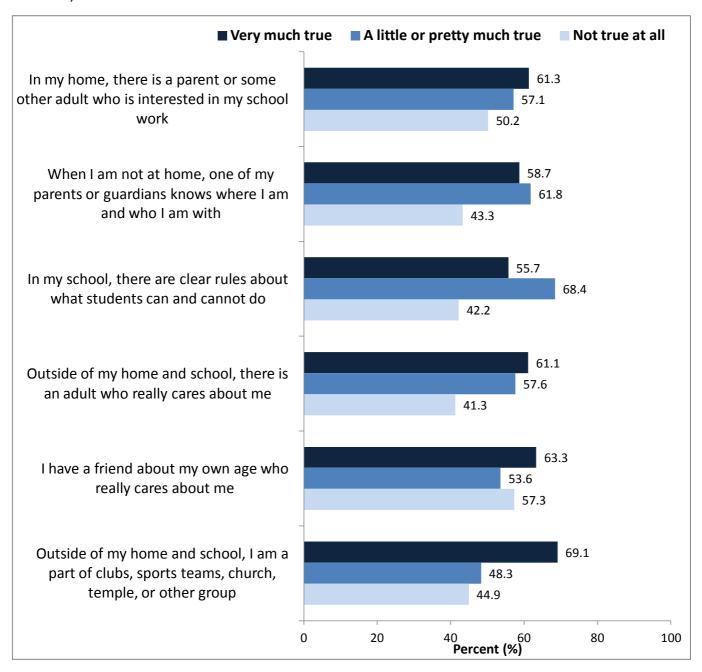
by Selected Resiliency Factors Colfax County Grades 6-8, 2013



- Of those who said it was 'Very much true' that a parent or other adult was interested in their school work, 9.1% ever had sexual intercourse.
- Of those who said it was 'A little or pretty much true' that a parent or other adult was interested in their school work, 18.0% ever had sexual intercourse.
- Of those who said it was 'Not true at all' that a parent or other adult was interested in their school work, 28.9% ever had sexual intercourse.

Physically active five days per week

by Selected Resiliency Factors Colfax County Grades 6-8, 2013



- Of those who said it was 'Very much true' that a parent or other adult was interested in their school work, 61.3% were physically active on at least five days per week.
- Of those who said it was 'A little or pretty much true' that a parent or other adult was interested in their school work, 57.1% were physically active on at least five days per week.
- Of those who said it was 'Not true at all' that a parent or other adult was interested in their school work, 50.2% were physically active on at least five days per week.

Appendix A Questionnaire with Results

${\bf 2013~Middle~School~Question naire}$

NM YRRS

Colfax County

	Number of	
	responses	<u>%</u>
1. How old are you?		
A. 10 years old or younger	0	0.0%
B. 11 years old	65	24.8%
C. 12 years old	77	29.4%
D. 13 years old	88	33.6%
E. 14 years old	27	10.3%
F. 15 years old	5	1.9%
G. 16 years old or older	0	0.0%
2. What is your sex?		
A. Female	129	49.2%
B. Male	133	50.8%
3. In what grade are you?		
A. 6th grade	88	34.8%
B. 7th grade	83	32.8%
C. 8th grade	89	37.2%
D. Ungraded or other grade	2	0.8%
4. Are you Hispanic or Latino?		
A. Yes	163	64.4%
B. No	90	35.6%
5. What is your race? (Select one or more responses.)		
A. American Indian or Alaska Native	34	14.2%
B. Asian	4	1.7%
C. Black or African American	23	9.6%
D. Native Hawaiian or Other Pacific Islander	9	3.8%
E. White	189	79.1%

	Weighted	
	Percent (%)	(95% CI)
6. During the past 12 months, how would you describe your grades in school?	<u>(70)</u>	<u>(22 / 0 C1)</u>
A. Mostly A's	30.9	(24.6-38.0)
B. Mostly B's	33.3	(28.7-38.2)
C. Mostly C's	22.8	(17.5-29.0)
D. Mostly D's	1.3	(0.4-4.8)
E. Mostly F's	0.7	(0.2-2.8)
F. None of these grades	0.0	()
G. Not sure	11.0	(7.6-15.7)
7. Which one of these groups best describes you?		
A. American Indian or Alaska Native	4.9	(2.8-8.5)
B. Asian	0.0	()
C. Black or African American	3.9	(2.0-7.6)
D. Hispanic or Latino	51.0	(42.9-59.2)
E. Native Hawaiian or Other Pacific Islander	1.2	(0.3-4.7)
F. White	39.0	(31.5-47.1)
Personal Safety		
The next 3 questions ask about personal safety.		
8. When you ride a bicycle, how often do you wear a helmet?		
A. I do not ride a bicycle	15.6	(10.6-22.3)
B. Never wear a helmet	50.5	(43.7-57.2)
C. Rarely wear a helmet	14.7	(10.5-20.4)
D. Sometimes wear a helmet	5.8	(3.9-8.5)
E. Most of the time wear a helmet	7.2	(4.3-12.0)
F. Always wear a helmet	6.2	(3.9-9.7)
9. How often do you wear a seat belt when riding in a car?		
A. Never	1.7	(0.6-5.1)
B. Rarely	2.5	(1.2-5.2)
C. Sometimes	8.1	(4.4-14.3)
D. Most of the time	21.2	(15.6-28.1)
E. Always	66.5	(58.2-73.9)

10. Have you ever ridden in a car driven by someone who had been drinking alcohol?		
A. Yes	20.2	(15.7-25.7)
B. No	63.1	(57.1-68.7)
C. Not sure	16.7	(11.3-23.9)
Violence-Related Behaviors		
The next 2 questions ask about violence-related behaviors.		
11. Have you ever carried a weapon, such as a gun, knife, or club?		
A. Yes	40.8	(32.9-49.2)
B. No	59.2	(50.8-67.1)
12. Have you ever been in a physical fight?		
A. Yes	50.9	(44.3-57.5)
B. No	49.1	(42.5-55.7)
Bullying		
The next 2 questions ask about bullying. Bullying is when 1 or more students tease,		
threaten, spread rumors about, hit, shove, or hurt another student over and over again. It		
is not bullying when 2 students of about the same strength or power argue or fight or		
tease each other in a friendly way.		
13. Have you ever been bullied on school property?		
A. Yes	52.9	(45.0-60.7)
B. No	47.1	(39.3-55.0)
14. Have you ever been electronically bullied? (Count being bullied through e-mail, chat rooms, instant messaging, Web sites, or texting.)		
A. Yes	19.1	(14.3-24.9)
B. No	80.9	(75.1-85.7)
Sadness and Attempted Suicide		
The next 3 questions ask about attempted suicide. Sometimes people feel so depressed about the future that they may consider attempting suicide or killing themselves.		
15 Have you ever seriously thought about killing yourself?		
A. Yes	16.4	(13.1-20.3)
B. No	83.6	(79.7-86.9)

		iviidule
16 Have you ever made a plan about how you would kill yourself?		
A. Yes	9.1	(5.8-13.9)
B. No	90.9	(86.1-94.2)
17. Have you ever tried to kill yourself?		
A. Yes	4.1	(2.5-6.7)
B. No	95.9	(93.3-97.5)
Tobacco Use		
The next 17 questions ask about tobacco use.		
18. Have you ever tried cigarette smoking, even one or two puffs?		
A. Yes	19.2	(11.7-29.9)
B. No	80.8	(70.1-88.3)
D. 110	00.0	(70.1 00.3)
19. How old were you when you smoked a whole cigarette for the first time?		
A. I have never smoked a whole cigarette	86.4	(75.7-92.9)
B. 8 years old or younger	1.4	(0.5-3.5)
C. 9 years old	1.1	(0.4-3.3)
D. 10 years old	1.3	(0.6-3.1)
E. 11 years old	3.1	(1.3-7.2)
F. 12 years old	3.2	(1.6-6.2)
G. 13 years old or older	3.5	(1.4-8.6)
20. About how many cigarettes have you smoked in your entire life?		
B. 1 or more puffs but never a whole cigarette	82.3	(72.4-89.3)
C. 1 cigarette	6.5	(3.8-11.0)
D. 2 to 5 cigarettes	1.8	(0.6-4.8)
E. 6 to 15 cigarettes (about ½ a pack total)	3.1	(1.1-8.3)
F. 16 to 25 cigarettes (about 1 pack total)	4.0	(1.7-8.8)
G. 26 to 99 cigarettes (more than 1 pack, but less than 5 packs)	0.0	()
H. 100 or more cigarettes (5 or more packs)	1.1	(0.4-3.4)
A. 0 cigarettes	1.3	(0.5-3.6)
21. During the past 30 days, on how many days did you smoke cigarettes?		
A. 0 days	94.8	(88.8-97.6)
B. 1 or 2 days	2.4	(1.0-5.5)
C. 3 to 5 days	1.3	(0.3-5.7)
D. 6 to 9 days	0.5	(0.3-3.7) $(0.1-3.3)$
E. 10 to 19 days	0.3	(0.1-3.3) $(0.1-2.7)$
F. 20 to 29 days	0.4	(0.1-2.7) ()
G. All 30 days	0.0	(0.2-2.9)
O. Thi 50 days	0.7	(0.2-2.7)

22. Have you ever smoked cigarettes daily, that is, at least one cigarette every day for 30 days?		
A. Yes	2.8	(1.0-7.6)
B. No	97.2	(92.4-99.0)
23. During the past 30 days, on how many days did you smoke cigarettes on school property?		
A. 0 days	98.4	(96.1-99.3)
B. 1 or 2 days	1.6	(0.7-3.9)
C. 3 to 5 days	0.0	()
D. 6 to 9 days	0.0	()
E. 10 to 19 days	0.0	()
F. 20 to 29 days	0.0	()
G. All 30 days	0.0	()
24. During the past 30 days, how did you usually get your own cigarettes? (Select only one response.)		
A. I did not smoke cigarettes during the past 30 days	94.7	(88.7-97.6)
B. I bought them in a store such as a convenience store, supermarket, discount store,		
or gas station	0.0	()
C. I bought them from a vending machine	0.8	(0.2-2.9)
D. I gave someone else money to buy them for me	0.3	(0.0-2.0)
E. I borrowed (or bummed) them from someone else	0.5	(0.1-3.3)
F. A person 18 years old or older gave them to me	0.0	()
G. I took them from a store or family member	2.2	(0.4-11.3)
H. I got them some other way	1.6	(0.5-4.9)
25. During the past 30 days, what brand of cigarettes did you usually smoke? (Select only one response.)		
A. I did not smoke cigarettes during the past 30 days	91.5	(84.4-95.5)
B. I do not have a usual brand	1.6	(0.7-3.9)
C. Camel	2.2	(0.7-6.1)
D. Marlboro	4.8	(2.3-9.4)
E. Newport	0.0	()
F. Virginia Slims	0.0	()
G. GPS, Basic, or Doral	0.0	()
H. Some other brand	0.0	()

26. During the past 30 days, how many times have you seen or heard commercials on TV, the Internet, or on the radio about the dangers of cigarette smoking?		
A. 0 times	30.8	(22.9-40.0)
B. 1 to 3 times during the past 30 days	22.2	(17.9-27.3)
C. 1 to 3 times during the past week	16.5	(10.8-24.3)
D. Daily or almost daily	18.9	(15.6-22.8)
E. More than once a day	11.5	(7.2-17.8)
27. During the past 12 months, did you ever try to quit smoking cigarettes?		
A. I did not smoke during the past 12 months	89.6	(82.4-94.0)
B. Yes	7.1	(3.7-13.3)
C. No	3.3	(1.8-6.2)
28. During the past 30 days, on how many days did you smoke cigars, cigarillos, or little		
cigars?		
A. 0 days	95.8	(90.7-98.1)
B. 1 or 2 days	1.6	(0.7-3.7)
C. 3 to 5 days	1.3	(0.2-8.6)
D. 6 to 9 days	1.0	(0.3-2.9)
E. 10 to 19 days	0.0	()
F. 20 to 29 days	0.0	()
G. All 30 days	0.4	(0.1-2.8)
29. During the past 30 days, on how many days did you use chewing tobacco, snuff, or dip, such as Redman, Levi Garrett, Beechnut, Skoal, Skoal Bandits, or Copenhagen?		
A. 0 days	94.9	(91.4-97.1)
B. 1 or 2 days	2.0	(0.8-5.0)
C. 3 to 5 days	1.4	(0.4-4.2)
D. 6 to 9 days	1.8	(0.6-4.9)
E. 10 to 19 days	0.0	()
F. 20 to 29 days	0.0	()
G. All 30 days	0.0	()
30. During the past 7 days, on how many days were you in the same room with someone who was smoking cigarettes?		
A. 0 days	64.4	(56.9-71.2)
B. 1 or 2 days	16.9	(12.3-22.8)
C. 3 or 4 days	5.9	(3.9-8.8)
D. 5 or 6 days	3.3	(1.8-6.0)
E. 7 days	9.5	(6.3-14.2)

A. Definitely yes	31. Do you think smoke from other people's cigarettes is harmful to you?		
B. Probably yes C. Probably not D. Definitely not 3. Do you think that you will try smoking a cigarette soon? A. I have already tried smoking cigarettes B. Yes A. Definitely yes A. Definitely yes A. Definitely yes A. Definitely yes D. Definitely		57.9	(51.8-63.8)
C. Probably not 10.0 Effinitely not 4.2 (2.1-8.1) 32. Do you think that you will try smoking a cigarette soon? A. I have already tried smoking cigarettes 9.8 (5.3-17.3) B. Yes 6.6 (3.9-11.0) C. No 83.6 (77.0-88.7) 33. Do you think you will smoke a cigarette at anytime during the next year? A. Definitely yes 1.4 (0.5-3.4) B. Probably pos 5.0 (2.8-8.8) C. Probably not 12.0 (8.8-16.2) D. Definitely not 81.6 (75.7-86.3) 34. If one of your best friends offered you a cigarette, would you smoke it? A. Definitely yes 5.4 (2.8-10.2) D. Definitely not 17.1 (12.7-22.6) B. Probably not 17.1 (12.7-22.6) D. Definitely not 75.5 (67.7-81.9) Alcohol The next 8 questions ask about drinking alcohol. This includes drinking beer, wine, wine coolers, and liquor such as rum, gin, vodka, or whiskey. For these questions, drinking alcohol does not include drinking a few sips of wine for religious purposes. 35. Have you ever had a drink of alcohol, other than a few sips? A. Yes 23.6 (16.8-32.1) A. Yes 8.8 (6.3-17.3) B. No 76.1 (67.6-82.8) B. No 76.2 (67.6-82.8) B. 8 years old or younger 5.7 (3.5-9.1) C. 9 years old 1.8 (6.6-4.8) D. 10 years old 3.8 (1.8-7.6) E. 11 years old 3.5 (1.4-8.3)	• •	27.5	
D. Definitely not 4,2 (2.1-8.1) 32. Do you think that you will try smoking a cigarette soon? A. I have already tried smoking cigarettes B. Yes 6,6 (3.9-11.0) C. No 83.6 (77.0-88.7) 33. Do you think you will smoke a cigarette at anytime during the next year? A. Definitely yes 1,4 (0.5-3.4) B. Probably yes 5,0 (2.8-8.8) C. Probably not 12.0 (8.8-16.2) D. Definitely not 81.6 (75.7-86.3) 34. If one of your best friends offered you a cigarette, would you smoke it? A. Definitely yes 5,0 (0.8-4.6) B. Probably yes 5,4 (2.8-10.2) C. Probably not 17.1 (12.7-22.6) D. Definitely not 17.1 (12.7-22.6) D. Definitely not 17.1 (12.7-22.6) D. Definitely not 75.5 (67.7-81.9) Alcohol The next 8 questions ask about drinking alcohol. This includes drinking beer, wine, wine coolers, and liquor such as rum, gin, vodka, or whiskey. For these questions, drinking alcohol does not include drinking a few sips of wine for religious purposes. 35. Have you ever had a drink of alcohol, other than a few sips? A. Yes 23.6 (16.8-32.1) B. No 76.4 (67.9-83.2) 36. How old were you when you had your first drink of alcohol other than a few sips? A. I have never had a drink of alcohol other than a few sips? A. I have never had a drink of alcohol other than a few sips? A. I have never had a drink of alcohol other than a few sips? A. I have never had a drink of alcohol other than a few sips? A. I have never had a drink of alcohol other than a few sips? A. I have never had a drink of alcohol other than a few sips? A. I have never had a drink of alcohol other than a few sips? A. I have never had a drink of alcohol other than a few sips? A. I have never had a drink of alcohol other than a few sips? A. I have never had a drink of alcohol other than a few sips? A. I have never had a drink of alcohol other than a few sips? A. I have never had a drink of alcohol other than a few sips? A. I have never had a drink of alcohol other than a few sips? A. I have never had a drink of alcohol other than a few sips? A. I have never had a drink	C. Probably not	10.4	(7.5-14.4)
A. I have already tried smoking cigarettes B. Yes 6.6 (3.9-11.0) C. No 83.6 (77.0-88.7) 33. Do you think you will smoke a cigarette at anytime during the next year? A. Definitely yes 1.4 (0.5-3.4) B. Probably yes 5.0 (2.8-8.8) C. Probably not 1.2.0 (8.8-16.2) D. Definitely not 81.6 (75.7-86.3) 34. If one of your best friends offered you a cigarette, would you smoke it? A. Definitely yes 2.0 (0.8-4.6) B. Probably yes 2.0 (0.8-4.6) C. Probably not 17.1 (12.7-22.6) D. Definitely pos 4. Definitely pos 5.4 (2.8-10.2) C. Probably not 17.1 (12.7-22.6) D. Definitely not 75.5 (67.7-81.9) Alcohol The next 8 questions ask about drinking alcohol. This includes drinking beer, wine, wine coolers, and liquor such as rum, gin, vodka, or whiskey. For these questions, drinking alcohol does not include drinking a few sips of wine for religious purposes. 35. Have you ever had a drink of alcohol, other than a few sips? A. Yes A	•	4.2	(2.1-8.1)
A. I have already tried smoking cigarettes B. Yes 6.6 (3.9-11.0) C. No 83.6 (77.0-88.7) 33. Do you think you will smoke a cigarette at anytime during the next year? A. Definitely yes 1.4 (0.5-3.4) B. Probably yes 5.0 (2.8-8.8) C. Probably not 1.2.0 (8.8-16.2) D. Definitely not 81.6 (75.7-86.3) 34. If one of your best friends offered you a cigarette, would you smoke it? A. Definitely yes 2.0 (0.8-4.6) B. Probably yes 2.0 (0.8-4.6) C. Probably not 17.1 (12.7-22.6) D. Definitely pos 4. Definitely pos 5.4 (2.8-10.2) C. Probably not 17.1 (12.7-22.6) D. Definitely not 75.5 (67.7-81.9) Alcohol The next 8 questions ask about drinking alcohol. This includes drinking beer, wine, wine coolers, and liquor such as rum, gin, vodka, or whiskey. For these questions, drinking alcohol does not include drinking a few sips of wine for religious purposes. 35. Have you ever had a drink of alcohol, other than a few sips? A. Yes A			
B. Yes C. No 83.6 (3.9-11.0) C. No 83.6 (77.0-88.7) 33. Do you think you will smoke a cigarette at anytime during the next year? A. Definitely yes 1.4 (0.5-3.4) B. Probably yes 5.0 (2.8-8.8) C. Probably not 12.0 (8.8-16.2) D. Definitely not 81.6 (75.7-86.3) 34. If one of your best friends offered you a cigarette, would you smoke it? A. Definitely yes 2.0 (0.8-4.6) B. Probably yes 5.4 (2.8-10.2) C. Probably not 17.1 (12.7-22.6) D. Definitely not 75.5 (67.7-81.9) Alcohol The next 8 questions ask about drinking alcohol. This includes drinking beer, wine, wine coolers, and liquor such as rum, gin, vodka, or whiskey. For these questions, drinking alcohol does not include drinking a few sips of wine for religious purposes. 35. Have you ever had a drink of alcohol, other than a few sips? A. Yes A. Yes B. No 76.4 (67.9-83.2) 36. How old were you when you had your first drink of alcohol other than a few sips? A. I have never had a drink of alcohol other than a few sips? A. I have never had a drink of alcohol other than a few sips? A. I have never had a drink of alcohol other than a few sips? A. I have never had a drink of alcohol other than a few sips? A. I have never had a drink of alcohol other than a few sips? A. I have never had a drink of alcohol other than a few sips? A. I have never had a drink of alcohol other than a few sips? A. I have never had a drink of alcohol other than a few sips? A. I have never had a drink of alcohol other than a few sips? A. I have never had a drink of alcohol other than a few sips? A. I have never had a drink of alcohol other than a few sips? A. I have never had a drink of alcohol other than a few sips? A. I have never had a drink of alcohol other than a few sips? A. I have never had a drink of alcohol other than a few sips? A. I have never had a drink of alcohol other than a few sips? A. I have never had a drink of alcohol other than a few sips? A. I have never had a drink of alcohol other than a few sips? A. I have never had a drink of alcohol other than a few sips? A. I have	32. Do you think that you will try smoking a cigarette soon?		
C. No 83.6 (77.0-88.7) 33. Do you think you will smoke a cigarette at anytime during the next year?	A. I have already tried smoking cigarettes	9.8	(5.3-17.3)
33. Do you think you will smoke a cigarette at anytime during the next year? A. Definitely yes B. Probably yes C. Probably post D. Definitely not 81.6 (75.7-86.3) 34. If one of your best friends offered you a cigarette, would you smoke it? A. Definitely yes 2.0 (0.8-4.6) B. Probably yes 2.0 (0.8-4.6) C. Probably yes 5.4 (2.8-10.2) C. Probably not D. Definitely not 75.5 (67.7-81.9) Alcohol The next 8 questions ask about drinking alcohol. This includes drinking beer, wine, wine coolers, and liquor such as rum, gin, vodka, or whiskey. For these questions, drinking alcohol does not include drinking a few sips of wine for religious purposes. 35. Have you ever had a drink of alcohol, other than a few sips? A. Yes B. No 76.4 (67.9-83.2) 36. How old were you when you had your first drink of alcohol other than a few sips? A. I have never had a drink of alcohol other than a few sips A. I have never had a drink of alcohol other than a few sips A. I have never had a drink of alcohol other than a few sips A. I have never had a drink of alcohol other than a few sips A. I have never had a drink of alcohol other than a few sips A. I have never had a drink of alcohol other than a few sips A. I have never had a drink of alcohol other than a few sips A. I have never had a drink of alcohol other than a few sips A. I have never had a drink of alcohol other than a few sips A. I have never had a drink of alcohol other than a few sips A. I have never had a drink of alcohol other than a few sips A. I have never had a drink of alcohol other than a few sips A. I have never had a drink of alcohol other than a few sips A. I have never had a drink of alcohol other than a few sips A. I have never had a drink of alcohol other than a few sips A. I have never had a drink of alcohol other than a few sips A. I have never had a drink of alcohol other than a few sips A. I have never had a drink of alcohol other than a few sips A. I have never had a drink of alcohol other than a few sips A. I have never had a drink of alcohol other than a few	B. Yes	6.6	(3.9-11.0)
A. Definitely yes	C. No	83.6	(77.0-88.7)
A. Definitely yes	33. Do you think you will smoke a cigarette at anytime during the next year?		
B. Probably yes 5.0 (2.8-8.8) C. Probably not 12.0 (8.8-16.2) D. Definitely not 81.6 (75.7-86.3) 34. If one of your best friends offered you a cigarette, would you smoke it? 2.0 (0.8-4.6) A. Definitely yes 5.4 (2.8-10.2) C. Probably yes 5.4 (2.8-10.2) C. Probably not 17.1 (12.7-22.6) D. Definitely not 75.5 (67.7-81.9) Alcohol The next 8 questions ask about drinking alcohol. This includes drinking beer, wine, wine coolers, and liquor such as rum, gin, vodka, or whiskey. For these questions, drinking alcohol does not include drinking a few sips of wine for religious purposes. 35. Have you ever had a drink of alcohol, other than a few sips? A. Yes 23.6 (16.8-32.1) B. No 76.4 (67.9-83.2) 36. How old were you when you had your first drink of alcohol other than a few sips? 76.1 (67.6-82.8) A. I have never had a drink of alcohol other than a few sips 76.1 (67.6-82.8) B. 8 years old or younger 5.7 (3.5-9.1) C. 9 years old 1.8 (0.6-4.8) D. 10 years old 3.8 (1.4-8.3)		1.4	(0.5-3.4)
C. Probably not 12.0 (8.8-16.2) D. Definitely not 81.6 (75.7-86.3) 34. If one of your best friends offered you a cigarette, would you smoke it? 2.0 (0.8-4.6) A. Definitely yes 5.4 (2.8-10.2) B. Probably yes 5.4 (2.8-10.2) C. Probably not 17.1 (12.7-22.6) D. Definitely not 75.5 (67.7-81.9) Alcohol The next 8 questions ask about drinking alcohol. This includes drinking beer, wine, wine coolers, and liquor such as rum, gin, vodka, or whiskey. For these questions, drinking alcohol does not include drinking a few sips of wine for religious purposes. 35. Have you ever had a drink of alcohol, other than a few sips? A. Yes 23.6 (16.8-32.1) B. No 76.4 (67.9-83.2) 36. How old were you when you had your first drink of alcohol other than a few sips? A. I have never had a drink of alcohol other than a few sips 76.1 (67.6-82.8) B. 8 years old or younger 5.7 (3.5-9.1) C. 9 years old 1.8 (0.6-4.8) D. 10 years old 3.5 (1.4-8.3) 	• •		
D. Definitely not 81.6 (75.7-86.3) 34. If one of your best friends offered you a cigarette, would you smoke it? A. Definitely yes B. Probably yes C. Probably not D. Definitely not T.1.1 (12.7-22.6) D. Definitely not T.5.5 (67.7-81.9) Alcohol The next 8 questions ask about drinking alcohol. This includes drinking beer, wine, wine coolers, and liquor such as rum, gin, vodka, or whiskey. For these questions, drinking alcohol does not include drinking a few sips of wine for religious purposes. 35. Have you ever had a drink of alcohol, other than a few sips? A. Yes B. No 76.4 (67.9-83.2) 36. How old were you when you had your first drink of alcohol other than a few sips? A. I have never had a drink of alcohol other than a few sips F.7 (3.5-9.1) C. 9 years old B. 8 years old or younger C. 9 years old B. (0.6-4.8) D. 10 years old B. (1.8-7.6) E. 11 years old 	• •		
A. Definitely yes B. Probably yes C. Probably not D. Definitely not Alcohol The next 8 questions ask about drinking alcohol. This includes drinking beer, wine, wine coolers, and liquor such as rum, gin, vodka, or whiskey. For these questions, drinking alcohol does not include drinking a few sips of wine for religious purposes. 35. Have you ever had a drink of alcohol, other than a few sips? A. Yes B. No 36. How old were you when you had your first drink of alcohol other than a few sips? A. I have never had a drink of alcohol other than a few sips? A. I have never had a drink of alcohol other than a few sips? A. I have never had a drink of alcohol other than a few sips? A. I have never had a drink of alcohol other than a few sips? C. 9 years old or younger C. 9 years old D. 10 years old S. 11.8 (0.6-4.8) D. 10 years old S. 11.8 (1.8-7.6) E. 11 years old	·		
A. Definitely yes B. Probably yes C. Probably not D. Definitely not Alcohol The next 8 questions ask about drinking alcohol. This includes drinking beer, wine, wine coolers, and liquor such as rum, gin, vodka, or whiskey. For these questions, drinking alcohol does not include drinking a few sips of wine for religious purposes. 35. Have you ever had a drink of alcohol, other than a few sips? A. Yes B. No 36. How old were you when you had your first drink of alcohol other than a few sips? A. I have never had a drink of alcohol other than a few sips? A. I have never had a drink of alcohol other than a few sips? A. I have never had a drink of alcohol other than a few sips? A. I have never had a drink of alcohol other than a few sips? C. 9 years old or younger C. 9 years old D. 10 years old S. 11.8 (0.6-4.8) D. 10 years old S. 11.8 (1.8-7.6) E. 11 years old			
B. Probably yes 5.4 (2.8-10.2) C. Probably not 17.1 (12.7-22.6) D. Definitely not 75.5 (67.7-81.9) Alcohol The next 8 questions ask about drinking alcohol. This includes drinking beer, wine, wine coolers, and liquor such as rum, gin, vodka, or whiskey. For these questions, drinking alcohol does not include drinking a few sips of wine for religious purposes. 35. Have you ever had a drink of alcohol, other than a few sips? 23.6 (16.8-32.1) B. No 76.4 (67.9-83.2) 36. How old were you when you had your first drink of alcohol other than a few sips? 76.1 (67.6-82.8) B. 8 years old or younger 5.7 (3.5-9.1) C. 9 years old 1.8 (0.6-4.8) D. 10 years old 3.8 (1.8-7.6) E. 11 years old 3.5 (1.4-8.3)	·		
C. Probably not 17.1 (12.7-22.6) D. Definitely not 75.5 (67.7-81.9) Alcohol The next 8 questions ask about drinking alcohol. This includes drinking beer, wine, wine coolers, and liquor such as rum, gin, vodka, or whiskey. For these questions, drinking alcohol does not include drinking a few sips of wine for religious purposes. 35. Have you ever had a drink of alcohol, other than a few sips? 23.6 (16.8-32.1) B. No 76.4 (67.9-83.2) 36. How old were you when you had your first drink of alcohol other than a few sips? 76.1 (67.6-82.8) B. 8 years old or younger 5.7 (3.5-9.1) C. 9 years old 1.8 (0.6-4.8) D. 10 years old 3.8 (1.8-7.6) E. 11 years old 3.5 (1.4-8.3)			` ′
D. Definitely not 75.5 (67.7-81.9) Alcohol The next 8 questions ask about drinking alcohol. This includes drinking beer, wine, wine coolers, and liquor such as rum, gin, vodka, or whiskey. For these questions, drinking alcohol does not include drinking a few sips of wine for religious purposes. 35. Have you ever had a drink of alcohol, other than a few sips? A. Yes B. No 23.6 (16.8-32.1) 76.4 (67.9-83.2) 36. How old were you when you had your first drink of alcohol other than a few sips? A. I have never had a drink of alcohol other than a few sips A. I have never had a drink of alcohol other than a few sips 7.0 (3.5-9.1) C. 9 years old D. 10 years old E. 11 years old 3.5 (1.4-8.3)	• •		
Alcohol The next 8 questions ask about drinking alcohol. This includes drinking beer, wine, wine coolers, and liquor such as rum, gin, vodka, or whiskey. For these questions, drinking alcohol does not include drinking a few sips of wine for religious purposes. 35. Have you ever had a drink of alcohol, other than a few sips? A. Yes 23.6 (16.8-32.1) B. No 76.4 (67.9-83.2) 36. How old were you when you had your first drink of alcohol other than a few sips? A. I have never had a drink of alcohol other than a few sips 76.1 (67.6-82.8) B. 8 years old or younger 5.7 (3.5-9.1) C. 9 years old D. 10 years old 3.8 (1.8-7.6) E. 11 years old 3.5 (1.4-8.3)	C. Probably not	17.1	(12.7-22.6)
The next 8 questions ask about drinking alcohol. This includes drinking beer, wine, wine coolers, and liquor such as rum, gin, vodka, or whiskey. For these questions, drinking alcohol does not include drinking a few sips of wine for religious purposes. 35. Have you ever had a drink of alcohol, other than a few sips? A. Yes B. No 36. How old were you when you had your first drink of alcohol other than a few sips? A. I have never had a drink of alcohol other than a few sips A. I have never had a drink of alcohol other than a few sips 76.1 (67.6-82.8) B. 8 years old or younger 5.7 (3.5-9.1) C. 9 years old D. 10 years old 3.8 (1.8-7.6) E. 11 years old 3.5 (1.4-8.3)	D. Definitely not	75.5	(67.7-81.9)
coolers, and liquor such as rum, gin, vodka, or whiskey. For these questions, drinking alcohol does not include drinking a few sips of wine for religious purposes. 35. Have you ever had a drink of alcohol, other than a few sips? A. Yes B. No 36. How old were you when you had your first drink of alcohol other than a few sips? A. I have never had a drink of alcohol other than a few sips 76.1 (67.6-82.8) B. 8 years old or younger 5.7 (3.5-9.1) C. 9 years old D. 10 years old 3.8 (1.8-7.6) E. 11 years old 3.5 (1.4-8.3)	Alcohol		
A. Yes B. No 36. How old were you when you had your first drink of alcohol other than a few sips? A. I have never had a drink of alcohol other than a few sips 76.1 (67.6-82.8) B. 8 years old or younger 5.7 (3.5-9.1) C. 9 years old D. 10 years old D. 10 years old E. 11 years old 3.5 (1.4-8.3)	coolers, and liquor such as rum, gin, vodka, or whiskey. For these questions, drinking		
A. Yes B. No 36. How old were you when you had your first drink of alcohol other than a few sips? A. I have never had a drink of alcohol other than a few sips 76.1 (67.6-82.8) B. 8 years old or younger 5.7 (3.5-9.1) C. 9 years old D. 10 years old D. 10 years old E. 11 years old 3.5 (1.4-8.3)	35. Have you ever had a drink of alcohol, other than a few sins?		
B. No 36. How old were you when you had your first drink of alcohol other than a few sips? A. I have never had a drink of alcohol other than a few sips 76.1 (67.6-82.8) B. 8 years old or younger 5.7 (3.5-9.1) C. 9 years old D. 10 years old E. 11 years old 3.8 (1.8-7.6) 3.5 (1.4-8.3)	•	23.6	(16.8-32.1)
36. How old were you when you had your first drink of alcohol other than a few sips? A. I have never had a drink of alcohol other than a few sips 76.1 (67.6-82.8) B. 8 years old or younger 5.7 (3.5-9.1) C. 9 years old D. 10 years old 3.8 (1.8-7.6) E. 11 years old 3.5 (1.4-8.3)			
A. I have never had a drink of alcohol other than a few sips B. 8 years old or younger C. 9 years old D. 10 years old E. 11 years old 76.1 (67.6-82.8) 76.2 (3.5-9.1) 1.8 (0.6-4.8) 3.8 (1.8-7.6) 3.5 (1.4-8.3)			(0.00 00.2)
A. I have never had a drink of alcohol other than a few sips B. 8 years old or younger C. 9 years old D. 10 years old E. 11 years old 76.1 (67.6-82.8) 76.2 (3.5-9.1) 1.8 (0.6-4.8) 3.8 (1.8-7.6) 3.5 (1.4-8.3)	36. How old were you when you had your first drink of alcohol other than a few sips?		
C. 9 years old 1.8 (0.6-4.8) D. 10 years old 3.8 (1.8-7.6) E. 11 years old 3.5 (1.4-8.3)	A. I have never had a drink of alcohol other than a few sips	76.1	(67.6-82.8)
C. 9 years old 1.8 (0.6-4.8) D. 10 years old 3.8 (1.8-7.6) E. 11 years old 3.5 (1.4-8.3)	•	5.7	•
E. 11 years old 3.5 (1.4-8.3)		1.8	(0.6-4.8)
E. 11 years old 3.5 (1.4-8.3)	•	3.8	
	·		
F. 12 years old 0.5 (5.8-10.9)	F. 12 years old	6.5	(3.8-10.9)
G. 13 years old or older 2.7 (0.9-7.8)	•		

37. During the past 30 days, on how many days did you have at least one drink of		
alcohol?	90.6	(92.0.02.5)
A. 0 days	89.6	(83.9-93.5)
B. 1 or 2 days	6.1	(3.8-9.6)
C. 3 to 5 days	1.8	(0.6-4.8)
D. 6 to 9 days	0.4	(0.1-2.4)
E. 10 to 19 days	1.2	(0.4-3.9)
F. 20 to 29 days	0.3	(0.0-2.3)
G. All 30 days	0.6	(0.1-4.4)
38. During the past 30 days, on how many days did you have 5 or more drinks of alcohol in a row, that is, within a couple of hours?		
A. 0 days	95.9	(91.9-97.9)
B. 1 day	1.0	(0.3-3.0)
C. 2 days	1.7	(0.5-5.8)
D. 3 to 5 days	1.0	(0.4-2.8)
E. 6 to 9 days	0.4	(0.1-2.4)
F. 10 to 19 days	0.0	()
G. 20 or more days	0.0	()
39. If you wanted to get some beer, wine, or hard liquor (for example, vodka, whiskey, or gin), how easy would it be for you to get?		
A. Very hard	61.7	(53.3-69.5)
B. Sort of hard	12.3	(8.7-17.1)
C. Sort of easy	15.5	(11.6-20.3)
D. Very easy	10.5	(7.1-15.2)
40. How wrong do your parents feel it would be for you to drink alcohol (beer, wine, or hard liquor) regularly?		
A. Very wrong	78.9	(73.8-83.2)
B. Wrong	15.0	(10.7-20.7)
C. A little bit wrong	4.1	(2.2-7.6)
D. Not wrong at all	2.0	(0.6-6.5)
41. How wrong do you think it is for someone your age to drink alcohol (beer, wine, or hard liquor) regularly?		
A. Very wrong	70.7	(64.3-76.4)
B. Wrong	20.1	(15.3-26.0)
C. A little bit wrong	7.0	(3.9-12.2)
D. Not wrong at all	2.2	(1.0-4.8)

 42. How much do you think people risk harming themselves (physically or in other ways) if they have one or two drinks of beer, wine, or hard liquor nearly every day? A. No risk B. Slight risk C. Moderate risk D. Great risk 	6.3 12.3 28.7 52.6	(4.4-9.1) (8.8-16.9) (23.7-34.3) (46.8-58.4)
Marijuana and other Drug Use		
The next 8 questions ask about marijuana use and other drug use. Marijuana also is		
called grass or pot.		
43. Have you ever used marijuana?		
A. Yes	15.6	(9.7-24.2)
B. No	84.4	(75.8-90.3)
		,
44. How old were you when you tried marijuana for the first time?		
A. I have never tried marijuana	84.4	(75.8-90.3)
B. 8 years old or younger	1.0	(0.3-3.1)
C. 9 years old	0.4	(0.0-2.6)
D. 10 years old	2.5	(1.2-5.0)
E. 11 years old	4.5	(2.5-8.1)
F. 12 years old	3.3	(1.5-7.3)
G. 13 years old or older	4.0	(1.6-9.3)
45. During the past 30 days, how many times did you use marijuana?		
A. 0 times	90.8	(82.9-95.2)
B. 1 or 2 times	3.1	(1.4-7.0)
C. 3 to 9 times	2.4	(0.7-8.5)
D. 10 to 19 times	0.7	(0.2-3.0)
E. 20 to 39 times	0.7	(0.2-2.9)
F. 40 or more times	2.3	(1.1-4.8)
46 H 18 4 6 " 27 1 11 18 18 22 86 " 20 0		
46. Have you ever used "synthetic marijuana" (also called "K2" or "Spice")?	7.5	(5.1.11.0)
A. Yes	7.5	(5.1-11.0)
B. No	92.5	(89.0-94.9)
47. Have you ever used any form of cocaine, including powder, crack, or freebase?		(2.5.5.0)
A. Yes	4.2	(2.5-7.0)
B. No	95.8	(93.0-97.5)

48. Have you ever sniffed glue, or breathed the contents of spray cans, or inhaled any paints or sprays to get high?		
A. Yes	8.6	(5.3-13.5)
B. No	91.4	(86.5-94.7)
49. Have you ever taken a prescription drug (such as OxyContin, Percocet, Vicodin, codeine, Adderall, Ritalin, or Xanax) without a doctor's prescription?		
A. Yes	4.4	(2.5-7.7)
B. No	95.6	(92.3-97.5)
50. Have you ever used a pain killer to get high, like Vicodin, OxyContin (also called Oxy or OC), or Percocet (also called Percs)?		
A. Yes	2.0	(0.7-5.5)
B. No	98.0	(94.5-99.3)
51. Have you ever used a needle to inject any illegal drug into your body?		
A. Yes	0.4	(0.1-2.6)
B. No	99.6	(97.4-99.9)
Sexual Behavior		
The next 4 questions ask about sexual intercourse.		
52. Have you ever had sexual intercourse?		
A. Yes	12.6	(7.4-20.6)
B. No	87.4	(79.4-92.6)
53. How old were you when you had sexual intercourse for the first time?		
A. I have never had sexual intercourse	87.4	(79.3-92.6)
B. 8 years old or younger	2.2	(0.8-5.8)
C. 9 years old	0.4	(0.1-3.0)
D. 10 years old	2.3	(0.9-5.9)
E.11 years old	1.7	(0.7-4.1)
F. 12 years old	2.1	(0.8-5.3)
G. 13 years old or older	3.8	(1.7-8.6)
54. With how many people have you ever had sexual intercourse?		
A. I have never had sexual intercourse	87.4	(79.3-92.6)
B. 1 person	5.0	(2.6-9.3)
C. 2 people	2.2	(1.0-4.9)
C. 2 people D. 3 people	2.2 1.2	(1.0-4.9) (0.4-3.5)
D. 3 people	1.2	(0.4-3.5)

55. The last time you had sexual intercourse, did you or your partner use a condom?		
A. I have never had sexual intercourse	87.9	(79.9-93.0)
B. Yes	7.9	(4.2-14.3)
C. No	4.3	(2.1-8.5)
Body Weight		
The next 4 questions ask about body weight.		
56. How do you describe your weight?		
A. Very underweight	4.3	(2.0-8.9)
B. Slightly underweight	15.0	(10.8-20.5)
C. About the right weight	54.4	(46.8-61.8)
D. Slightly overweight	24.2	(18.5-30.9)
E. Very overweight	2.2	(1.0-4.5)
57. Which of the following are you trying to do about your weight?		
A. Lose weight	40.1	(35.8-44.5)
B. Gain weight	9.9	(6.6-14.6)
C. Stay the same weight	24.9	(21.1-29.2)
D. I am not trying to do anything about my weight	25.1	(19.4-31.8)
58. Have you ever gone without eating for 24 hours or more (also called fasting) to lose weight or to keep from gaining weight?		
A. Yes	14.9	(10.1-21.5)
B. No	85.1	(78.5-89.9)
59. Have you ever vomited or taken laxatives to lose weight or to keep from gaining weight?		
A. Yes	3.8	(1.9-7.6)
B. No	96.2	(92.4-98.1)
		` ,

Breakfast

The next question asks about eating breakfast.

60. During the	past 7 days,	on how many	days did yo	ou eat breakfast?

A. 0 days	8.6	(5.9-12.2)
B. 1 day	4.3	(2.2-8.4)
C. 2 days	8.9	(5.9-13.0)
D. 3 days	5.6	(3.1-9.8)
E. 4 days	6.8	(4.4-10.3)
F. 5 days	10.8	(8.1-14.2)
G. 6 days	8.9	(6.1-12.9)
H. 7 days	46.2	(38.9-53.7)

Physical Activity

The next 5 questions ask about physical activity.

61. During the past 7 days, on how many days were you physically active for a total of at least 60 minutes per day? (Add up all the time you spent in any kind of physical activity that increased your heart rate and made you breathe hard some of the time.)

A. 0 days	13.5	(8.3-21.4)
B. 1 day	2.9	(1.4-5.6)
C. 2 days	5.7	(3.2-10.0)
D. 3 days	7.9	(4.8-12.7)
E. 4 days	10.6	(7.3-15.3)
F. 5 days	12.9	(9.3-17.6)
G. 6 days	6.5	(3.8-11.2)
H. 7 days	39.9	(34.4-45.7)

62. On an average school day, how many hours do you watch TV?

A. I do not watch TV on an average school day	16.4	(12.8-20.7)
B. Less than 1 hour per day	20.4	(15.2-26.8)
C. 1 hour per day	12.4	(9.4-16.3)
D. 2 hours per day	26.3	(21.3-31.9)
E. 3 hours per day	10.0	(5.8-16.8)
F. 4 hours per day	4.3	(2.2-8.3)
G. 5 or more hours per day	10.2	(7.4-13.9)

25.4

(20.1-31.5)

63. On an average school day, how many hours do you play video or computer games or use a computer for something that is not school work? (Count time spent on things such as Xbox, PlayStation, an iPod, an iPad or other tablet, a smartphone, YouTube, Facebook or other social networking tools, and the Internet.)

D.

3 or more teams

A. I do not play video or computer games or use a computer for something that is not school work B. Less than 1 hour per day C. 1 hour per day D. 2 hours per day E. 3 hours per day F. 4 hours per day G. 5 or more hours per day 64. In an average week when you are in school, on how many days do you go to physical education (PE) classes? A. 0 days B. 1 day C. 2 days C. 1 hour per day C. 2 days C. 3 hours per day C. 4.5 (2.4-8.4) C. 5 or more hours per day C. 4.5 (2.4-8.4) C. 5 or more hours per day C. 64. In an average week when you are in school, on how many days do you go to physical education (PE) classes? C. 2 days C. 2 days C. 3 days C. 4 days C. 5 days C. 6.0 (3.0-11.6) C. 7 days C. 6.0 (3.0-11.6) C. 7 days C. 9 days C. 1 days C. 1 days C. 1 days C. 2 days C. 2 days C. 1 days C. 2 days C. 2 days C. 2 days C. 2 days C. 3.5 (1.6-7.6) C. 2 days C. 4 days C. 1 days C. 2 days C. 1 hour per day C. 2 hour pe
B. Less than 1 hour per day C. 1 hour per day D. 2 hours per day E. 3 hours per day E. 3 hours per day F. 4 hours per day G. 5 or more hours per day 64. In an average week when you are in school, on how many days do you go to physical education (PE) classes? A. 0 days B. 1 day C. 2 days C. 1 hour per day C. 2 days C. 2 days C. 3 days C. 4 days C. 5 or more hours per day C. 6 days C. 6 days C. 7 (1.2-5.7) C. 6 days C. 7 days C. 8 days C. 7 days C. 9 days C. 1 days C. 1 days C. 2 days C. 3 days C. 4 days C. 6 days C. 6 days C. 7 d
C. 1 hour per day D. 2 hours per day E. 3 hours per day E. 3 hours per day F. 4 hours per day G. 5 or more hours per day 64. In an average week when you are in school, on how many days do you go to physical education (PE) classes? A. 0 days B. 1 day C. 2 days D. 3 days E. 4 days 16.1 (11.8-21.5) 16.7 (13.0-21.2) 16.9 (22.8-51.5) 16.0 (11.7-21.4) 16.0 (11.7-21.4) 16.1 (11.8-21.5) 16.7 (13.0-21.2) 16.0 (11.7-21.4) 16.0 (11.7-21.4) 16.1 (12.5-3.4) 16.2 (2.4-8.4) 16.3 (2.4-8.4) 16.3 (2.4-8.4) 16.4 (13.0-21.2) 16.5 (2.4-8.4) 16.7 (13.0-21.2) 16.7 (13.0-21.2) 16.7 (13.0-21.2) 16.8 (2.4-8.4) 16.9 (11.7-21.4) 16.9 (11.7-21.4) 16.9 (11.7-21.4) 16.9 (11.7-21.4) 16.9 (11.7-21.4) 16.9 (11.7-21.4)
D. 2 hours per day E. 3 hours per day F. 4 hours per day G. 5 or more hours per day 64. In an average week when you are in school, on how many days do you go to physical education (PE) classes? A. 0 days B. 1 day C. 2 days C. 2 days D. 3 days E. 4 days 16.7 (13.0-21.2) 16.0 (11.7-21.4) 22.8-51.5) 35.9 (22.8-51.5) 3.5 (1.6-7.6) 4.5 (2.4-8.4) 1.6 (2.4-8.4) 1.6 (2.4-8.4) 1.6 (2.4-8.4) 1.7 (1.2-5.7) 1.7 (1.2-5.7) 1.7 (1.2-5.7) 2.8 (2.8-51.5) 3.9 (22.8-51.5) 3.9 (22.8-51.5) 3.1 (1.6-7.6) 4.0 (3.0-11.6) 5.0 (3.0-11.6) 6.0 (3.0-11.6) 6.0 (3.0-11.6)
E. 3 hours per day F. 4 hours per day G. 5 or more hours per day 64. In an average week when you are in school, on how many days do you go to physical education (PE) classes? A. 0 days B. 1 day C. 2 days C. 2 days C. 2 days C. 3 days C. 4 days C. 4 days C. 3 days C. 4 days C. 5 or more hours per day C. 2 days C. 2 days C. 2 days C. 3 days C. 4 days C. 4 days C. 5 or more hours per day C. 6 do (3.0-11.6) C. 7 days C. 6 do (3.0-11.6) C. 7 days C. 7 days C. 7 days C. 1 days C. 1 days C. 2 days C. 2 days C. 3 days C. 4 days C. 1 days C. 2 days C. 2 days C. 3 days C. 4 days C. 1 days C. 2 days C. 2 days C. 3 days C. 4 days C. 1 days C. 2 days C. 3 days C. 4 days C. 1 days C. 2 days C. 3 days C. 4 days C. 1 days C. 2 days C. 3 days C. 4 days C. 1 days C. 2 days C. 3 days C. 4 days C. 4 days C. 1 days C. 2 days C. 3 days C. 4 days C. 4 days C. 4 days C. 5 or more hours per day C. 1 days C. 2 days C. 2 days C. 2 days C. 3 days C. 4 days C. 4 days C. 2 days C. 3 days C. 4 days C. 5 days C. 5 days C. 6 days C. 7 days C. 7 days C. 2 days C. 7 days C. 2 days C. 2 days C. 3 days C. 4 days C. 5 days C. 6 days C. 7 days C. 6 days C. 7 days C. 6 days C. 7 days
F. 4 hours per day G. 5 or more hours per day 64. In an average week when you are in school, on how many days do you go to physical education (PE) classes? A. 0 days B. 1 day C. 2 days C. 2 days D. 3 days E. 4 days 4.5 (2.4-8.4) (11.7-21.4) 4.5 (2.4-8.4) (11.7-21.4) 6.0 (11.7-21.4)
G. 5 or more hours per day 64. In an average week when you are in school, on how many days do you go to physical education (PE) classes? A. 0 days B. 1 day C. 2 days D. 3 days E. 4 days 16.0 (11.7-21.4) 22.8-51.5) 35.9 (22.8-51.5) 35.9 (1.2-5.7) (1.2-5.7) (1.6-7.6) (1.6-7.6) (1.6-7.6) (1.6-7.6) (1.6-7.6) (1.6-7.6) (1.6-7.6)
64. In an average week when you are in school, on how many days do you go to physical education (PE) classes? A. 0 days B. 1 day C. 2 days D. 3 days E. 4 days 64. In an average week when you are in school, on how many days do you go to physical education (PE) classes? 35.9 (22.8-51.5) 27. (1.2-5.7) 3.5 (1.6-7.6) 6.0 (3.0-11.6) 22.9 (15.7-32.2)
education (PE) classes? A. 0 days B. 1 day C. 2 days D. 3 days E. 4 days 35.9 (22.8-51.5) 2.7 (1.2-5.7) 3.5 (1.6-7.6) 6.0 (3.0-11.6) 22.9 (15.7-32.2)
education (PE) classes? A. 0 days B. 1 day C. 2 days D. 3 days E. 4 days 35.9 (22.8-51.5) 2.7 (1.2-5.7) 3.5 (1.6-7.6) 6.0 (3.0-11.6) 22.9 (15.7-32.2)
education (PE) classes? A. 0 days B. 1 day C. 2 days D. 3 days E. 4 days 35.9 (22.8-51.5) 2.7 (1.2-5.7) 3.5 (1.6-7.6) 6.0 (3.0-11.6) 22.9 (15.7-32.2)
A.0 days35.9(22.8-51.5)B.1 day2.7(1.2-5.7)C.2 days3.5(1.6-7.6)D.3 days6.0(3.0-11.6)E.4 days22.9(15.7-32.2)
C. 2 days 3.5 (1.6-7.6) D. 3 days 6.0 (3.0-11.6) E. 4 days 22.9 (15.7-32.2)
C. 2 days 3.5 (1.6-7.6) D. 3 days 6.0 (3.0-11.6) E. 4 days 22.9 (15.7-32.2)
E. 4 days 22.9 (15.7-32.2)
·
F. 5 days 29.1 (17.3-44.7)
65. During the past 12 months, on how many sports teams did you play? (Count any
teams run by your school or community groups.)
A. 0 teams 26.3 (19.7-34.1)
B. 1 team 26.8 (21.5-32.9)
C. 2 teams 21.6 (16.5-27.7)

Health-Related Topics

The next 3 questions ask about other health-related topics.

66. Have you ever been taught about AIDS or HIV infection in school?		
A. Yes	31.3	(24.2-39.4)
B. No	41.7	(35.5-48.1)
C. Not sure	27.1	(22.3-32.5)
67. Has a doctor or nurse ever told you that you have asthma?		
A. Yes	21.7	(17.8-26.3)
B. No	73.4	(68.5-77.8)
C. Not sure	4.8	(2.7-8.3)
68. Do you have enough food to eat, sometimes not enough to eat, or often not enough to eat?		
A. Enough food to eat	83.6	(78.8-87.5)
B. Sometimes not enough to eat	12.1	(9.1-16.0)
C. Often not enough to eat	4.3	(2.2-8.1)
Resiliency Factors		
How true do you feel the following 7 statements are for you?		
69. My friends get into a lot of trouble.		
A. Not true at all	35.7	(30.2-41.5)
B. A little true	47.5	(41.6-53.5)
C. Pretty much true	10.4	(6.7-16.0)
D. Very much true	6.4	(3.9-10.4)
70. I have a friend about my own age who really cares about me.		
70. I have a friend about my own age who rearly eares about me.		
A. Not true at all	8.7	(5.8-12.7)
	8.7 13.9	(5.8-12.7) (10.7-17.9)
A. Not true at all		
A. Not true at all B. A little true	13.9	(10.7-17.9) (16.1-27.9)
A. Not true at all B. A little true C. Pretty much true	13.9 21.4	(10.7-17.9) (16.1-27.9)
A. Not true at all B. A little true C. Pretty much true D. Very much true	13.9 21.4	(10.7-17.9) (16.1-27.9)
A. Not true at all B. A little true C. Pretty much true D. Very much true 71. Outside of my home and school, there is an adult who really cares about me.	13.9 21.4 56.0	(10.7-17.9) (16.1-27.9) (47.0-64.6)
 A. Not true at all B. A little true C. Pretty much true D. Very much true 71. Outside of my home and school, there is an adult who really cares about me. A. Not true at all 	13.9 21.4 56.0	(10.7-17.9) (16.1-27.9) (47.0-64.6) (3.0-9.6)

72. In my home, there is a parent or some other adult who is interested in my school		
work.		
A. Not true at all	7.4	(4.9-11.1)
B. A little true	7.2	(4.7-11.0)
C. Pretty much true	18.5	(14.8-23.0)
D. Very much true	66.9	(60.4-72.7)
73. In my school, there are clear rules about what students can and cannot do.		
A. Not true at all	6.2	(2.6-13.9)
B. A little true	9.9	(6.2-15.6)
C. Pretty much true	27.1	(19.1-36.8)
D. Very much true	56.8	(46.7-66.4)
74. When I am not at home, one of my parents/guardians knows where I am and who I		
am with.		
A. Not true at all	3.1	(1.6-5.7)
B. A little true	9.4	(5.6-15.3)
C. Pretty much true	19.6	(14.7-25.6)
D. Very much true	68.0	(60.2-74.9)
75. Outside of my home and school, I am a part of clubs, sports teams, church/temple, or		
other group activities.		
A. Not true at all	12.8	(8.2-19.4)
B. A little true	14.0	(10.6-18.3)
C. Pretty much true	17.6	(13.8-22.1)
	17.0	(13.0 22.1)

Appendix B About this Report

Appendix B: About this Report

This report contains county level results from the 2013 New Mexico Middle School Youth Risk and Resiliency Survey (YRRS). The YRRS is a statewide survey of public school students in middle schools and high schools throughout New Mexico. Statewide and county level results are available at

www.YouthRisk.org, and

nmhealth.org/go/youth.

School district reports are available only with permission from the appropriate school district superintendent. Forms for this are permission are available under the "Requesting Data" link on the youthrisk.org site. Together, these documents comprise a useful tool for those working on youth-related issues at the state and local level.

Using the Report

The YRRS is organized into two major content areas: risk behaviors and protective (resiliency) factors. Risk behaviors include behaviors associated with unintentional injury, violence, mental health, tobacco use, alcohol use, drug use, sexual activity, physical activity, and nutrition. Protective or resiliency factors are measures of the positive and supportive relationships, experiences, activities, resources and values that encourage healthy youth development. Resiliency factors and related traits include caring and supportive relationships in the family, school, community and with peers; boundaries set by the family and school; positive peer support; meaningful participation and constructive use of time in school and outside of school.

The main section of this report consists of a module of results for each main topic area of the YRRS. Each module starts with a set of line charts illustrating change in behavior over the years of the survey (for counties or school districts that only have one recent year of data, the line charts are omitted). The line charts are followed by one or more sets of three bar charts. The first bar chart in each set compares the county prevalence of a group of behaviors to the NM prevalence for the same behaviors; the second compares the county prevalence for girls to that of boys for the same behaviors, and the third compares the county prevalence for each grade level.

Following the section on distinct risk and resiliency factors is a section that illustrates the relationship between risk behaviors and protective factors. This section consists of a set of bar charts, each showing the prevalence of a particular risk behavior for students with varying levels of selected protective factors.

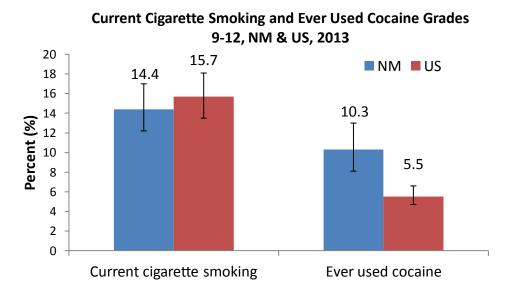
In some cases with very few students in a particular age or gender group, data have been suppressed to protect the anonymity of the individual respondents. Suppressed data are marked with "--". In cases where there are fewer than 50 respondents per grade level or gender, grade level or gender charts have been omitted.

Understanding the Charts - and A Word about Error Bars

The bar charts in this report present the percentage of students who reported engaging in any given risk behavior or who reported having any given protective factor. The height of the bars conveys the percentage of students reporting each trait, and provides a quick visual comparison between different groups of students reporting that trait. A label for each bar presents the actual percentage of students who reported each trait. For instance, the chart on page 17, Unintentional Injury, shows that 5.7% of students in New Mexico rarely or never wore seatbelts, while 4.2% of students in Colfax County rarely or never wore seatbelts.

Because of the high cost and logistical complications involved in conducting a statewide survey, the YRRS was administered to a sample of students, rather than to every single student in each school district. Because YRRS data are from a *sample* of students, and not the entire student body, the results in this report are *estimates*. As with all estimates, there is some uncertainty associated with each of these results. On the charts in this report, this degree of uncertainty is represented by an error bar (or confidence interval). The error bar is the thin 'I' shaped line that extends above and below the end of each bar in a chart. One of the major influences on the size of the confidence interval or error bar is the number of participants in the survey. In general, this means that with more students participating in the survey, there will be a higher degree of confidence in the results (i.e., error bars will be smaller).

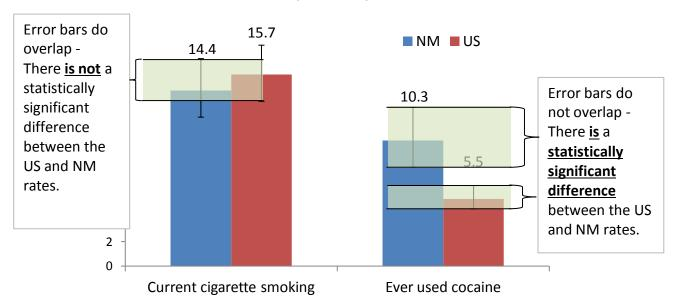
The proper interpretation of an error bar can be illustrated by looking at the chart below. This chart compares the New Mexico high school prevalence of cigarette smoking and cocaine use to the United States prevalence for 2013. The chart shows that the prevalence of current cigarette smoking was 14.4% for New Mexico and 15.7% for the United States. The error bar for the estimate of current smoking among New Mexico students extends a little more than 2 percentage points in either direction, from 12.2% to 16.8%. This means that we are confident that the actual percentage of smokers in this group of students was between 12.2% and 16.8%. The error bar for the estimate of current smoking in the US also extends more than 2 percentage points in either direction, so we are confident that the actual percentage of smokers among this group was between 13.5% and 18.1%.



How does knowing the upper and lower limits of our error bars help us? While it appears at first glance that New Mexico has a lower prevalence of smoking than the United States (14.4% vs. 15.7%), a closer look at the error bars shows a more complicated picture. The error bars for the New Mexico estimate (12.2%–16.8%) and the US estimate (13.5%-18.1%) overlap. Because of this overlap, we do not have a high degree of confidence that the prevalence of smoking in New Mexico was actually different from the prevalence in the United States. In other words, the difference between the prevalence of smoking in New Mexico and the United States was not statistically significant.

For cocaine use it appears that New Mexico had a higher prevalence than the United States (10.3% vs. 5.5%). The error bar for New Mexico extends from 8.1% to 13.0%, and the error bar for the United States extends from 4.7% to 6.6%. Because the higher bound of the US error bar (6.6%) is lower than the lower bound of the NM error bar (8.1%), these error bars do not overlap. For cocaine use, we are confident in saying that the New Mexico prevalence was higher than the US prevalence. In other words, the difference between the prevalence of cocaine use in New Mexico and the United States was a statistically significant difference.

Current Cigarette Smoking and Ever Used Cocaine Grades 9-12, NM & US, 2013



For some small school districts, error bars have been removed from this report. With small populations, the number of students sampled can approach the total student population. In these cases, error bars would have limited meaning because with a high percentage of students surveyed, there is less uncertainty around the estimates than error bars suggest.

Risk Behavior and Resiliency/Protective Factor Definitions

Personal Safety (Injury, Violence, and Bullying)

Rarely or never wore a bike helmet

Of those who rode a bicycle, answered 'Never' or 'Rarely' to the question, *When you ride* a bicycle, how often do you wear a helmet?

Rarely or never wore a seatbelt

Answered 'Never' or 'Rarely' to the question, *How often do you wear a seat belt when riding in a car?*

Ever carried a weapon

Answered 'Yes' to the question, *Have you ever carried a weapon, such as a gun, knife, or club?*

Ever been in a physical fight

Answered 'Yes' to the question, Have you ever been in a physical fight?

Ever bullied on school property

Answered 'Yes' to the question, Have you ever been bullied on school property?

Ever bullied electronically

Answered 'Yes' to the question, *Have you ever been electronically bullied?* (Include being bullied through e-mail, chat rooms, instant messaging, Web sites, or texting.)

Mental Health

Ever seriously thought about killing self

Answered 'Yes' to the question, *Have you ever seriously thought about killing yourself?*

Ever planned to kill self

Answered 'Yes' to the question, Have you ever made a plan about how you would kill yourself?

Ever tried to kill self

Answered 'Yes' to the question, Have you ever tried to kill yourself?

Tobacco Use

Ever smoked cigarettes

Answered 'Yes' to the question, *Have you ever tried cigarette smoking, even one or two puffs?*

First smoked a cigarette before age 11

Answered '10 years old' or younger to the question, *How old were you when you smoked a whole cigarette for the first time?*

Smoked at least one whole cigarette in life

Answered '1 cigarette' or more to the question, *About how many cigarettes have you smoked in your entire life?*

Current cigarette smoking (Smoked cigarettes at least once in the past 30 days)

Answered '1 or 2 days' or more to the question, *During the past 30 days,* on how many days did you smoke cigarettes?

Non-smoker

Answered '0 days' to the question, *During the past 30 days, on how many days did you smoke cigarettes?*

Frequent cigarette smoking

Answered '20 to 29 days' or more to the question, *During the past 30 days,* on how many days did you smoke cigarettes?

Smoked on school property

Answered '1 or 2 days' or more to the question, *During the past 30 days,* on how many days did you smoke cigarettes on school property?

Of those who smoked in the past 12 months, tried to quit smoking

Answered 'Yes' to the question, *During the past 12 months, did you ever try to quit smoking cigarettes?*, among those who answered 'Yes' or 'No' to the

Successful quit attempt by one who smoked in the past 12 months

Answered 'Yes' to the question, *During the past 12 months, did you ever try to quit smoking cigarettes?*

- and -

Answered '0 days' to the question, *During the past 30 days, on how many days did you smoke cigarettes?* (i.e., were currently non-smokers.)

Unsuccessful quit attempt by one who smoked in the past 12 months

Answered 'Yes' to the question, *During the past 12 months, did you ever try to quit smoking cigarettes?*

- and -

Answered '1 or 2 days' or more to the question, *During the past 30 days,* on how many days did you smoke cigarettes? (i.e., were current smokers.)

Current cigar smoking

Answered '1 or 2 days' or more to the question, *During the past 30 days,* on how many days did you smoke cigars, cigarillos, or little cigars?

Current spit tobacco use

Answered '1 or 2 days' or more to the question, *During the past 30 days*, on how many days did you use chewing tobacco, snuff, or dip, such as Redman,

Exposed to second hand cigarette smoke

Answered '1 or 2 days' or more to the question, *During the past 7 days, on how many days were you in the same room with someone who was smoking cigarettes?*

Alcohol Use

Ever drank alcohol

Answered 'Yes' to the question, Have you ever had a drink of alcohol, other than a few sips?

Drank alcohol before age 11

Answered '10 years old' or younger to the question, *How old were you when you had your first drink of alcohol other than a few sips?*

Current drinking

Answered '1 or 2 days' or more to the question, *During the past 30 days,* on how many days did you have at least one drink of alcohol?

Binge drinking (Had 5 or more drinks on a single occasion at least once in the past 30 days)

Answered '1 day' or more to the question, *During the past 30 days, on how*many days did you have 5 or more drinks of alcohol in a row, that is, within

It would be very easy or sort of easy to get alcohol

Answered 'Very easy' or 'Sort of easy' to the question, *If you wanted to get some beer, wine, or hard liquor (for example, vodka, whiskey, or gin),*

My parents think my regular alcohol use would be wrong

Answered 'Very wrong' or 'Wrong' to the question, *How wrong do your parents feel it would be for you to drink alcohol (beer, wine, or hard liquor) regularly?*

I think regular alcohol use by people my age is very wrong

Answered 'Very wrong' or 'Wrong' to the question, *How wrong do you think it is for someone your age to drink alcohol (beer, wine, or hard liquor) regularly?*

People face great risk from daily alcohol use

Answered great risk to the question, How much do you think people risk harming themselves (physically or in other ways) if they have one or two

Ever rode in a car with a drinking driver

Answered 'Yes' to the question, Have you ever ridden in a car driven by someone who had been drinking alcohol?

Drug use

Ever used marijuana

Answered 'Yes' to the question, Have you ever used marijuana?

First used marijuana before age 11

Answered '10 years old' or younger to the question, How old were you when you tried marijuana for the first time?

Current marijuana use

Answered '1 or 2 times' or more to the question, *During the past 30 days, how many times did you use marijuana?*

Ever used a prescription drug without a doctor's prescription

Answered 'Yes' to the question, *Have you ever taken a prescription drug* (such as OxyContin, Percocet, Vicodin, codeine, Adderall, Ritalin, or Xanax) without a doctor's prescription?

Ever used a painkiller to get high

Answered 'Yes' to the question, Have you ever used a pain killer to get high, like Vicodin, OxyContin (also called Oxy or OC), or Percocet (also called Percs)?

Ever used cocaine

Answered 'Yes' to the question, *Have you ever used any form of cocaine, including powder, crack, or freebase?*

Ever used inhalants

Answered 'Yes' to the question, Have you ever sniffed glue, or breathed the contents of spray cans, or inhaled any paints or sprays to get high?

Ever used illegal injection drugs

Answered 'Yes' to the question, *Have you ever used a needle to inject any illegal drug into your body?*

Sexual Activity

Ever had sexual intercourse

Answered 'Yes' to the question, Have you ever had sexual intercourse?

Had sexual intercourse before age 11

Answered '10 years old' or younger to the question, *How old were you when you had sexual intercourse for the first time?*

Had sexual intercourse with three or more people in lifetime

Answered '3 people' or more to the question, With how many people have you ever had sexual intercourse?

Used a condom (among those who ever had sexual intercourse)

Answered 'Yes' to the question, *The last time you had sexual intercourse, did you or your partner use a condom?*

- among those who -

Answered 'Yes' to the question, Have you ever had sexual intercourse?

Taught about HIV/AIDS

Answered 'Yes' to the question, Have you ever been taught about AIDS or HIV infection in school?

Body Weight and Weight Control

Self-described as slightly or very overweight

Answered 'Very overweight' or 'Slightly overweight' to the question, *How do you describe your weight?*

Trying to lose weight

Answered 'Lose weight' to the question, Which of the following are you trying to do about your weight?

Ever fasted to lose weight

Answered 'Yes' to the question, Have you ever gone without eating for 24 hours or more (also called fasting) to lose weight or to keep from gaining weight?

Ever vomited or used laxatives to lose weight

Answered 'Yes' to the question, Have you ever vomited or taken laxatives to lose weight or to keep from gaining weight?

Physical Activity

No physical activity in the past week

Answered '0 days' to the question, During the past 7 days, on how many days were you physically active for a total of at least 60 minutes per day? (Add up all the time you spend in any kind of physical activity that increases your heart rate and makes you breathe hard some of the time.)

Physically active five days per week

Answered '5 days' or more to the question, During the past 7 days, on how many days were you physically active for a total of at least 60 minutes per day? (Add up all the time you spend in any kind of physical activity that increases your heart rate and makes you breathe hard some of the time.)

Daily physical activity

Answered '7 days' to the question, During the past 7 days, on how many days were you physically active for a total of at least 60 minutes per day? (Add up all the time you spend in any kind of physical activity that increases your heart rate and makes you breathe hard some of the time.)

At least one day/week of physical education

Answered '1 day' or more to the question, In an average week when you are in school, on how many days do you go to physical education (PE) classes?

Daily physical education at school

Answered '5 days' to the question, *In an average week when you are in school,* on how many days do you go to physical education (PE) classes?

Resiliency/Protective Factors

Gets mostly A's in school

Answered 'Mostly A's' to the question, *During the past 12 months, how would you describe your grades in school?*

Unless otherwise noted, responses to other resiliency/protective factor questions refer to respondents who answered "Pretty much true" or "Very much true" to the questionnaire item indicated.



