

2018 Individual Quality Review

Metro Region Round 1 Findings

Metro1 Phone interviews and On-site: February 12 – February 22, 2018

Final Issued: April 25, 2018



Class Members: 157

Metro 1 Sample: 14 (9%)

Six Independent Case Management Agencies Represented in the Sample

A New Vision	1 in sample	A Step Above	4 in sample
Amigo	2 in sample	PEAK	2 in sample
Unidas	4 in sample	Unique Opportunities	1 in sample



Number Reviewed by Day and Residential Provider

	Day	Residential
A Better Way	1	
Abilities First		1
Adelante	12	9
Alegria		1
ARCA		3
LifeROOTS		



Class Members with Immediate or Special Needs

Individuals found to Need Immediate Attention: 4 People

Individuals for whom urgent health, safety, environment and/or abuse/neglect/exploitation issues were identified which the team is not successfully and actively in the process of addressing in a timely fashion

Individuals Needing Special Attention: 5 People

Individuals for whom issues have been identified that, if not (36% of sample) effectively addressed, are likely to become an urgent health and safety concern.

In 2017 the Metro sample had 9 Immediate Attention (35%) and 9 Special Attention (35%). (26 people in the sample)
In 2016 the Metro sample had 2 Immediate Attention (4%) and 9 Special Attention (18%). (49 people in the sample)
In 2015 there were 10 Immediate Attention (20%); 16 Special Attention (32%) and 2 IRs filed (4%). (50 people in the sample)
In 2014 there were 5 Immediate Attention (11%), 6 Special Attention (13%) and 1 IR filed (2%). (47 people in the sample)
In 2013 there were 3 Immediate Attention (6%) and 12 Special Attention (26%). (47 people in the sample)
In 2011 there were 6 Immediate Attention (12%) and 9 Special Attention (18%). (50 people in the sample)
In 2010 there were 7 Immediate Attention (14%) and 10 Special Attention (20%). (49 people in the sample)
In 2009 there were 7 Immediate Attention (15%) and 13 Special Attention (28%). (47 people in the sample)
In 2007 there were 5 Immediate Attention (11%) and 10 Special Attention (21%). (47 people in the sample)
In 2007 there were 2 Immediate Attention (4%) and 5 Special Attention (10%). (49 people in the sample)
In 2006 there were 0 Immediate Attention and 8 Special Attention (16%). (49 people in the sample)
In 2005 there were 3 Immediate Attention (7%) and 7 Special Attention (16%). (43 people in the sample)



Findings by Area

2018 Individual Quality Review Metro 1 Report

	CASE MANAGEMENT									
2444	Question	2013 (sample=47)	2014 (sample=47)	2015 (sample=50)	2016 (sample=49)	2017 (sample=26)	2018 (sample=14)			
The second	24. Does the case manager "know" the person? CPRQ26; '17IQR#8c	98% Yes (46) 2% Partial (1)	89% Yes (42) 9% Partial (4) 2% No (1)	94% Yes (47) 6% Partial (3)	82% Yes (40) 16% Partial (8) 2% No (1)	69% Yes (18) 15% Many (4) 15% Need Impv (4)	79% Yes (11) 21% Many (3)			
	25. Does the case manager understand his/her role/job? CPRQ27 '17IQR#16	60% Yes (28) 40% Partial (19)	55% Yes (26) 45% Partial (21)	50% Yes (25) 50% Partial (25)	53% Yes (26) 47% Partial (23)	4% Yes (1) 58% Many (15) 38% Need Impv (10)	36% Yes (5) 36% Many (5) 29% Need Impv (4)			
	26. Did the case manager receive training on the topics needed to assist him/her in meeting the needs of this person? CPRQ28	81% Yes (38) 19% Partial (9)	72% Yes (34) 28% Partial (13)	84% Yes(42) 16% Partial (8)	78% Yes (38) 22% Partial (11)		71% Yes (10) 21% Many (3) 7% Need Impv (1)			
	27. Is the case manager available to the person? CPRQ29; '17IQR#16a	85% Yes (40) 15% Partial 97)	83% Yes (39) 17% Partial (8)	78% Yes (39) 22% Partial (11)	73% Yes (36) 27% Partial (13)	81% Yes (21) 12% Many (3) 8% Need Impv (2)	64% Yes (9) 29% Many (4) 7% Need Impv (1)			
	28. Was the case manager able to describe the person's health related needs? CPRQ30	74% Yes (35) 26% Partial (12)	68% Yes (32) 32% Yes (15)	60% Yes (30) 40% Partial (20)	71% Yes (35) 29% Partial (14)		79% Yes (11) 21% Many (3)			
Man work of the	29. Does the case manager have an appropriate expectation of growth for this person? CPRQ31	74% Yes (35) 26% Partial (12)	40% Yes (19) 57% Partial (27) 2% No (1)	62% Yes(31) 32% Partial (16) 6% No (3)	69% Yes (34) 29% Partial (14) 2% No (1)		57% Yes (8) 29% Many (4) 7% Need Impv (1) 7% No (1)			
	30. Does the case management record contain documentation that the case manager is monitoring and tracking the delivery of services as outlined in the ISP? CPRQ32; '17IQR#16b	30% Yes (14) 70% Partial (33)	28% Yes (13) 70% Partial (33) 2% No (1)	30% Yes(15) 68% Partial (34) 2% No (1)	24% Yes (12) 76% Partial (37)	8% Yes (2) 35% Many (9) 46% Need Impv (12) 12% No (3)	0% Yes (0) 43% Many (6) 57% Need Impv (8)			
	31. Does the case manager provide case management services at the level needed by this person? CPRQ33; '17IQR#16c	40% Yes (19) 60% Partial (28)	49% Yes (23) 49% Partial (23) 2% No (1)	30% Yes (15) 68% Partial (34) 2% No (1)	41% Yes (20) 59% Partial (29)	38% Yes (10) 31% Many (8) 31% Need Impv (8)	21% Yes (3) 29% Many (4) 50% Need Impv (7)			
STATE OF	32. Does the case manager receive the type and level of support needed to do his/her job? CPRQ34	85% Yes (40) 15% Partial (7)	81% Yes (38) 19% Partial (9)	86% Yes (43) 14% Partial (7)	84% Yes (41) 16% Partial (8)		64% Yes (9) 29% Many (4) 7% Need Impv (1)			



	EMPLO	OYMENT	'AND DA	Y		
Question	2013 (sample=47)	2014 (sample=47)	2015 (sample=50)	2016 (sample=49)	2017 (sample=26)	2018 (sample=14)
33. Does the direct services staff "know" the person? CPRQ35; '17IQR#8a	89% Yes (42) 11% Partial (5)	96% Yes (45) 4% Partial (2)	92% Yes (44) 8% Partial (4) (2 not scored)	96% Yes (45) 4% Partial (2) (2 not scored)	79% Yes (19) 13% Many (3) 8% Need Impv (2) (2 N/A)	93% Yes (13) 7% Need Impv (1)
34. Does the direct service staff have input into the person's ISP? CPRQ36	62% Yes (29) 32% Partial (15) 6% No (3)	64% Yes (30) 34% Partial (16) 2% No (1)	85% Yes (41) 15% Partial (7) (2 not scored)	85% Yes (40) 13% Partial (6) 2% No (1) (2 not scored)	Combined with Residential in #3a	86% Yes (12) 7% Need Impv (1) 7% No (1)
35. Did the direct service staff receive training on implementing this person's ISP? CPRQ37	79% Yes (37) 21% Partial (10)	81% Yes (38) 19% Partial (9)	88% Yes (42) 13% Partial (6) (2 not scored)	91% Yes (43) 9% Partial (4) (2 not scored)		64% Yes (9) 36% Many (5)
36. Was the direct service staff able to describe this person's health-related needs? CPRQ38	60% Yes (28) 36% Partial (17) 4% No (2)	62% Yes (29) 38% Partial (18)	54% Yes (26) 44% Partial (21) 2% No (1) (2 not scored)	70% Yes (33) 30% Partial (14) (2 not scored)	Combined with all Team in #21b	50% Yes (7) 21% Many (3) 29% Need Impv (4)
37. Was the direct service staff able to describe his/her responsibilities in providing daily care/supports to the person? CPRQ39	85% Yes (40) 15% Partial (7)	81% Yes (38) 19% Partial (9)	71% Yes (34) 29% Partial (14) (2 not scored)	91% Yes (43) 9% Partial (4) (2 not scored)	Combined with all Team in #23f	57% Yes (8) 36% Many (5) 7% Need Impv (1)
37a. Was the direct service staff able to provide specific information regarding the person's daily activities? CPRQ39a	96% Yes (45) 4% Partial (2)	87% Yes (41) 13% Partial (6)	94% Yes (45) 6% Partial (3) (2 not scored)	96% Yes (45) 4% Partial (2) (2 not scored)	Combined with all Team in #23f	93% Yes (13) 7% Many (1)
37b. Can the direct service staff describe his/her responsibilities in implementing this person's ISP, including outcomes, action plans, and WDSIs? CPRQ39b	89% Yes (42) 11% Partial (5)	89% Yes (42) 9% Partial (4) 2% No (1)	75% Yes (36) 25% Partial (12) (2 not scored)	91% Yes (43) 9% Partial (4) (2 not scored)	Combined with all Team in #23f	57% Yes (8) 21% Many (3) 21% Need Impv (3)



EMPL	OYMENT	AND DA	Y (conti	nued)		
Question	2013 (sample=47)	2014 (sample=47)	2015 (sample=50)	2016 (sample=49)	2017 (sample=26)	2018 (sample=14)
38. Did the direct service staff have training in the ISP process? CPRQ40	79% Yes (37) 19% Partial (9) 2% No (1)	70% Yes (33) 28% Partial (13) 2% No (1)	81% Yes (39) 17% Partial (8) 2% No (1) (2 not scored)	81% Yes (38) 19% Partial (9) (2 not scored)		71% Yes (10) 7% Many (1) 14% Need Impv (2) 7% No (1)
39. Did the direct service staff have training on the provider's complaint process and how to report abuse, neglect and exploitation? CPRQ41	85% Yes (40) 15% Partial (7)	83% Yes (39) 17% Partial (8)	83% Yes (40) 17% Partial (8) (2 not scored)	70% Yes (33) 30% Partial (14) (2 not scored)	Combined staff in 34d & 35a	64% Yes (9) 36% Many (5)
39a. Did the direct service staff have training on the provider's complaint process? CPRQ41a	89% Yes (42) 9% Partial (4) 2% No (1)	87% Yes (41) 11% Partial (5) 2% No (1)	94% Yes (45) 2% Partial (1) 4% No (2) (2 not scored)	87% Yes (41) 9% Partial (4) 4% No (2) (2 not scored)	Combined with Res staff in 34d	71% Yes (10) 7% Many (1) 21% Need Impv (3)
39b. Did the direct service staff have training on how and to whom to report abuse, neglect and exploitation? CPRQ41b	94% Yes (44) 6% Partial (3)	94% Yes (44) 6% Partial (3)	85% Yes (41) 15% Partial (7) (2 not scored)	79% Yes (37) 19% Partial (9) 2% No (1) (2 not scored)	Combined with Res staff in 35a	93% Yes (13) 7% Need Impv (1)
40. Does the direct service staff have an appropriate expectation of growth for this person? CPRQ42	85% Yes (40) 15% Partial (7)	60% Yes (28) 38% Partial (18) 2% No (1)	79% Yes (38) 19% Partial (9) 2% No (1) (2 not scored)	70% Yes (33) 28% Partial (13) 2% No (1) (2 not scored)	Combined with Res staff in 8d	36% Yes (5) 50% Many (7) 14% Need Impv (2)
41. Does the person's day/work environment generally clean, free of safety hazards and conducive to the work/activity intended? CPRQ43	96% Yes (45) 4% Partial (2)	94% Yes (44) 6% Partial (3)	94% Yes (45) 6% Partial (3) (2 not scored)	98% Yes (43) 2% Partial (1) (3 CND) (2 not scored)	Combined with Res in 24b	100% Yes (14)



	RES	IDENTL	AL			
Question	2013 (sample=47)	2014 (sample=47)	2015 (sample=50)	2016 (sample=49)	2017 (sample=26)	2018 (sample=14)
42. Does the residential direct services staff "know" the person? CPRQ44; '17IQR#8b	96% Yes (45) 4% Partial (2)	98% Yes (46) 2% Partial (1)	92% Yes(46) 8% Partial (4)	98% Yes (48) 2% Partial (1)	85% Yes (22) 8% Many (2) 8% Need Impv (2)	86% Yes (12) 14% Many (2)
43. Does the direct service staff have input into the person's ISP? CPRQ45	83% Yes (39) 11% Partial (5) 6% No (3)	81% Yes (38) 19% Partial (9)	94% Yes (47) 6% Partial (3)	88% Yes (43) 12% Partial (6)	Combined with Day staff in 3a	86% Yes (12) 7% Many (1) 7% Need Impv (1)
44. Did the direct service staff receive training on implementing this person's ISP? CPRQ46	87% Yes (41) 13% Partial (6)	94% Yes (44) 6% Partial (3)	88% Yes (44) 12% Partial (6)	94% Yes (46) 4% Partial (2) 2% No (1)		79% Yes (11) 14% Many (2) 7% Need Impv (1)
45. Is the residence safe for individuals (void of hazards)? CPRQ45	89% Yes (42) 11% No (5)	96% Yes (45) 4% No (2)	98% Yes (49) 2% No (1)	92% Yes (45) 8% No (4)	Combined with Day in 24b	86% Yes (12) 14% Many (2)
46. Was the residential direct service staff able to describe this person's health-related needs? CPRQ48	72% Yes (34) 28% Partial (13)	64% Yes (30) 34% Partial (16) 2% No (1)	60% Yes (30) 38% Partial (19) 2% No (1)	78% Yes (38) 22% Partial (11)	Combined with all Team in 21b	57% Yes (8) 29% Many (4) 14% Need Impv (2)
47. Was the direct service staff able to describe his/her responsibilities in providing daily care/supports to the person? CPRQ49	89% Yes (42) 11% Partial (5)	87% Yes (41) 13% Partial (6)	82% Yes (41) 18% Partial (9)	90% Yes (44) 10% Partial (5)	Combined with all Team in #23f	71% Yes (10) 29% Many (4)
47a. Was the direct service staff able to provide specific information regarding the person's daily activities? CPRQ49a	98% Yes (46) 2% Partial (1)	96% Yes (45) 4% Partial (2)	94% Yes (47) 6% Partial (3)	100% Yes (49)	Combined with all Team in #23f	86% Yes (12) 14% Many (2)
47b. Can the direct service staff describe his/her responsibilities in implementing this person's ISP, including outcomes, action plans, and WDSIs? CPRQ49b	91% Yes (43) 9% Partial (4)	89% Yes (42) 11% Partial (5)	84% Yes(42) 16% Partial (8)	90% Yes (44) 10% Partial (5)	Combined with all Team in #23f	64% Yes (9) 36% Many (5)



RE	SIDENT	IAL (cor	ntinued)			
Question	2013 (sample=47)	2014 (sample=47)	2015 (sample=50)	2016 (sample=49)	2017 (sample=26)	2018 (sample=14)
48. Did the residential direct service staff have training in the ISP process? CPRQ50	72% Yes (34) 21% Partial (10) 6% No (3)	77% Yes (36) 23% Partial (11)	78% Yes (39) 16% Partial (8) 6% No (3)	76% Yes (37) 22% Partial (11) 2% No (1)		64% Yes (9) 14% Many (2) 14% Need Impv (2) 7% No Comp (1)
49. Did the direct service staff have training on the provider's complaint process and how to report abuse, neglect and exploitation? CPRQ51	81% Yes (38) 19% Partial (9)	85% Yes (40) 15% Partial (7)	78% Yes(39) 22% Partial (11)	73% Yes (36) 27% Partial (13)	Combined staff in 34d & 35a	93% Yes (13) 7% Need Impv (1)
49a. Did the direct service staff have training on the provider's complaint process? CPRQ51a	87% Yes (41) 11% Partial (5) 2% No (1)	91% Yes (43) 9% Partial (4)	88% Yes (44) 8% Partial (4) 4% No (2)	88% Yes (43) 8% Partial (4) 4% No (2)	Combined with Day staff in 34d	93% Yes (13) 7% No Comp (1)
49b. Did the direct service staff have training on how and to whom to report abuse, neglect and exploitation? CPRQ51b	91% Yes (43) 9% Partial (4)	87% Yes (41) 13% Partial (6)	92% Yes (46) 6% Partial (3) 2% No (1)	84% Yes (41) 16% Partial (8)	Combined with Day staff in 35a	93% Yes (13) 7% Many (1)
50. Does the residential direct service staff have an appropriate expectation of growth for this person? CPRQ52	72% Yes (34) 28% Partial (13)	66% Yes (31) 32% Partial (15) 2% No (1)	66% Yes (33) 34% Partial (17)	82% Yes (40) 18% Partial (9)	Combined with Day staff in 8d	57% Yes (8) 43% Many (6)
51. Does the person's residential environment offer a minimal level of quality of life? CPRQ53	91% Yes (43) 9% Partial (4)	89% Yes (42) 11% Partial (5)	88% Yes (44) 12% Partial (6)	90% Yes (44) 10% Partial (5)	All live/day/work areas addressed in #24-#24f	86% Yes (12) 7% Many (1) 7% Need Impv (1)



	HEALTH							
Question	2013 (sample=47)	2014 (sample=47)	2015 (sample=50)	2016 (sample=49)	2017 (sample=26)	2018 (sample=14)		
52. Overall, were the team members interviewed able to describe the person's health-related needs? CPRQ54; '17IQR#21b	43% Yes (20) 57% Partial (27)	40% Yes (19) 60% Partial (28)	35% Yes(17) 65% Partial (32) (1 person not scored)	49% Yes (24) 51% Partial (25)	73% Yes (19) 19% Many (5) 8% Need Impv (2)	29% Yes (4) 57% Many (8) 14% Need Impv (2)		
53. Is there evidence that the IDT discussed the person's health related issues? CPRQ55; '17IQR#21	64% Yes (30) 36% Partial (17)	45% Yes (21) 55% Partial (26)	41% Yes (20) 59% Partial (29) (1 person not scored)	31% Yes (15) 69% Partial (34)	12% Yes (3) 69% Many (8) 19% Need Impv (5)	36% Yes (5) 36% Many (5) 29% Need Impv (4)		
54. Was the eChat updated timely? '17IQR#18g					23% Yes (6) 42% Many (11) 35% Need Impv (9)	64% Yes (9) 14% Many (2) 21% Need Impv (3)		
55. Are all of the individual's needed medical treatments timely received? 17IQR#19					23% Yes (6) 46% Many (12) 31% Need Impv (8)	29% Yes (4) 43% Many (6) 29% Need Impv (4)		
56. Does the individual receive routine/scheduled medical treatment? 17IQR#19a					56% Yes (14) 28% Many (7) 16% Need Impv (4) (1 CND)	36% Yes (5) 50% Many (7) 14% Need Impv (2)		
57. Does the individual receive medication as prescribed? 17IQR#19e					68% Yes (17) 8% Many (8) 24% Need Impv (6) (1 CND)	57% Yes (8) 29% Many (4) 14% Need Impv (2)		



	HEALTH (continued)						
Question	2013 (sample=47)	2014 (sample=47)	2015 (sample=50)	2016 (sample=49)	2017 (sample=26)	2018 (sample=14)	
58. Does my nurse provide oversight of health needs (i.e. weight records, vitals, lab reports, PRN medication use, seizure records) in order to ensure accuracy, identify and respond to new issues? '17IQR#20b					23% Yes (6) 12% Many (3) 62% Need Impv (16) 4% No (1)	36% Yes (5) 36% Many (5) 29% Need Impv (4)	
59. Are nursing services provided as needed by the individual? 17IQR#20					4% Yes (1) 35% Many (9) 62% Need Impv (16)	29% Yes (4) 29% Many (4) 36% Need Impv (5) 7% No Comp (1)	
60. Is the CARMP is accurate? '17IQR#21f					64% Yes (14) 9% Many (2) 27% Need Impv (6) (2 N/A, 2 CND)	38% Yes (5) 54% Many (7) 8% No (1) (1 N/A)	
61. Is the CARMP consistently implemented as intended?						83% Yes (10) 8% Many (1) 8% Need Impv (1) (2 N/A)	
62. Are the person's health supports/needs being adequately addressed? CPRQ56; '17IQR#19	36% Yes (17) 62% Partial (29) 2% No (1)	30% Yes (14) 70% Partial (33)	14% Yes(7) 82% Partial (40) 4% No (2) (1 person not scored)	12% Yes (6) 88% Partial (43)		7% Yes (1) 29% Many (4) 64% Need Impv (9)	



	AS	SESSME	NTS			
Question	2013 (sample=47)	2014 (sample=47)	2015 (sample=50)	2016 (sample=49)	2017 (sample=26)	2018 (sample=14)
63. Did the team consider what assessments the person needs and would be relevant to the team's planning efforts? CPRQ57	43% Yes (20) 57% Partial (27)	47% Yes (22) 53% Partial (25)	37% Yes (18) 63% Partial (31) (1 not scored)	45% Yes (22) 55% Partial (27)		29% Yes (4) 36% Many (5) 36% Need Impv (5)
64. Has the individual received all age and gender appropriate health screenings, in accordance with national best practice and/or as recommended by his/her PCP or other health care professionals? '17IQR#18a					27% Yes (7) 42% Many (11) 27% Need Impv (7) 4% No (1)	50% Yes (7) 21% Many (3) 21% Need Impv (3) 7% No (1)
65. Did the team arrange for and obtain the needed, relevant assessments? CPRQ58; '17IQR#18	38% Yes (18) 62% Yes (29)	28% Yes (13) 70% Partial (33) 2% No (1)	33% Yes (16) 67% Partial (33) (1 not scored)	24% Yes (12) 76% Partial (37)	4% Yes (1) 65% Many (17) 31% Need Impv (8)	29% Yes (4) 36% Many (5) 29% Need Impv (4) 7% No Comp (1)
66. Are the assessments adequate for planning? CPRQ59; '17IQR#4f	40% Yes (19) 60% Partial (28)	45% Yes (21) 53% Partial (25) 2% No (1)	22% Yes (11) 73% Partial (36) 4% No (2) (1 not scored)	14% Yes (7) 86% Partial (42)	15% Yes (4) 54% Many (14) 31% Need Impv (8)	14% Yes (2) 29% Many (4) 57% Need Impv (8)
67. Were the recommendations from assessments used in planning? CPRQ60; '17IQR#5	49% Yes (23) 51% Partial (24)	43% Yes (20) 53% Partial (25) 4% No (2)	22% Yes (11) 65% Partial (32) 12% No (6) (1 not scored)	20% Yes (10) 78% Partial (38) 2% No (1)	19% Yes (5) 38% Many (10) 42% Need Impv (11)	36% Yes (5) 21% Many (3) 29% Need Impv (4) 14% No (2)
68. For medical, clinical or health related rec's, has a DCF been completed if the individual and/or their guardian/health care decision maker have decided not to follow all or part of an order, rec, or suggestion? '17IQR#5c					14% Yes (2) 21% Many (3) 36% Need Impv (5) 29% No (4) (12 N/A)	11% Yes (1) 22% Many (2) 67% No (6) (5 N/A)



ADEQUACY O	F PLANN	ING AND	ADEQUA	CY OF S	ERVICES	
Question	2013 (sample=47)	2014 (sample=47)	2015 (sample=50)	2016 (sample=49)	2017 (sample=26)	2018 (sample=14)
69. Is there a document called an Individual Service Plan (ISP) that was developed within the past year? CPRQ61; '17IQR#9	100% Yes (47)	100% Yes (47)	100% Yes (49) (1 not scored)	100% Yes (49)	88% Yes (23) 12% Many (3)	100% Yes (14)
70. Was the ISP developed by an appropriately constituted IDT? CPRQ62; '17IQR#3	47% Yes (22) 53% Partial (25)	51% Yes (24) 49% Partial (23)	59% Yes (29) 41% Partial (20) (1 not scored)	55% Yes (27) 45% Partial (22)	38% Yes (10) 38% Many (10) 23% Need Impv (6)	36% Yes (5) 57% Many (8) 7% Need Impv (1)
71. For any team members not physically present at the IDT meeting, is there evidence of their participation in the development of the ISP? CPRQ63; '17IQR#3d	36% Yes (13) 47% Partial (17) 17% No (6) (11 N/A)	38% Yes (14) 54% Partial (20) 8% No (3) (10 N/A)	45% Yes (17) 37% Partial (14) 18% No (7) (11 N/A) (1 not scored)	34% Yes (12) 49% Partial (17) 17% No (6) (14 N/A)	57% Yes (12) 14% Many (3) 19% Need Impv (4) 10% No (2) (5 N/A)	64% Yes (9) 14% Many (2) 14% Need Impv (2) 7% No (1)
72. Does my ISP contain current and accurate information? '17IQR#6					15% Yes (4) 38% Many (10) 46% Need Impv (12)	43% Yes (6) 21% Many (3) 36% Need Impv (5)
73. Overall, does the long term vision show expectations for growth and skill building? CPRQ64; '17IQR#7b	64% Yes (30) 36% Partial (17)	53% Yes (25) 40% Partial (19) 6% No (3)	47% Yes (23) 45% Partial (22) 8% No (4) (1 not scored)	49% Yes (24) 51% Partial (25)	46% Yes (12) 19% Many (5) 35% Need Impv (9)	50% Yes (7) 29% Many (4) 14% Need Impv (2) 7% No (1)
74. Overall, does the ISP give adequate guidance to achieving the person's long-term vision? CPRQ65; '17IQR#7c	74% Yes (35) 26% Partial (12)	53% Yes (25) 43% Partial (20) 4% No (2)	49% Yes (24) 51% Partial (25) (1 not scored)	47% Yes (23) 49% Partial (24) 4% No (2)	31% Yes (8) 23% Many (6) 46% Need Impv (12)	50% Yes (7) 7% Many (1) 29% Need Impv (4) 14% No (2)
75. Is measurable data kept which verifies the consistent implementation of each of the action steps? '17IQR#12a					12% Yes (3) 35% Many (9) 46% Need Impv (12) 8% No (2)	7% Yes (1) 21% Many (3) 64% Need Impv (9) 7% No (1)



				~===		
Question	2013 (sample=47)	2014 (sample=47)	2015 (sample=50)	2016 (sample=49)	2017 (sample=26)	2018 (sample=14)
76. Does the data kept identify what the person does so a determination regarding progress/lack of progress? '17IQR#12b					4% Yes (1) 8% Many (2) 65% Need Impv (17) 23% No (6)	7% Yes (1) 14% Many (2) 50% Need Impv (7) 29% No (4)
77. Is each action step in the ISP implemented at a frequency that enables the person to learn new skills? '17IQR#12c					8% Yes (2) 15% Many (4) 65% Need Impv (17) 12% No (3)	7% Yes (1) 29% Many (4) 43% Need Impv (6) 21% No (3)
78. If the person is not successful in achieving actions steps, has the team tried to determine why, and change their approach if needed?					21% Yes (5) 8% Many (2) 63% Need Impv (15) 8% No (2) (1 N/A, 1 CND)	50% Yes (7) 36% Need Impv (5) 14% No (2)
79. If the person achieves action steps, does the team move to the next in the progression of steps or develops a new one? '17IQR#12c					26% Yes (6) 4% Many (1) 48% Need Impv (11) 22% No (5) (2 N/A, 1 CND)	14% Yes (2) 14% Many (2) 29% Need Impv (4) 43% No (6)
80. Has the person made measurable progress on actions steps during this past year?'17IQR#13b					0% Yes 23% Many (6) 62% Need Impv (16) 15% No (4)	14% Yes (2) 7% Many (1) 57% Need Impv (8) 21% No (3)
81. Overall, do the outcomes in the ISP include criteria by which the team can determine when the outcome(s) have been achieved? CPRQ67; '17IQR#7e	74% Yes (35) 17% Partial (8) 9% No (4)	45% Yes (21) 55% Partial (26)	35% Yes (17) 59% Partial (29) 6% No (3) (1 not scored)	22% Yes (11) 55% Partial (27) 22% No (11)	31% Yes (8) 8% Many (2) 50% Need Impv (13) 12% No (3)	21% Yes (3) 7% Many (1) 29% Need Impv (4) 43% No (6)



Question	2013 (sample=47)	2014 (sample=47)	2015 (sample=50)	2016 (sample=49)	2017 (sample=26)	2018 (sample=14)
82. Overall, are the ISP outcomes related to achieving the person's long-term vision? CPRQ68; '17IQR#7d	66% Yes (31) 34% Partial (16)	64% Yes (30) 36% Partial (17)	76% Yes (37) 20% Partial (10) 4% No (2) (1 not scored)	57% Yes (28) 41% Partial (20) 2% No (1)	42% Yes (11) 12% Many (3) 46% Need Impv (12)	57% Yes (8) 14% Many (2) 21% Need Impv (3) 7% No (1)
83. Overall, do the ISP outcomes address the person's major needs? CPRQ69; '17IQR#7g	66% Yes (31) 32% Partial (15) 2% No (1)	55% Yes (26) 38% Partial (18) 6% No (3)	43% Yes (21) 57% Partial (28) (1 not scored)	49% Yes (24) 45% Partial (22) 6% No (3)	35% Yes (9) 19% Many (5) 46% Need Impv (12)	50% Yes (7) 14% Many (2) 36% Need Impv (5)
84. Overall, are the Teaching and Support Strategies sufficient to ensure consistent implementation of the services planned? CPRQ71; '17IQR#7i	73% Yes (33) 24% Partial (11) 2% No (1) (2 N/A)	76% Yes (35) 24% Partial (11) (1 N/A)	78% Yes (38) 18% Partial (9) 4% No (2) (1 not scored)	57% Yes (27) 40% Partial (19) 2% No (1) (2 N/A)	15% Yes (4) 23% Many (6) 54% Need Impv (14) 8% No (2)	14% Yes (2) 21% Many (3) 50% Need Impv (7) 14% No (2)
85. Overall, are the recommendations and/or objectives/strategies of ancillary providers integrated into the ISP? CPRQ72; '17IQR#7m	89% Yes (42) 9% Partial (4) 2% No (1)	96% Yes (45) 4% No (2)	88% Yes (43) 12% Partial (6) (1 not scored)	86% Yes (42) 14% Partial (7)	15% Yes (4) 19% Many (5) 58% Need Impv (15) 8% No (2)	14% Yes (2) 36% Many (5) 36% Need Impv (5) 14% No (2)
86. Has the person made measurable progress in therapy this year? '17IQR#13a					8% Yes (2) 23% Many (6) 65% Need Impv (17) 4% No (1)	14% Yes (2) 36% Many (5) 43% Need Impv (6) 7% No (1)
87. If needed, does the ISP contain a specific Medical Emergency Response Plan (MERP)? CPRQ73b '17IQR#20c	73% Yes (33) 24% Partial (11) 2% No (1) (2 N/A)	76% Yes (35) 24% Partial (11) (1 N/A)	78% Yes (38) 18% Partial (9) 4% No (2) (1 not scored)	57% Yes (27) 40% Partial (19) 2% No (1) (2 N/A)	38% Yes (10) 31% Many (8) 31% Need Impv (8)	71% Yes (10) 14% Many (2) 14% Need Impv (2)
88. Does the ISP contain information regarding primary health (medical) care? CPRQ74	89% Yes (42) 9% Partial (4) 2% No (1)	96% Yes (45) 4% No (2)	88% Yes (43) 12% Partial (6) (1 not scored)	86% Yes (42) 14% Partial (7)		79% Yes (11) 14% Many (2) 7% Need Impv (1)



				,	·	
Question	2013 (sample=47)	2014 (sample=47)	2015 (sample=50)	2016 (sample=49)	2017 (sample=26)	2018 (sample=14)
88a. Does the ISP face sheet contain contact information for the PCP? CPRQ74a	94% Yes (44) 4% Partial (2) 2% No (1)	98% Yes (46) 2% Partial (1)	98% Yes (48) 2% No (1) (1 not scored)	94% Yes (46) 6% Partial (3)		86% Yes (12) 14% Many (2)
88b. Is the Healthcare coordinator's name and contact information listed in the ISP? CPRQ74b	94% Yes (44) 4% Partial (2) 2% No (1)	100% Yes (47)	90% Yes(44) 6% Partial (3) 4% No (2) (1 not scored)	86% Yes (42) 12% Partial (6) 2% No (1)		93% Yes (13) 7% Many (1)
89. Does the ISP reflect how the person will obtain prescribed medications? CPRQ76	94% Yes (44) 6% Partial (3)	94% Yes (44) 6% Partial (3)	92% Yes(45) 8% Partial (4) (1 not scored)	90% Yes (44) 8% Partial (4) 2% No (1)		100% Yes (14)
90. Does the ISP reflect how the person will get to work/day activities, shopping, and social activities? CPRQ75	82% Yes (18) 14% Partial (3) 9% No (1) (25 N/A)	73% Yes (11) 20% Partial (3) 7% No (1) (32 N/A)	85% Yes (11) 8% Partial (1) 8% No (1) (36 N/A) (1 not scored)	86% Yes (12) 14% Partial (2) (35 N/A)		36% Yes (5) 43% Many (6) 14% Need Impv (2) 7% No (1)
91. Does the ISP contain a list of adaptive equipment needed and who will provide it? CPRQ77; '17IQR#25a	48% Yes (20) 48% Partial (20) 5% No (2) (5 N/A)	36% Yes (16) 55% Partial (24) 9% No (4) (3 N/A)	39% Yes (18) 57% Partial (26) 4% No (2) (3 N/A) (1 not scored)	50% Yes (22) 45% Partial (20) 5% No (2) (5 N/A)	27% Yes (7) 27% Many (7) 42% Need Impv (11) 4% No (1)	36% Yes (5) 57% Many (8) 7% Need Impv (1)
92. Overall, is the ISP adequate to meet the person's needs? CPRQ78; '17IQR#7	15% Yes (7) 85% Partial (40)	15% Yes (7) 85% Partial (40)	8% Yes (4) 92% Partial (45) (1 not scored)	6% Yes (3) 94% Partial (46)	0% Yes 27% Many (7) 73% Need Impv (19)	0% Yes 43% Many (6) 57% Need Impv (8)



		/				
Question	2013 (sample=47)	2014 (sample=47)	2015 (sample=50)	2016 (sample=49)	2017 (sample=26)	2018 (sample=14)
93. Is the ISP being implemented? (If 92 is "3") CPRQ79 '17IQR#12	57% Yes (4) 43% Partial (3) (40 N/A)	71% Yes (5) 29% Partial (2) (40 N/A)	25% Yes (1) 75% Partial (3) (45 N/A) (1 not scored)	67% Yes (2) 33% Partial (1) (46 N/A)	0% Yes 19% Many (5) 77% Need Impv (20) 4% No (1)	(14 N/A)
94a. Is the ISP being implemented? (If 92 is "0", "1", or "2") CPRQ80a '17IQR#12	48% Yes (19) 50% Partial (20) 3% No (1) (7 N/A)	65% Yes (26) 35% Partial (14) (7 N/A)	31% Yes (14) 69% Partial (31) (4 N/A) (1 not scored)	26% Yes (12) 74% Partial (34) (3 N/A)	0% Yes 19% Many (5) 77% Need Impv (20) 4% No (1)	7% Yes (1) 36% Many (5) 57% Need Impv (8)
94b. Are current services adequate to meet the person's needs? CPRQ80b '17IQR#11	43% Yes (17) 58% Partial (23) (7 N/A)	55% Yes (22) 43% Partial (17) 3% No (1) (7 N/A)	29% Yes (13) 71% Partial (32) (4 N/A) (1 not scored)	20% Yes (9) 80% Partial (37) (3 N/A)	4% Yes (1) 54% Many (14) 42% Need Impv (11)	7% Yes (1) 36% Many (5) 57% Need Impv (8)
95. Overall, was the direct service staff trained on the implementation of this person's ISP? CPRQ81	70% Yes (33) 30% Partial (14)	79% Yes (37) 21% Partial (10)	80% Yes(39) 20% Partial (10) (1 not scored)	86% Yes (42) 14% Partial (7)		64% Yes (9) 29% Many (4) 7% Need Impv (1)
96. Overall, were the direct service staff able to describe their responsibilities in providing daily care/supports to the person? CPRQ82;	81% Yes (38) 19% Partial (9)	77% Yes (36) 23% Partial (11)	63% Yes (31) 37% Partial (18) (1 not scored)	86% Yes (42) 14% Partial (7)		64% Yes (9) 36% Many (5)
97. Overall, do the progress notes or other documentation in the record reflect the status of the outcomes and services of the key life areas stated in the ISP? CPRQ83	26% Yes (12) 74% Partial (35)	28% Yes (13) 72% Partial (34)	14% Yes (7) 82% Partial (40) 4% No (2) (1 not scored)	12% Yes (6) 84% Partial (41) 4% No (2)		0% Yes 21% Many (3) 57% Need Impv (8) 21% No (3)



EXPECTATIONS FOR	GROWT	H, QUAL	ITY OF I	IFE, SAT	ΓISFACTIO	ON
Question	2013 (sample=47)	2014 (sample=47)	2015 (sample=50)	2016 (sample=49)	2017 (sample=26)	2018 (sample=14)
98. Based on all of the evidence, has the person achieved progress in the past year? CPRQ84; '17IQR#13	77% Yes (36) 21% Partial (10) 2% No (1)	57% Yes (27) 40% Partial (19) 2% No (1)	47% Yes (23) 51% Partial (25) 2% No (1) (1 not scored)	41% Yes (20) 59% Partial (29)	0% Yes 35% Many (39) 65% Need Impv (17)	14% Yes (2) 43% Many (6) 36% Need Impv (5) 7% No (1)
99. Overall, does the IDT have an appropriate expectation of growth for this person? CPRQ85; '17IQR#8d	64% Yes (30) 36% Partial (17)	26% Yes (12) 72% Partial (34) 2% No (1)	41% Yes (20) 59% Partial (29) (1 not scored)	57% Yes (28) 43% Partial (21)	69% Yes (18) 15% Many (4) 15% Need Impv (4)	14% Yes (2) 79% Many (11) 7% Need Impv (1)
100. Was the person provided the assistance and support needed to participate meaningfully in the planning process? CPRQ86; '17IQR#1b	83% Yes (39) 15% Partial (7) 2% No (1)	70% Yes (32) 26% Partial (12) 4% No (2) (1 CND)	81% Yes (39) 19% Partial (9) (1 CND) (1 not scored)	78% Yes (38) 18% Partial (9) 4% No (2)	65% Yes (17) 27% Many (7) 8% Need Impv (2)	71% Yes (10) 21% Many (3) 7% No (1)
101. Is the person offered a range of opportunities for participation in each life area? CPRQ87	86% Yes (38) 14% Partial (6) (3 CND)	73% Yes (33) 27% Partial (12) (2 CND)	76% Yes (35) 22% Partial (10) 2% No (1) (3 CND) (1 not scored)	76% Yes (31) 24% Partial (10) (8 CND)		50% Yes (7) 21% Many (3) 21% Need Impv (3) 7% No (1)
102. Does the person have the opportunity to make informed choices? CPRQ88; '17IQR#30	86% Yes (19) 14% Partial (3) (25 CND)	75% Yes (12) 25% Partial (4) (31 CND)	71% Yes(12) 29% Partial (5) (32 CND) (1 not scored)	50% Yes (3) 50% Partial (3) (43 CND)	46% Yes (12) 35% Many (9) 19% Need Impv (5)	50% Yes (1) 50% Many (1) (12 CND)
102a. About where and with whom to live? CPRQ89; '17IQR#23c	94% Yes (15) 6% No (1) (31 CND)	93% Yes (13) 7% Partial (1) (33 CND)	73% Yes (8) 18% Partial (2) 9% No (1) (38 CND) (1 not scored)	75% Yes (3) 25% Partial (1) (45 CND)	33% Yes (1) 33% Need Impv (1) 33% No (1) (23 CND)	(14 CND)



EXPECTATIONS FOR GROWTH, QUALITY OF LIFE, SATISFACTION (cont'd)

	,,			,		
Question	2013 (sample=47)	2014 (sample=47)	2015 (sample=50)	2016 (sample=49)	2017 (sample=26)	2018 (sample=14)
102b. About where and with whom to work/spend his/her day? CPRQ90; '17IQR#23d	90% Yes (18) 10% Partial (2) (27 CND)	80% Yes (12) 20% Partial (3) (32 CND)	82% Yes (14) 18% Partial (3) (32 CND)	33% Yes (1) 67% Partial (2) (46 CND)	80% Yes (4) 20% Need Impv (1) (21 CND)	33% Yes (1) 33% Many (1) 33% Need Impv (1) (11 CND)
	(ZI CND)	,	(1 not scored)			
102c. About where and with whom to socialize/spend leisure time? CPRQ91	86% Yes (18) 14% Partial (3)	81% Yes (13) 19% Partial (3)	84% Yes (16) 11% Partial (2) 5% No (1)	100% Yes (3)		100% Yes (2)
	(26 CND)	(31 CND)	(30 CND) (1 not scored)	(46 CND)		(12 CND)
103. Does the evidence support that providers do not prevent the person from pursuing relationships and are respecting the	98% Yes (45) 2% Partial (1)	95% Yes (42) 5% Partial (2)	96% Yes (44) 4% Partial (2)	98% Yes (47) 2% Partial (1)	94% Yes (16) 6% Need Impv (1)	93% Yes (13)
rights of this person? CPRQ92; '17IQR#31f	(1 CND)	(3 CND)	(3 CND) (1 not scored)	(1 CND)	(7 N/A, 2 CND)	7% Need Impv (1)
104. Overall, were the direct service staff interviewed trained on the provider's complaint process? CPRQ93*	72% Yes (34) 28% Partial (13)	77% Yes (36) 23% Partial (11)	71% Yes (35) 29% Partial (14) (1 not scored)	55% Yes (27) 45% Partial (22)	Combined with all Team in 34d	71% Yes (10) 21% Many (3) 7% Need Impv (1)
105. Overall, were all team members interviewed trained or knowledgeable on how to report abuse, neglect and exploitation? CPR 93*; '17IQR#35a	72% Yes (34) 28% Partial (13)	77% Yes (36) 23% Partial (11)	71% Yes (35) 29% Partial (14) (1 not scored)	55% Yes (27) 45% Partial (22)	46% Yes (12) 27% Many (7) 27% Need Impv (7)	71% Yes (10) 29% Many (4)
106. Does this person and/or guardian have access to the complaint processes/procedures? CPRQ94	93% Yes (43) 4% Partial (2) 2% No (1) (1 CND)	91% Yes (41) 9% Partial (4) (2 CND)	90% Yes (43) 7% Partial (3) 4% No (2) (1 CND) (1 not scored)	91% Yes (43) 6% Partial (3) 2% No (1) (2 CND)		71% Yes (10) 14% Many (2) 14% No (2)
107. Does the individual have restrictions that should be reviewed by a Human Rights Committee? '17IQR#34h				A see III was a	54% Yes (14) 46% No (12)	57% Yes (8) 43% No (6)



EXPECTATIONS FOR GROWTH, QUALITY OF LIFE, SATISFACTION (cont'd)

Enti Lettitions I on one	O 11 111,	Q UIIIII		L, DITTE		(Colle a)
Question	2013 (sample=47)	2014 (sample=47)	2015 (sample=50)	2016 (sample=49)	2017 (sample=26)	2018 (sample=14)
108. If there are restrictions that should be reviewed by HRC, have the restrictions been reviewed (quarterly) and approved (annually) by the HRC? If no, describe why. '17IQR#34i					44% Yes (8) 28% Need Impv (5) 28% No (5) (8 N/A)	38% Yes (3) 50% Need Impv (4) 13% No (1) (6 N/A)
109. If there are restrictions that should be reviewed by HRC, is a plan to enable the individual to regain his/her rights and reduce or eliminate these restrictions? '17IQR#34j					0% Yes () 57% Need Impv (8) 43% No (6) (12 N/A)	0% Yes 100% No (8) (6 N/A)
110. Is the person protected from abuse, neglect and exploitation? '17IQR#35					38% Yes (10) 42% Many (11) 19% Need Impv (5)	64% Yes (9) 29% Many (4) 7% No (1)
111. Have all incidents of suspected abuse, neglect and exploitation been reported and investigated? '17IQR#35b					70% Yes (14) 5% Many (1) 25% Need Impv (5)	50% Yes (4) 13% Many (1) 38% Need Impv (3) 13% No (1) (6 N/A)
112. Is the individual safe? '17IQR#24					46% Yes (12) 46% Many (12) 8% Need Impv (2)	86% Yes (12) 14% Need Impv (2)
113. What is the level of participation of the legal guardian in this person's life and service planning? CPRQ 97; '17IQR#15a					54% Active (14) 23% Moderate (6) 19% Limited (5) 4% None (1)	14% Active (2) 50% Moderate (7) 36% Limited (5)
114. If the person is retired, does he/she have opportunities to engage in activities of interest during the day? CPRQ 100; '17IQR#29b					40% Yes (2) 40% Many (2) 20% No (1) (21 N/A)	50% Yes (1) 50% Need Impv (1) (12 N/A)



EXPECTATIONS FOR GROWTH, QUALITY OF LIFE, SATISFACTION (cont'd)

	· · · · · · · · · · · · · · · · · · ·			,		` ′
Question	2013 (sample=47)	2014 (sample=47)	2015 (sample=50)	2016 (sample=49)	2017 (sample=26)	2018 (sample=14)
115. Does the person have daily choices/appropriate autonomy over his/her life? CPRQ101 '17IQR#30	83% Yes (39) 15% Partial (7) 2% No (1)	81% Yes (38) 19% Partial (9)	82% Yes (40) 14% Partial (7) 4% No (2) (1 not scored)	80% Yes (39) 18% Partial (9) 2% No (1)	46% Yes (12) 35% Many (9) 19% Need Impv (5)	93% Yes (13) 7% Many (1)
116. Have the person's cultural preferences been accommodated? CPRQ102; '17IQR#31e	93% Yes (43) 7% Partial (3) (1 CND)	98% Yes (45) 2% Partial (1) (1 CND)	96% Yes (46) 4% Partial (2) (1 CND) (1 not scored)	96% Yes (47) 4% Partial (2)	83% Yes (20) 13% Many (3) 4% Need Impv (1) (1 N/A, 1 CND)	93% Yes (13) 7% Many (1)
117. Is the person treated with dignity and respect? CPRQ103; '17IQR#34c	70% Yes (33) 30% Partial (14)	74% Yes (35) 26% Partial (12)	61% Yes (30) 39% Partial (19) (1 not scored)	35% Yes (17) 65% Partial (32)	50% Yes (13) 31% Many (8) 19% Need Impv (5)	43% Yes (6) 43% Many (6) 14% Need Impv (2)
118. Does the person have food and drink available according to their specific nutritional needs and recommendations? CPRQ108; '17IQR#23e	100% Yes (45) (2 CND)	100% Yes (47)	100% Yes (49) (1 not scored)	100% Yes (49)	100% Yes (25) (1 CND)	100% Yes (14)
119. Does the person have sufficient personal money? CPRQ110 '17IQR#34f	91% Yes (42) 9% Partial (4) (1 CND)	94% Yes (44) 6% Partial (3)	96% Yes (45) 4% Partial (2) (2 CND) (1 not scored)	92% Yes (45) 6% Partial (3) 2% No (1)	96% Yes (25) 4% Many (1)	93% Yes (13) 7% Many (1)
120. Does the person get along with their day program/employment provider staff? CPRQ111	97% Yes (30) 3% Partial (1) (16 CND)	100% Yes (28) (19 CND)	100% Yes (33) (1 N/A, 15 CND) (1 not scored)	95% Yes (19) 5% Partial (1) (1 N/A, 28 CND)	Combined with all staff in #23a	100% Yes (9) (5 CND)
121. Does the person get along with their residential provider staff? CPRQ112	97% Yes (34) 3% Partial (1) (12 CND)	96% Yes (27) 4% Partial (1) (19 CND)	100% Yes (33) (16 CND) (1 not scored)	100% Yes (26) (23 CND)	Combined with all staff in #23a	100% Yes (11) (3 CND)



	7	ΓEAM PR	OCESS			
Question	2013 (sample=47)	2014 (sample=47)	2015 (sample=50)	2016 (sample=49)	2017 (sample=26)	2018 (sample=14)
122. Are the individual members of the IDT following up on their responsibilities? CPRQ 114; '17IQR#10	28% Yes (13) 72% Partial (34)	26% Yes (12) 74% Partial (35)	37% Yes (18) 63% Partial (31) (1 not scored)	18% Yes (9) 82% Partial (40)	31% Yes (8) 58% Many (15) 12% Need Impv (3)	21% Yes (3) 36% Many (5) 43% Need Impv (6)
123. If there is evidence of situations in which the team failed to reach a consensus on the person's service and support needs, has the team made efforts to build consensus? CPRQ 115; '17IQR#17c	69% Yes (11) 19% Partial (3) 13% No (2) (31 N/A)	53% Yes (8) 40% Partial (6) 7% No (1) (32 N/A)	50% Yes (6) 42% Partial (5) 8% No (1) (37 N/A) (1 not scored)	71% Yes (5) 29% Partial (2) (42 N/A)	57% Yes (4) 43% Many (3) (19 N/A)	100% Yes (4) (10 N/A)
124. Do records or facts exist to indicate that the team convened meetings as needed due to changed circumstances and/or needs? CPRQ 116; '17IQR#17d	69% Yes (27) 31% No (12) (7 N/A, 1 CND)	70% Yes (33) 30% No (14)	70% Yes(32) 30% No (14) (2 N/A, 1 CND) (1 not scored)	62% Yes (28) 38% No (17) (4 N/A)	75% Yes (15) 5% Many (1) 15% Need Impv (3) 5% No (1) (6 N/A)	57% Yes (8) 21% Many (3) 14% Need Impv (2) 7% No (1)
125. Is there adequate communication among team members between meetings to ensure the person's program can be/is being implemented? CPRQ117	77% Yes (36) 23% Partial (11)	85% Yes (40) 15% Partial (7)	80% Yes(39) 20% Partial (10) (1 not scored)	88% Yes (43) 12% Partial (6)		86% Yes (12) 7% Many (1) 7% Need Impv (1)
126. Do you recommend Dispute Resolution for this IDT? CPRQ118	6% Yes (3) 94% No (44)	6% Yes (3) 94% No (44)	2% Yes (1) 98% No (48) (1 not scored)	4% Yes (2) 96% No (47)		0% Yes 100% No (14)
127. Is there evidence or documentation of physical regression in the last year? CPRQ119 '17IQR#17d	26% Yes (12) 74% No (35)	37% Yes (17) 63% No (29) (1 CND)	35% Yes(17) 65% No (32) (1 not scored)	22% Yes (11) 78% No (38)	35% Yes (9) 65% No (17)	29% Yes (4) 71% No (10)



		TEAM P	ROCESS	(continu	ed)		
Ī	Question	2013 (sample=47)	2014 (sample=47)	2015 (sample=50)	2016 (sample=49)	2017 (sample=26)	2018 (sample=14)
	128. Is there evidence or documentation of behavioral or functional regression in the last year? CPRQ120; '17IQR14c		20% Yes (9) 80% No (36) (2 CND)	21% Yes (10) 79% No (38) (1 CND) (1 not scored)	21% Yes (10) 79% No (38) (1 CND)	15% Yes (4) 85% No (22)	21% Yes (3) 79% No (11)
	129. If #127 OR #128 is scored "Yes", is the IDT adequately addressing the regression? CPRQ121;	71% Yes (12) 29% Partial (5) (30 N/A)	70% Yes (14) 20% Partial (4) 10% No (2) (27 N/A)	52% Yes(11) 38% Partial (8) 10% No (2) (27 N/A, 1 CND) (1 not scored)	69% Yes (11) 25% Partial (4) 6% No (1) (33 N/A)	No direct correlation; would be a combination of #14b & #14d	50% Yes (3) 50% No (3) (8 N/A)
	130. Has the person changed residential/day services in the last year? CPRQ122	15% Yes (7) 85% No (40)	11% Yes (5) 89% No (42)	6% Yes (3) 94% No (46) (1 not scored)	18% Yes (9) 82% No (40)		21% Yes (3) 79% No (11)
	131. If #130 is Yes, was the change Planned by the IDT? CPRQ122a	90% Yes (9) 10% No (1) (37 N/A)	67% Yes (4) 33% Partial (2) (41 N/A)	50% Yes(1) 50% No (1) (47 N/A) (1 not scored)	63% Yes (5) 38% Partial (3) (41 N/A)		100% Yes (3) (11 N/A)
	132. If #130 is Yes, did the change meet the person's needs and/or preferences? CPRQ122b	90% Yes (9) 10% Partial (1) (37 N/A)	83% Yes (5) 17% Partial (1) (41 N/A)	100% Yes (3) (46 N/A) (1 not scored)	88% Yes (7) 13% No (1) (41 N/A)		100% Yes (3) (11 N/A)
	133. Has the IDT process been adequate for assessing, planning, implementing and monitoring of services for this person? CPRQ123; '17IQR#7n	28% Yes (13) 70% Partial (33) 2% No (1)	26% Yes (12) 74% Partial (35)	24% Yes (12) 76% Partial (37) (1 not scored)	24% Yes (12) 76% Partial (37)	4% Yes (1) 42% Many (11) 54% Need Impv (14)	0% Yes 36% Many (5) 64% Need Impv (9)



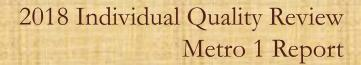
SU	PPORTI	ED EMPI	LOYMEN	NT		
Question	2013 (sample=47)	2014 (sample=47)	2015 (sample=50)	2016 (sample=49)	2017 (sample=26)	2018 (sample=14)
134. Does (Name) have a current Person Centered Assessment?						14% Yes (2) 7% Many (1) 79% Need Impv (11)
135. Did this assessment address vocational interests, abilities and needs? CPRQ126; '17IQR#26a	43% Yes (15) 57% No (20) (12 N/A)	35% Yes (13) 65% No (24) (10 N/A)	30% Yes (10) 70% No (23) (16 N/A) (1 not scored)	45% Yes (13) 55% No (16) (19 N/A) (1 not scored)	9% Yes (2) 22% Many (3) 22% Need Impv (5) 57% No (13) (3 N/A)	0% Yes 33% Need Impv (4) 67% No (9) (1 N/A)
136. Did the individual participate personally in the Person Centered Assessment?						7% Yes (1) 93% No (13)
137. Did the Guardian participate in the Person Centered Assessment?						14% Yes (2) 86% No (12)
138. Is the individual engaged in the Informed Choice Project?						0% Yes 100% No (14)
139. Has the individual been offered the opportunity to participate in work or job exploration including volunteer work and/or trial work opportunities? '17IQR#26e					0% Yes 9% Many (2) 26% Need Impv (6) 65% No (15) (3 N/A)	25% Yes (3) 75% No (9) (2 N/A)
140. If #139 is Yes, are these new experiences clearly documented in the ISP Work, Education and/or Volunteer History section?						0% Yes 67% Need Impv (2) 33% No (1) (11 N/A)
141. If #139 is No, is the individual trying new discovery experiences in the community to determine interests, abilities, skills and needs?						0% Yes 100% No (10) (4 N/A)



SUPPORTED EMPLOYMENT (continued)							
Question	2013 (sample=47)	2014 (sample=47)	2015 (sample=50)	2016 (sample=49)	2017 (sample=26)	2018 (sample=14)	
142. Has the Guardian had the opportunity to gain information on how the individual responded during job exploration activities such as volunteering and/or trial work experiences?						0% Yes 8% Many (1) 17% Need Impv (2) 75% No (9) (2 N/A)	
143. Has the individual received information regarding the range of employment options available to him/her? '17IQR#26c					4% Yes (1) 52% Need Impv (12) 43% No (10) (3 N/A)	0% Yes 8% Need Impv (1) 92% No (11) (2 N/A)	
144. Has the Guardian received information regarding the range of employment options available for the individual?						0% Yes 25% Need Impv (3) 75% No (9) (2 N/A)	
145. If there are barriers to employment, has the Team, including the individual, addressed how to overcome those barriers to employment and integrating clinical info., AT, & therapies as necessary '17IQR#27b					4% Yes (1) 13% Many (3) 9% Need Impv (2) 79% No (17)	0% Yes 8% Need Impv (1) 92% No (11) (2 N/A)	
146. If there are barriers to employment, has the Team addressed with the Guardian how to overcome those barriers to employment and integrating clinical info., AT, & therapies as necessary?						0% Yes 8% Many(1) 92% No (11) (2 N/A)	



SUPPO	ORTED E	MPLOYI	MENT (co	ntinued)		
Question	2013 (sample=47)	2014 (sample=47)	2015 (sample=50)	2016 (sample=49)	2017 (sample=26)	2018 (sample=14)
147. Has the individual participated in work or volunteer activities during the past year?						8% Yes (1) 75% Need Imp (9) 17% No (2) (2 N/A)
148. Has the individual identified what type of work or volunteer activities he/she would like to do?						0% Yes 8% Many (1) 25% Need Impv (3) 67% No (8) (2 N/A)
149. Does the Guardian support him/her working?						50% Yes (6) 50% No (6) (2 N/A)
150. Is (Name) is involved in the DVR Outreach Project?						0% Yes 100% No (14)
151. Is the individual engaged in Supported Employment? CPRQ129	28% Yes (9) 72% No (23) (15 N/A)	18% Yes (6) 82% No (28) (13 N/A)	18% Yes (5) 82% No (23) (21 N/A) (1 not scored)	23% Yes (6) 77% No (20) (22 N/A) (1 not scored)		8% Yes (1) 92% No (11) (2 N/A)
152. Is the individual Working in accordance with the following: CPRQ 130 '17IQR#28	13% Yes (4) 6% Partial (2) 81% No (26) (15 N/A)	12% Yes (4) 9% Partial (3) 79% No (27) (13 N/A)	11% Yes (3) 7% Partial (2) 82% No (23) (21 N/A) (1 not scored)	12% Yes (3) 12% Partial (3) 77% No (20) (22 N/A) (1 not scored)	0% Yes 10% Need Impv (2) 90% No (19) (5 N/A)	0% Yes 100% No (12) (2 N/A)
153. Does the person have a Career Development Plan? CPRQ128 17IQR#26e	0% Yes 24% Partial (8) 76% No (26) (13 N/A)	6% Yes (2) 9% Partial (3) 86% No (30) (12 N/A)	4% Yes (1) 21% Partial (6) 75% No (21) (21 N/A) (1 not scored)	4% Yes (1) 31% Partial (8) 65% No (17) (22 N/A) (1 not scored)	0% Yes 9% Many (2) 26% Need Impv (6) 65% No (15) (3 N/A)	0% Yes 100% No (2) (12 N/A)

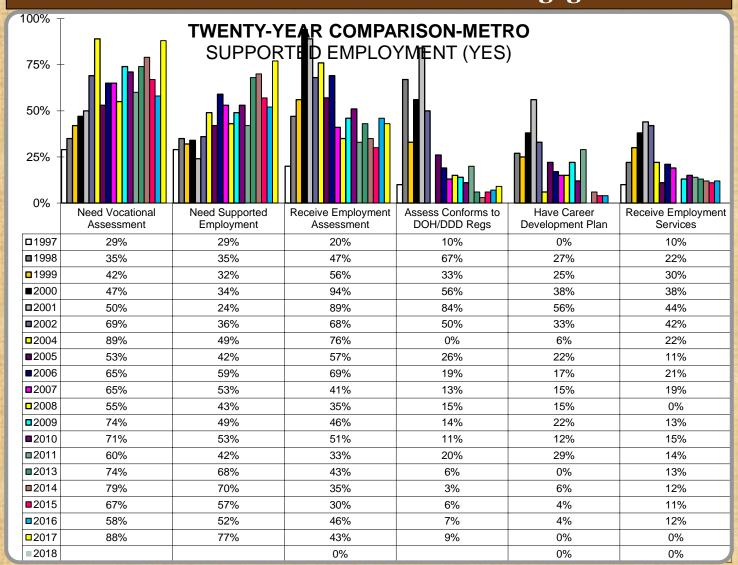




	SU	PPO	RTI	ED E	MP	LOY	MEN	NT -	Hist	toric	al S	cori	ng				
Question	2000	2001	2002	2004	2005	2006	2007	2008	2009	2010	2011	2013	2014	2015	2016	2017 IQR	2018 IQR
Need an employment assessment?	47%	50%	69%	89%	53%	65%	67%	55%	74%	71%	60%	74%	79%	67%	58%	88%	
Need supported employment?	34%	24%	36%	49%	42%	59%	53%	43%	49%	53%	42%	68%	70%	57%	52%	77%	
Receive supported employment assessment? 2018#135	94%	89%	68%	76%	57%	69%	42%	35%	46%	51%	33%	43%	35%	30%	46%	43%	0%
Assessment conforms to DOH Regulations?	56%	84%	50%	0%	26%	19%	12%	15%	14%	11%	20%	6%	3%	6%	7%	9%	
Has a Career Development Plan? 2018#153	38%	56%	33%	6%	22%	17%	15%	15%	22%	12%	29%	0%	6%	4%	4%	0%	0%
Is supported employment provided in line with requirements? 2018#152	38%	44%	42%	22%	11%	21%	19%	0%	13%	15%	14%	13%	12%	11%	12%	0%	0%



SUPPORTED EMPLOYMENT – Disengagement

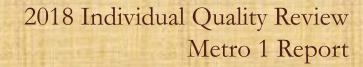




	В	EHAVIO:	R			
Question	2013 (sample=47)	2014 (sample=47)	2015 (sample=50)	2016 (sample=49)	2017 (sample=26)	2018 (sample=14)
154. Is the person considered by the IDT to need behavior services now? CPRQ131; '17IQR#5d	52% Yes (23) 48% No (21) (3 N/A)	56% Yes (25) 44% No (20) (2 N/A)	57% Yes (26) 43% No (20 (3 N/A) (1 not scored)	62% Yes (29) 38% No (18) (2 N/A)	38% Yes (10) 62% No (62)	43% Yes (6) 57% No (8)
155. Does the person need behavior services now? CPRQ132 '17IQR#11e	51% Yes (22) 49% No (21) (4 N/A)	55% Yes (26) 45% No (21)	52% Yes (24) 48% No (22) (3 N/A) (1 not scored)	60% Yes (29) 40% No (19) (1 N/A)	42% Yes (11) 58% Many (15)	50% Yes (7) 50% No (7)
156. Have behavioral assessments been completed? CPRQ133	72% Yes (18) 16% Partial (4) 12% No (3) (22 N/A)	70% Yes (19) 26% Partial (7) 4% No (1) (20 N/A)	59% Yes (16) 30% Partial (8) 10% No (3) (22 N/A) (1 not scored)	69% Yes (20) 31% Partial (9) (20 N/A)	Combined with #4a	29% Yes (2) 29% Many (2) 14% Need Impv (1) 29% No (2) (7 N/A)
157. Does the person have a positive behavior support plan developed out of the behavior assessments that meets the person's needs? CPRQ134 '17IQR#5g	79% Yes (19) 17% Partial (4) 4% No (1) (23 N/A)	70% Yes (19) 22% Partial (6) 7% No (2) (20 N/A)	54% Yes (14) 35% Partial (9) 16% No (3) (23 N/A) (1 not scored)	83% Yes (24) 17% Partial (5) (20 N/A)	70% Yes (16) 20% Many (2) 10% Need Impv (1) (16 N/A)	67% Yes (4) 33% No (2) (8 N/A)
158. Has the staff been trained on the Positive Behavior Support Plan? CPRQ135; '17IQR#10d	79% Yes (19) 17% Partial (4) 4% No (1) (23 N/A)	85% Yes (23) 7% Partial (2) 7% No (2) (20 N/A)	77% Yes (20) 19% Partial (5) 4% No (1) (23 N/A) (1 not scored)	90% Yes (26) 10% Partial (3) (20 N/A)	70% Yes (7) 20% Many (2) 10% Need Impv (2) (16 N/A)	60% Yes (3) 20% Many (1) 20% Need Impv (1) (9 N/A)



		BEHAVI	OR (con	tinued)			
Ī	Question	2013 (sample=47)	2014 (sample=47)	2015 (sample=50)	2016 (sample=49)	2017 (sample=26)	2018 (sample=14)
	159. If needed, does the person have a Behavior Crisis Intervention Plan that meets the person's needs? CPRQ 73a; '17IQR#5h	80% Yes (12) 20% Partial (3) (32 N/A)	84% Yes (16) 16% Partial (3) (28 N/A)	79% Yes(11) 21% Partial (3) (35 N/A) (1 not scored)	75% Yes (12) 25% Partial (4) (33 N/A)	83% Yes (5) 17% Many (1) (20 N/A)	75% Yes (3) 25% No (1) (10 N/A)
	160. Does the person receive behavioral services consistent with his/her needs? CPRQ 136 '17IQR#5i	68% Yes (17) 24% Partial (6) 8% No (2) (22 N/A)	70% Yes (19) 26% Partial (7) 4% No (1) (20 N/A)	58% Yes (15) 31% Partial (8) 12% No (3) (23 N/A) (1 not scored)	79% Yes (23) 21% Partial (6) (20 N/A)	55% Yes (6) 18% Many (2) 27% Need Impv (3) (15 N/A)	29% Yes (2) 29% Many (2) 43% No (3) (7 N/A)
	161. Are behavior support services integrated into the ISP? CPRQ 137; '17IQR#11d	50% Yes (12) 46% Partial (11) 4% No (1) (23 N/A)	37% Yes (10) 56% Partial (15) 7% No (2) (20 N/A)	23% Yes (6) 50% Partial (13) 27% No (7) (23 N/A) (1 not scored)	38% Yes (11) 59% Partial (17) 3% No (1) (20 N/A)	40% Yes (4) 10% Many (1) 50% Need Impv (5)	29% Yes (2) 14% Need Impv (1) 57% No (4) (7 N/A)

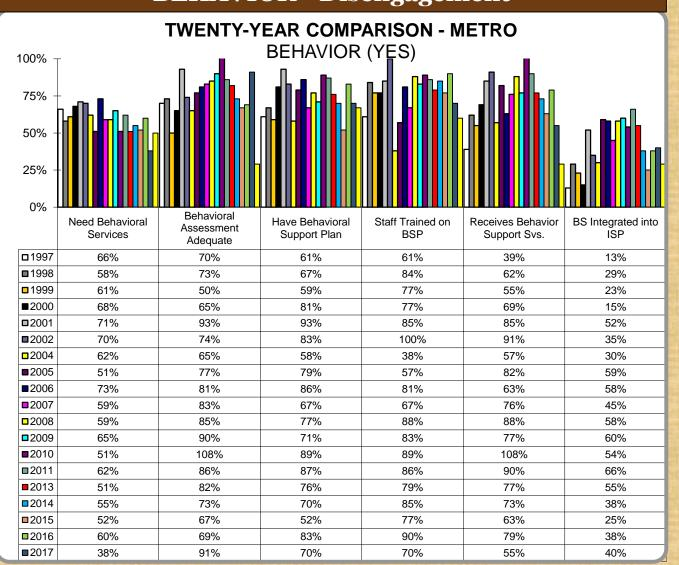




			BE	CHA	VIO	R -]	Hist	oric	al S	cori	ng						
Question	2000	2001	2002	2004	2005	2006	2007	2008	2009	2010	2011	2013	2014	2015	2016	2017 IQR	2018 IQR
Does the person need behavioral services?	68%	71%	70%	62%	51%	73%	59%	59%	65%	51%	62%	51%	55%	52%	60%	38%	50%
Have adequate behavioral assessments been completed?	65%	93%	74%	65%	77%	81%	83%	85%	90%	108%	86%	82%	73%	67%	69%	91%	29%
Does the person have a behavior support plan developed out of the behavior assessments that meet the person's needs?	81%	93%	83%	58%	79%	86%	67%	77%	71%	89%	87%	76%	70%	52%	83%	70%	67%
Have the staff been trained on the behavior support plan?	77%	85%	100%	38%	57%	81%	67%	88%	83%	89%	86%	79%	85%	77%	90%	70%	60%
Does the person receive behavioral services consistent with his/her needs?	69%	85%	91%	57%	82%	83%	76%	88%	77%	108%	90%	77%	73%	63%	79%	55%	29%
Are behavioral support services integrated into the ISP?	15%	52%	35%	30%	59%	58%	45%	58%	60%	54%	66%	55%	38%	25%	38%	40%	29%



BEHAVIOR- Disengagement





8% Need Impv (2)

(2 N/A)

ADAPTIVE EQU	IPMENT	/ AUGME	ENTATIVE	E COMMU	NICATIO	N
Question	2013 (sample=47)	2014 (sample=47)	2015 (sample=50)	2016 (sample=49)	2017 (sample=26)	2018 (sample=14)
162. Has the person received all adaptive equipment needed? CPRQ138; '17IQR#25b	83% Yes (34) 15% Partial (6) 2% No (1) (6 N/A)	86% Yes (37) 14% Partial (6) (4 N/A)	66% Yes (29) 34% Partial (15) (5 N/A) (1 not scored)	71% Yes (30) 29% Partial (12) (7 N/A)	48% Yes (12) 28% Many (7) 24% Need Impv (6) (1 N/A)	57% Yes (8) 29% Many (4) 14% Need Impv (2)
163. Has the person received all assistive technology needed? CPRQ139; '17IQR#25c	81% Yes (25) 16% Partial (5) 3% No (1) (16 N/A)	65% Yes (24) 35% Partial (13) (10 N/A)	76% Yes (25) 24% Partial (8) (16 N/A) (1 not scored)	76% Yes (28) 24% Partial (7) 5% No (2) (12 N/A)	57% Yes (8) 21% Many (3) 14% Need Impv (2) 7% No (1) (12 N/A)	75% Yes (9) 8% Many (1) 17% Need Impv (2) (2 N/A)
164. Do direct care staff know how to appropriately help the person use his/her equipment? '17IQR#25f					84% Yes (21) 4% Many (1) 12% Need Impv (3)	93% Yes (13) 7% Many (1)
165. Is the person's equipment and technology in good repair?'17IQR#25d					68% Yes (17) 20% Many (5) 12% Need Impv (3) (1 CND)	64% Yes (9) 21% Many (3) 14% Need Impv (2)
166. Is the person's equipment/technology available in all appropriate environments? '17IQR#25e					56% Yes (14) 24% Many (6) 20% Need Impv (5) (1 CND)	64% Yes (9) 36% Many (5)
167. Has the person received all communication assessments and services? CPRQ140 ; '17IQR#10b	84% Yes (36) 14% Partial (6)	81% Yes (34) 19% Partial (8)	66% Yes (31) 30% Partial (14)	81% Yes (38) 19% Partial (9)	88% Yes (21) 4% Many (1)	64% Yes (9) 36% Many (5)

(5 N/A)

4% No (2)

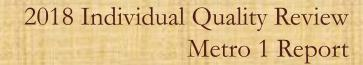
(2 N/A)

(1 not scored)

(2 N/A)

2% No (1)

(4 N/A)



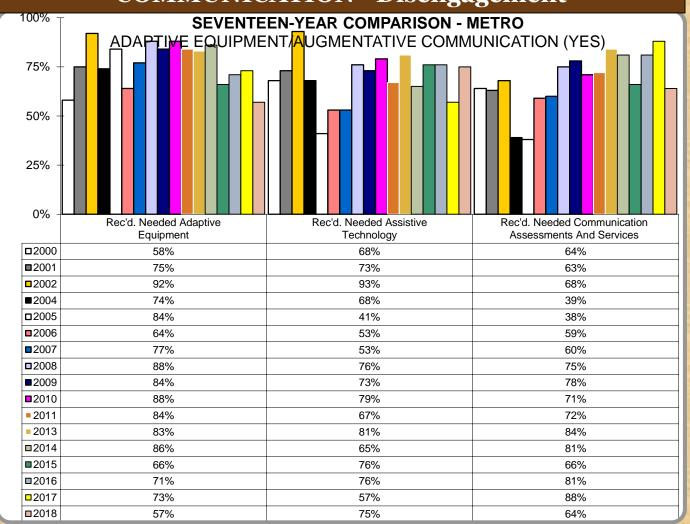


ADAPTIVE EQUIPMENT/AUGMENTATIVE COMMUNICATION - Historical Scoring

															B		
Question	2000	2001	2002	2004	2005	2006	2007	2008	2009	2010	2011	2013	2014	2015	2016	2017 IQR	2018 IQR
138. Has the person received all adaptive equipment needed?	58%	75%	92%	74%	84%	64%	77%	88%	84%	88%	84%	83%	86%	66%	71%	73%	57%
139. Has the person received all assistive technology needed?	68%	73%	93%	68%	41%	53%	53%	76%	73%	79%	67%	81%	65%	76%	76%	57%	75%
140. Has the person received all communication assessments and services needed?	64%	63%	68%	39%	38%	59%	60%	75%	78%	71%	72%	84%	81%	66%	81%	88%	64%

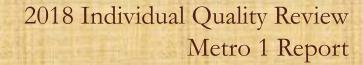


ADAPTIVE EQUIPMENT/AUGMENTATIVE COMMUNICATION - Disengagement





IND	IVIDUAI	L SERVIC	E PLANI	NING		
Question	2013 (sample=47)	2014 (sample=47)	2015 (sample=50)	2016 (sample=49)	2017 (sample=26)	2018 (sample=14)
168. Does the person have an ISP that addresses live, work/learn, fun/relationships and health/other that correlates with the person's desires and capabilities, in accordance with DOH Regulations? CPRQ141 '17IQR#70	96% Yes (45) 4% Partial (2)	94% Yes (44) 6% Partial (3)	98% Yes (48) 2% Partial (1) (1 not scored)	90% Yes (44) 8% Partial (4) 2% No (1)	92% Yes (24) 4% Need Impv (1) 4% No (1)	100% Yes (14)
169. Does the person have an ISP that contains a complete Vision Section that is based on a long-term view? CPRQ142 '17IQR#7a	79% Yes (37) 21% Partial (10)	57% Yes (27) 43% Partial (20)	53% Yes (26) 35% Partial (17) 12% No (6) (1 not scored)	53% Yes (26) 47% Partial (23)	50% Yes (13) 19% Many (5) 31% Need Impv (8)	43% Yes (6) 7% Many (1) 43% Need Impv (6) 7% No (1)
170. Does the person receive services and supports recommended in the ISP? CPRQ143; '17IQR#11a	81% Yes (38) 19% Partial (9)	81% Yes (38) 19% Partial (9)	67% Yes (33) 33% Partial (16) (1 not scored)	71% Yes (35) 29% Partial (14)	50% Yes (13) 31% Many (8) 19% Need Impv (5)	71% Yes (10) 14% Many (2) 14% Need Impv (2)
171. Does the person have adequate access to and use of generic services and natural supports? CPRQ144; '17IQR#33f	85% Yes (40) 15% Partial (7)	74% Yes (35) 23% Partial (11) 2% No (1)	80% Yes(39) 20% Partial (10) (1 not scored)	76% Yes (37) 24% Partial (12)	58% Yes (15) 23% Many (6) 19% Need Impv (5)	50% Yes (7) 50% Need Impv (7)
172. Is the person integrated into the community? CPRQ145; '17IQR#29g	81% Yes (38) 19% Partial (9)	64% Yes (30) 34% Partial (16) 2% No (1)	59% Yes (29) 35% Partial (17) 6% No (3) (1 not scored)	49% Yes (24) 51% Partial (25)	28% Yes (7) 16% Many (4) 40% Need Impv (10) 16% No (4)	21% Yes (3) 7% Many (1) 71% Need Impv (10)
173. Overall is the ISP adequate to meet the person's needs? CPRQ146; '17IQR#7	15% Yes (7) 85% Partial (40)	15% Yes (7) 85% Partial (40)	8% Yes(4) 92% Partial (45) (1 not scored)	6% Yes (3) 94% Partial (46)	0% Yes 27% Many (7) 73% Need Impv (19)	14% Yes (2) 29% Many (4) 50% Need Impv (7) 7% No (1)
174. Is the total program of the level of intensity adequate to meet this person's needs? CPRQ147; '17IQR#36	38% Yes (18) 62% Partial (29)	28% Yes (13) 72% Partial (34)	12% Yes (6) 86% Partial (42) 2% No (1) (1 not scored)	14% Yes (7) 86% Partial (42)	0% Yes 46% Many (12) 54% Need Impv (14)	0% Yes 43% Many (6) 57% Need Impv (8)



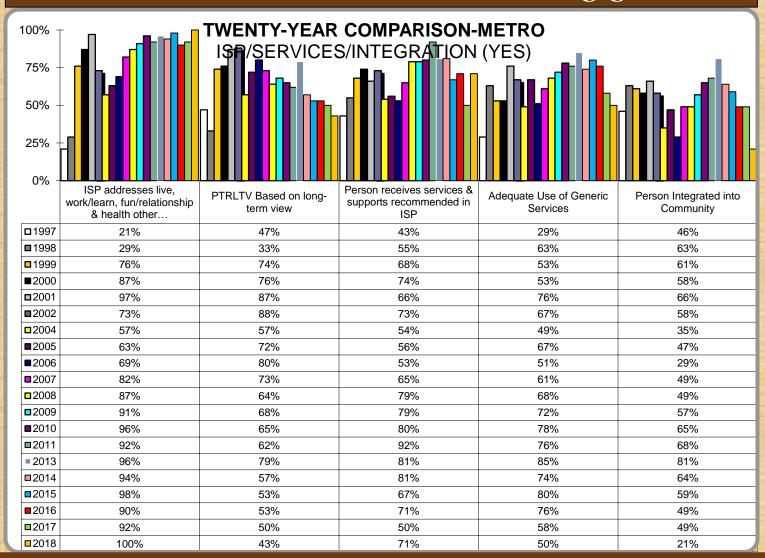


INDIVIDUAL SERVICE PLANNING – HISTORICAL SCORING

Question	2000	2001	2002	2004	2005	2006	2007	2008	2009	2010	2011	2013	2014	2015	2016	2017 IQR	2018 IQR
Does the person have an ISP that addresses living, learning/working and social/leisure	87%	97%	73%	57%	63%	69%	82%	87%	91%	96%	92%	96%	94%	97%	90%	92%	100%
Does the person have an ISP that contains a Progress Towards Reaching the Long Term Vision section that is based on a long-term view?	76%	87%	88%	57%	72%	80%	73%	64%	68%	65%	62%	79%	57%	50%	53%	50%	43%
Does the person receive services and supports recommended in the ISP?	74%	66%	73%	54%	56%	53%	65%	79%	79%	80%	92%	81%	81%	69%	71%	50%	71%
Does the person have adequate access to and use of generic services and natural supports?	53%	76%	67%	49%	67%	51%	61%	68%	72%	78%	76%	85%	74%	84%	76%	58%	50%
Is the person adequately integrated into the community?	58%	66%	58%	35%	47%	29%	49%	49%	57%	65%	68%	81%	64%	59%	49%	28%	21%



INDIVIDUAL SERVICE PLANNING- Disengagement





Thank you!

Lyn Rucker Community Monitor rpaltd@aol.com

Office: 785-258-2214

Cell: 785-366-6468

See also: www.jacksoncommunityreview.org