

New Mexico Department of Health 2023 Weekly Infectious Disease Report Week 42 October 15, 2023 - October 21, 2023

This report is prepared by the Epidemiology and Response Division (ERD) Infectious Disease Epidemiology Bureau (IDEB) for notifiable infectious diseases reported through the New Mexico Electronic Disease Surveillance Systems (NM-EDSS). NM-EDSS is a web-based system used by public health staff throughout the state to track investigations of suspected, probable and confirmed cases of notifiable infectious diseases. Data for the current year are provisional and subject to change upon the completion of ongoing disease investigations. Data for prior years are also subject to minor revisions due to corrections or identification of historical cases. Questions regarding the content of this report should be referred to the IDEB Surveillance Team at 505-827-0006.

Sexually Transmitted Diseases, Tuberculosis and HIV/AIDS data are currently reported through other systems. For information on these diseases, contact the responsible programs directly: Sexually Transmitted Diseases, 505-476-3636, Tuberculosis, 505-827-2471, HIV/AIDS, 505-476-3515.

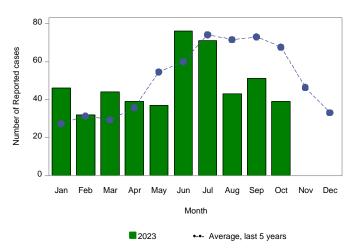
# Monthly Trends for Selected Notifiable Infectious Diseases As of October 21, 2023

Includes probable and confirmed cases only.

Data for the current year are provisional and may change significantly upon the completion of ongoing investigations.

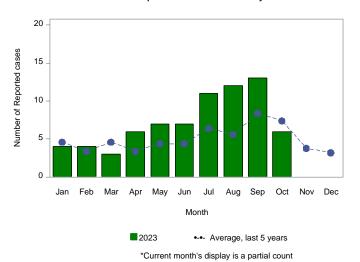
Data for prior years are also subject to minor revisions due to corrections or identification of historical cases.

### Number of Reported Cases of Campylobacteriosis by Month

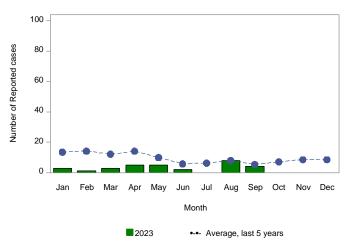


\*Current month's display is a partial count

#### Number of Reported Cases of Giardiasis by Month

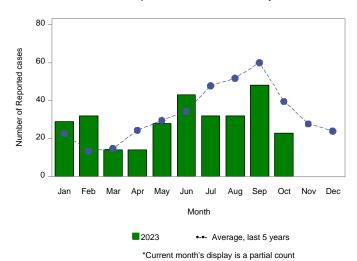


## Number of Reported Cases of Pertussis by Month

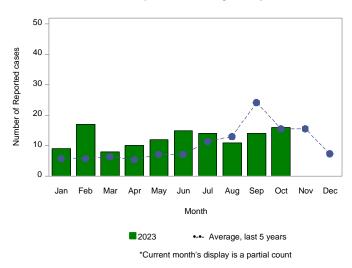


\*Current month's display is a partial count

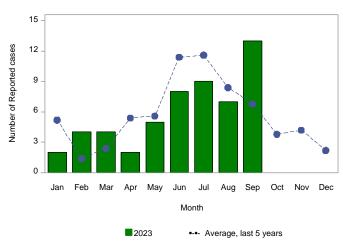
#### Number of Reported Cases of Salmonellosis by Month



#### Number of Reported Cases of Shigellosis by Month



## Number of Reported Cases of Shiga toxin-producing E. coli by Month



\*Current month's display is a partial count

# Summary of Notifiable Infectious Diseases Reported to the New Mexico Electronic Disease Surveillance System (NM-EDSS) As of October 21, 2023

Includes probable and confirmed cases only.

Data for the current year are provisional and may change significantly upon the completion of ongoing investigations.

Data for prior years are also subject to minor revisions due to corrections or identification of historical cases.

Condition	This week	5-year weekly average	Week diff	Last 4 weeks	5-year 4-week average	Last 4 weeks diff	YTD 2023	5-year YTD average	YTD diff	Total 2022	Total 2021
2019 Corona Virus	1652	2582	-930	5656	7953	-2297	39451	86325	-46874	302892	209916
Acute flaccid myelitis	0	0	0	0	0	0	0	0	0	0	0
Amebiasis	0	0	0	0	0	0	0	0	0	0	0
Anaplasma phagocytophilum	0	0	0	0	0	0	1	0	1	0	0
Botulism, foodborne	0	0	0	0	0	0	0	0	0	0	0
Botulism, infant	0	0	0	0	0	0	1	1	0	2	2
Botulism, wound	0	0	0	0	0	0	1	2	-1	1	4
Brucellosis	0	0	0	0	0	0	0	0	0	1	2
Campylobacteriosis	6	15	-9	54	68	-14	462	511	-49	592	681
Chikungunya Virus	0	0	0	0	0	0	0	1	-1	0	1
Chikungunya non-neuroinvasive disease	0	0	0	0	0	0	0	0	0	2	0
Cholera	0	0	0	0	0	0	1	0	1	0	2
Colorado Tick Fever	0	0	0	0	0	0	0	0	0	0	0
Cryptosporidiosis	0	2	-2	5	10	-5	56	63	-7	83	68
Cyclosporiasis	0	0	0	0	0	0	8	8	0	7	13
Cysticercosis (Taenia solium)	0	0	0	0	0	0	2	1	1	4	0
Dengue Fever	0	0	0	0	0	0	2	1	1	3	0
Ehrlichiosis, chaffeensis	0	0	0	0	0	0	0	0	0	0	0
Giardiasis	0	2	-2	11	7	4	74	52	22	66	44
Group A Streptococcus, invasive	4	6	-2	30	27	3	349	324	25	516	405
Group B Streptococcus, invasive	3	4	-1	21	18	3	173	200	-27	248	219
Haemophilus influenzae, invasive	0	1	-1	3	2	1	40	32	8	41	21
Hansen disease (Leprosy)	0	0	0	0	0	0	0	0	0	0	0
Hantavirus pulmonary syndrome	0	0	0	0	0	0	7	2	5	3	1
Hemolytic uremic synd,postdiarrheal	0	0	0	0	0	0	2	1	1	0	0
Hepatitis A, acute	0	1	-1	0	2	-2	5	31	-26	7	7
Hepatitis B Viral Infection, Perinatal	0	0	0	0	0	0	2	1	1	0	1
Hepatitis B virus infection, Chronic	0	4	-4	2	14	-12	121	115	6	150	131
Hepatitis B, acute	0	0	0	0	0	0	2	2	0	4	3
Hepatitis C Virus Infection, chronic or resolved*	64	53	11	204	213	-9	1850	2218	-368	2014	1969
Hepatitis C, acute	0	0	0	0	1	-1	5	12	-7	22	0
Hepatitis Delta co- or super-infection, acute	0	0	0	0	0	0	0	0	0	0	0
Hepatitis E, acute	0	0	0	0	0	0	1	1	0	2	0
Influenza-associated Pediatric Mortality	0	0	0	0	0	0	3	2	1	1	0
Legionellosis	1	1	0	5	4	1	24	20	4	32	23
Listeriosis	0	0	0	0	0	0	3	2	1	2	3

<sup>\*</sup>Data are affected by significant reporting delays

# Summary of Notifiable Infectious Diseases Reported to the New Mexico Electronic Disease Surveillance System (NM-EDSS) As of October 21, 2023

Includes probable and confirmed cases only.

Data for the current year are provisional and may change significantly upon the completion of ongoing investigations.

Data for prior years are also subject to minor revisions due to corrections or identification of historical cases.

Condition	This week	5-year weekly average	Week diff	Last 4 weeks	5-year 4-week average	Last 4 weeks diff	YTD 2023	5-year YTD average	YTD diff	Total 2022	Total 2021
Lyme disease	0	0	0	1	0	1	6	3	3	3	2
Malaria	0	0	0	0	0	0	1	2	-1	3	1
Measles (Rubeola)	0	0	0	0	0	0	0	0	0	0	1
Monkeypox	0	0	0	0	1	-1	0	10	-10	57	0
Multisystem Inflammatory Syndrome assoc COVID19	0	0	0	0	0	0	0	2	-2	0	7
Mumps	0	0	0	0	1	-1	0	10	-10	2	4
Necrotizing Fasciitis	0	0	0	0	1	-1	0	6	-6	7	11
Neisseria meningitidis, invasive (Mening. disease)	0	0	0	0	0	0	0	1	-1	0	1
Noroviruses	0	0	0	0	0	0	1	0	1	0	0
Pertussis	0	2	-2	0	5	-5	31	96	-65	48	31
Plague	0	0	0	0	0	0	0	1	-1	0	1
Q fever	0	0	0	0	0	0	0	2	-2	1	3
Rabies, animal	0	0	0	1	2	-1	16	15	1	11	8
Relapsing Fever (tick-borne)	0	0	0	0	0	0	0	0	0	0	0
Rubella	0	0	0	0	0	0	0	0	0	0	0
Salmonellosis	11	9	2	38	40	-2	292	328	-36	470	397
Shiga toxin-producing Escherichia coli (STEC)	0	1	-1	1	4	-3	55	61	-6	53	43
Shigellosis	5	4	1	24	19	5	123	101	22	253	126
Spotted Fever Rickettsiosis	0	0	0	0	0	0	2	1	1	0	0
Strep pneumoniae, invasive	4	5	-1	23	15	8	270	223	47	420	192
Streptococcal toxic-shock syndrome	0	0	0	0	0	0	0	0	0	0	0
Tetanus	0	0	0	0	0	0	0	0	0	0	0
Toxic-shock syndrome,staphylococcal	0	0	0	0	0	0	0	0	0	0	0
Tularemia, Human	0	0	0	0	0	0	0	1	-1	0	0
Typhoid Fever (S. enteritica typhi)	0	0	0	0	0	0	4	1	3	3	5
Typhoid fever (Salmonella typhi) - 2018 and prior	0	0	0	0	0	0	0	0	0	0	0
Varicella (Chickenpox)	0	1	-1	3	3	0	40	35	5	39	22
Vibriosis	1	0	1	1	1	0	1	6	-5	4	5
West Nile virus neuroinvasive disease	0	0	0	6	3	3	50	15	35	8	30
West Nile virus non-neuroinvasive disease	0	0	0	3	0	3	28	4	24	3	4
Yersiniosis (non pestis)	0	0	0	1	1	0	13	6	7	8	7
Zika virus disease, non-congenital	0	0	0	0	0	0	0	0	0	0	0