

New Mexico Department of Health 2023 Weekly Infectious Disease Report Week 22 May 28, 2023 - June 3, 2023

This report is prepared by the Epidemiology and Response Division (ERD) Infectious Disease Epidemiology Bureau (IDEB) for notifiable infectious diseases reported through the New Mexico Electronic Disease Surveillance Systems (NM-EDSS). NM-EDSS is a web-based system used by public health staff throughout the state to track investigations of suspected, probable and confirmed cases of notifiable infectious diseases. Data for the current year are provisional and subject to change upon the completion of ongoing disease investigations. Data for prior years are also subject to minor revisions due to corrections or identification of historical cases. Questions regarding the content of this report should be referred to the IDEB Surveillance Team at 505-827-0006.

Sexually Transmitted Diseases, Tuberculosis and HIV/AIDS data are currently reported through other systems. For information on these diseases, contact the responsible programs directly: Sexually Transmitted Diseases, 505-476-3611, Tuberculosis, 505-827-2500, HIV/AIDS, 505-476-3515.

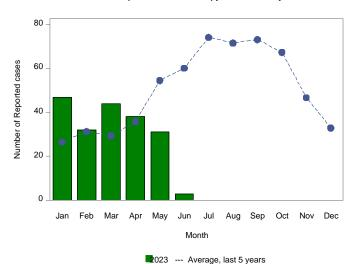
Monthly Trends for Selected Notifiable Infectious Diseases As of June 3, 2023

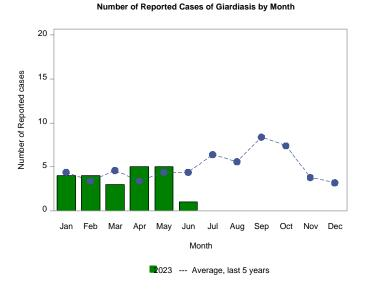
Includes probable and confirmed cases only.

Data for the current year are provisional and may change significantly upon the completion of ongoing investigations.

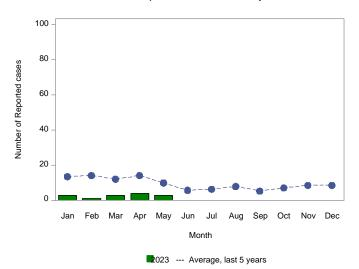
Data for prior years are also subject to minor revisions due to corrections or identification of historical cases.

Number of Reported Cases of Campylobacteriosis by Month

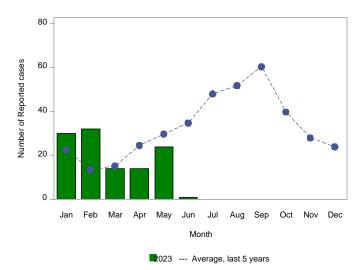




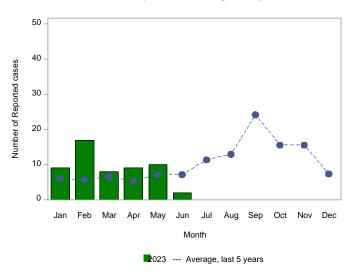
Number of Reported Cases of Pertussis by Month



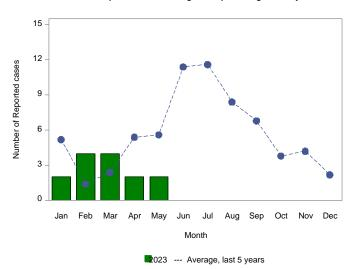
Number of Reported Cases of Salmonellosis by Month



Number of Reported Cases of Shigellosis by Month



Number of Reported Cases of Shiga toxin-producing E. coli by Month



Summary of Notifiable Infectious Diseases Reported to the New Mexico Electronic Disease Surveillance System (NM-EDSS) As of June 3, 2023

Includes probable and confirmed cases only.

Data for the current year are provisional and may change significantly upon the completion of ongoing investigations.

Data for prior years are also subject to minor revisions due to corrections or identification of historical cases.

Condition	This week	5-year weekly average	Week diff	Last 4 weeks	5-year 4-week average	Last 4 weeks diff	YTD 2023	5-year YTD average	YTD diff	Total 2022	Total 2021
2019 Corona Virus	314	1424	-1110	2380	4880	-2500	23812	49238	-25426	303045	209562
Acute flaccid myelitis	0	0	0	0	0	0	0	0	0	0	0
Amebiasis	0	0	0	0	0	0	0	0	0	0	0
Anaplasma phagocytophilum	0	0	0	1	0	1	1	0	1	0	0
Botulism, foodborne	0	0	0	0	0	0	0	0	0	0	0
Botulism, infant	0	0	0	1	0	1	1	1	0	2	2
Botulism, wound	0	0	0	0	0	0	0	0	0	1	5
Brucellosis	0	0	0	0	0	0	0	0	0	1	2
Campylobacteriosis	8	13	-5	32	50	-18	181	179	2	591	677
Chikungunya Virus	0	0	0	0	0	0	0	0	0	0	1
Chikungunya non-neuroinvasive disease	0	0	0	0	0	0	0	0	0	2	0
Cholera	0	0	0	0	0	0	0	0	0	0	1
Colorado Tick Fever	0	0	0	0	0	0	0	0	0	0	0
Cryptosporidiosis	2	1	1	3	5	-2	16	20	-4	82	66
Cyclosporiasis	0	0	0	0	0	0	0	1	-1	7	13
Cysticercosis (Taenia solium)	0	0	0	0	0	0	0	1	-1	4	0
Dengue Fever	0	0	0	0	0	0	0	0	0	3	0
Diphtheria	0	0	0	0	0	0	2	0	2	0	0
Ehrlichiosis, chaffeensis	0	0	0	0	0	0	0	0	0	0	0
Giardiasis	1	1	0	5	4	1	22	21	1	67	45
Group A Streptococcus, invasive	3	8	-5	9	32	-23	163	182	-19	456	403
Group B Streptococcus, invasive	2	5	-3	6	18	-12	63	94	-31	205	219
Haemophilus influenzae, invasive	2	1	1	2	3	-1	27	20	7	38	21
Hansen disease (Leprosy)	0	0	0	0	0	0	0	0	0	0	0
Hantavirus pulmonary syndrome	0	0	0	0	0	0	4	1	3	3	1
Hemolytic uremic synd,postdiarrheal	0	0	0	0	0	0	2	0	2	0	0
Hepatitis A, acute	0	1	-1	0	4	-4	4	23	-19	7	7
Hepatitis B Viral Infection, Perinatal	0	0	0	0	0	0	2	0	2	0	2
Hepatitis B virus infection, Chronic	2	3	-1	8	11	-3	102	59	43	140	131
Hepatitis B, acute	0	0	0	0	0	0	7	1	6	4	3
Hepatitis C Virus Infection, chronic or resolved*	29	42	-13	154	166	-12	900	886	14	1766	796
Hepatitis C, acute	0	0	0	0	1	-1	5	8	-3	22	0
Hepatitis Delta co- or super-infection, acute	0	0	0	0	0	0	0	0	0	0	0
Hepatitis E, acute	0	0	0	0	0	0	1	0	1	2	0
Influenza-associated Pediatric Mortality	0	0	0	1	0	1	3	2	1	1	0
Legionellosis	0	0	0	2	1	1	9	7	2	32	24
	_	_	_								

^{*}Data are affected by significant reporting delays

Summary of Notifiable Infectious Diseases Reported to the New Mexico Electronic Disease Surveillance System (NM-EDSS) As of June 3, 2023

Includes probable and confirmed cases only.

Data for the current year are provisional and may change significantly upon the completion of ongoing investigations.

Data for prior years are also subject to minor revisions due to corrections or identification of historical cases.

Condition	This week	5-year weekly average	Week diff	Last 4 weeks	5-year 4-week average	Last 4 weeks diff	YTD 2023	5-year YTD average	YTD diff	Total 2022	Total 2021
Listeriosis	0	0	0	0	0	0	1	1	0	2	3
Lyme disease	0	0	0	0	0	0	0	0	0	3	2
Malaria	0	0	0	0	0	0	1	1	0	3	1
Measles (Rubeola)	0	0	0	0	0	0	0	0	0	0	1
Monkeypox	0	0	0	0	0	0	0	0	0	57	0
Multisystem Inflammatory Syndrome assoc COVID19	0	0	0	0	0	0	0	1	-1	0	7
Mumps	0	0	0	0	1	-1	0	3	-3	3	4
Necrotizing Fasciitis	0	0	0	0	1	-1	0	3	-3	5	11
Neisseria meningitidis, invasive (Mening. disease)	0	0	0	0	0	0	0	0	0	0	1
Pertussis	1	2	-1	2	8	-6	14	66	-52	48	31
Plague	0	0	0	0	0	0	0	0	0	0	1
Q fever	0	0	0	0	0	0	0	1	-1	1	3
Rabies, animal	0	1	-1	1	2	-1	4	6	-2	11	8
Relapsing Fever (tick-borne)	0	0	0	0	0	0	0	0	0	0	0
Rubella	0	0	0	0	0	0	0	0	0	0	0
Salmonellosis	4	7	-3	21	27	-6	109	108	1	473	395
Shiga toxin-producing Escherichia coli (STEC)	0	2	-2	1	6	-5	15	21	-6	53	42
Shigellosis	5	2	3	9	7	2	50	32	18	255	126
Spotted Fever Rickettsiosis	0	0	0	0	0	0	0	0	0	0	0
Strep pneumoniae, invasive	1	4	-3	6	20	-14	190	149	41	350	193
Streptococcal toxic-shock syndrome	0	0	0	0	0	0	0	0	0	0	0
Tetanus	0	0	0	0	0	0	0	0	0	0	0
Toxic-shock syndrome,staphylococcal	0	0	0	0	0	0	0	0	0	0	0
Tularemia, Human	0	0	0	0	0	0	0	1	-1	0	0
Typhoid Fever (S. enteritica typhi)	0	0	0	0	0	0	2	0	2	3	5
Typhoid fever (Salmonella typhi) - 2018 and prior	0	0	0	0	0	0	0	0	0	0	0
Varicella (Chickenpox)	1	1	0	4	4	0	21	22	-1	39	22
Vibriosis	0	0	0	0	0	0	0	2	-2	4	5
West Nile virus neuroinvasive disease	0	0	0	0	0	0	0	1	-1	8	30
West Nile virus non-neuroinvasive disease	0	0	0	0	0	0	0	0	0	3	4
Yersiniosis (non pestis)	0	0	0	0	1	-1	7	3	4	8	7
Zika virus disease, non-congenital	0	0	0	0	0	0	0	0	0	0	0