

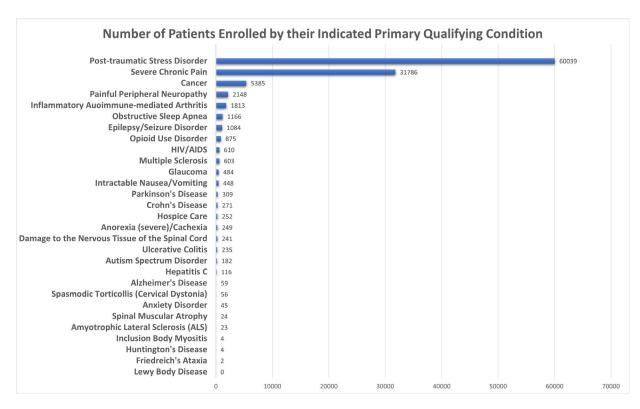
DAVID R. SCRASE, M.D. Acting Cabinet Secretary

Medical Cannabis Program Patient Statistics January 2023 Active Number of Enrolled Patients: 108,513

Number of Patients Enrolled by their Indicated Primary Qualifying Condition

Number of Fatients Linoned	by then
Alzheimer's Disease	59
Amyotrophic Lateral Sclerosis (ALS)	23
Anorexia (severe)/Cachexia	249
Autism Spectrum Disorder	182
Anxiety Disorder	45
Cancer	5,385
Crohn's Disease	271
Damage to the Nervous Tissue of the	
Spinal Cord	241
Epilepsy/Seizure Disorder	1,084
Friedreich's Ataxia	2
Glaucoma	484
Hepatitis C	116
HIV/AIDS	610
Hospice Care	252
Huntington's Disease	4

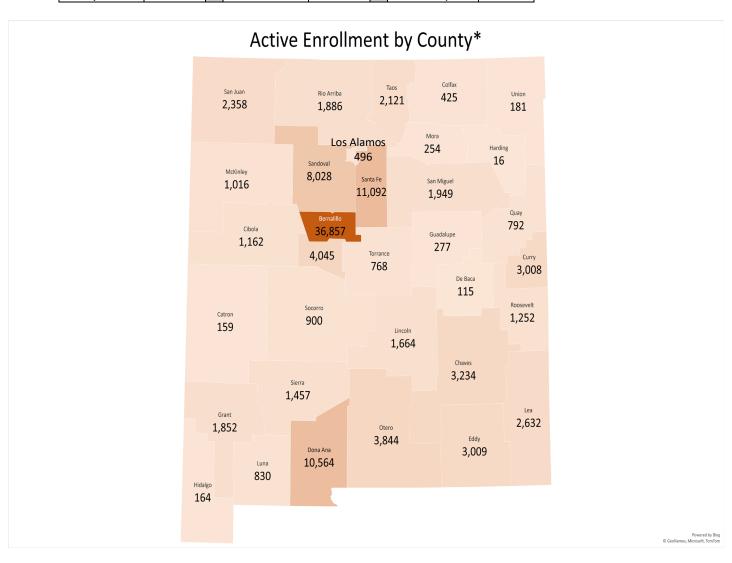
Inclusion Body Myositis	4
Inflammatory Autoimmune-mediated	
Arthritis	1,813
Intractable Nausea/Vomiting	448
Lewy Body Disease	0
Multiple Sclerosis	603
Obstructive Sleep Apnea	1,166
Opioid Use Disorder	875
Painful Peripheral Neuropathy	2,148
Parkinson's Disease	309
Post-Traumatic Stress Disorder	60,039
Severe Chronic Pain	31,786
Spasmodic Torticollis (Cervical Dystonia)	56
Spinal Muscular Atrophy	24
Ulcerative Colitis	235



MEDICAL CANNABIS DIVISION

Active Enrollment by County*

Bernalillo	36,857	Lea	2,637	Cibola	1,162	Mora	254
Santa Fe	11,092	San Juan	2,358	McKinley	1,015	Union	181
Dona Ana	10,584	Taos	2,121	Socorro	900	Hidalgo	164
Sandoval	8,028	San Miguel	1,949	Luna	830	Catron	159
Valencia	4,045	Rio Arriba	1,886	Quay	792	De Baca	115
Otero	3,844	Grant	1,852	Torrance	768	Harding	16
						Out of	
Chaves	3,234	Lincoln	1,664	Los Alamos	496	State	86
Eddy	3,009	Sierra	1,457	Colfax	425		
Curry	3,008	Roosevelt	1,252	Guadalupe	277		

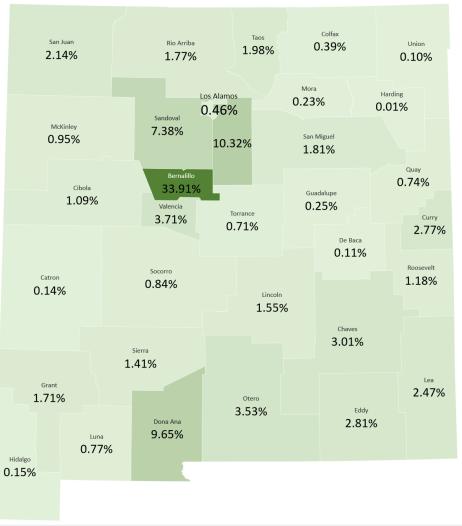


^{*}There were some out-of-state individuals enrolled in the program during a brief period in 2019-2020. The Table above includes these individuals, but the map does not. The statute has since changed, and out-of-state individuals who are legally enrolled in other governmental medical cannabis programs in the US can register and participate as reciprocal participants in New Mexico.

<u>Percentage of Patients Enrolled by County</u> (compared to overall patient enrollment)

This Map and the Table on the next page provide some population data by county as well as enrollment in the Medical Cannabis Program displayed by percentage.

Percentage of Patients Enrolled by County (compared to overall patient enrollment)



Powered by Bing
© GeoNames, Microsoft, TomTom

Percentage of Patients Enrolled by County (compared to overall patient enrollment)

		Country			Difference
		County		County MCD	County MCP Enrollment
		Population To	D 2022	County MCP	
	. "	Total State	December 2022	Enrollment to	compared to
	Overall	Population	MCP Enrollment	Total Enrollment	County
County	Population*	(Percentage)	by County	(Percentage)	Population
Bernalillo	681,666	32.36%	38033	33.91%	1.55%
Catron	3,623	0.17%	162	0.14%	-0.03%
Chaves	64,711	3.07%	3373	3.01%	-0.06%
Cibola	26,354	1.25%	1220	1.09%	-0.16%
Colfax	11,927	0.57%	443	0.39%	-0.17%
Curry	48,793	2.32%	3102	2.77%	0.45%
De Baca	1,673	0.08%	119	0.11%	0.03%
Dona Ana	221,262	10.50%	10821	9.65%	-0.86%
Eddy	58,418	2.77%	3155	2.81%	0.04%
Grant	27,007	1.28%	1920	1.71%	0.43%
Guadalupe	4,275	0.20%	279	0.25%	0.05%
Harding	638	0.03%	16	0.01%	-0.02%
Hidalgo	4,106	0.19%	164	0.15%	-0.05%
Lea	71,830	3.41%	2766	2.47%	-0.94%
Lincoln	19,939	0.95%	1743	1.55%	0.61%
Los Alamos	19,462	0.92%	514	0.46%	-0.47%
Luna	23,905	1.13%	858	0.77%	-0.37%
McKinley	70,824	3.36%	1060	0.95%	-2.42%
Mora	4,478	0.21%	257	0.23%	0.02%
Otero	67,967	3.23%	3954	3.53%	0.30%
Quay	8,197	0.39%	835	0.74%	0.36%
Rio Arriba	38,521	1.83%	1985	1.77%	-0.06%
Roosevelt	18,350	0.87%	1318	1.18%	0.30%
San Juan	123,312	5.85%	2404	2.14%	-3.71%
San Miguel	27,144	1.29%	2028	1.81%	0.52%
Sandoval	148,904	7.07%	8273	7.38%	0.31%
Santa Fe	151,946	7.21%	11460	10.22%	3.00%
Sierra	10,867	0.52%	1581	1.41%	0.89%
Socorro	16,541	0.79%	937	0.84%	
Taos	32,593	1.55%	2220	1.98%	0.43%
Torrance	15,486	0.74%	799	0.71%	-0.02%
Union	4,026	0.19%	189	0.17%	-0.02%
Valencia	77,574	3.68%	4166	3.71%	0.03%
Out of state	N/A	N/A		0.00%	
Totals	2,106,319	100.00%	112,154	100.00%	N/A

^{*}From the HSD Databook 2022, page 35: https://www.hsd.state.nm.us/2022-data-book/

HSD Data Book Source: U.S. Census Bureau, Populuation Estimates Progra (PEP), Vintage, 2020.

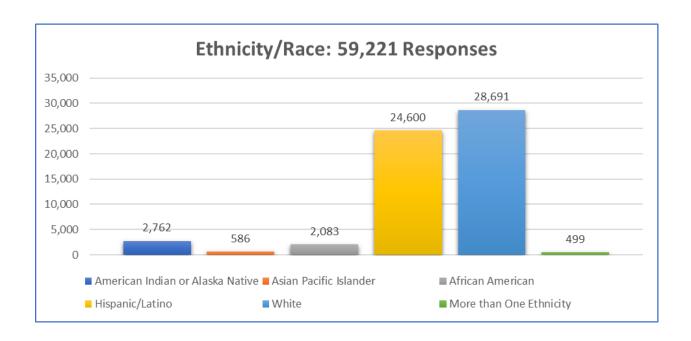
Retrieved from https://www.census.gov/programs-surveys/popest/technical-documentation/research/evaluation-estimates/2020-evaluation-estimates/2010s-county-detail.html, December 1, 2021

Demographics

The Medical Cannabis Program collects demographics through questions on the patient enrollment form. These demographic questions are optional. Each Chart/Graph will show the total number of people who participated and responded to the specific demographic question.

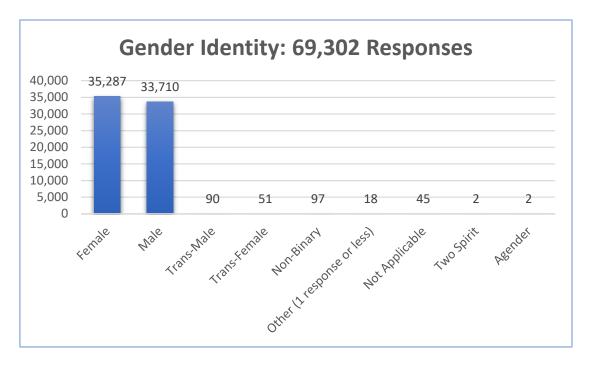
Ethnicity

Ethnicity	
American Indian or Alaska Native	2,762
Asian Pacific Islander	586
African American	2,083
Hispanic/Latino	24,600
White	28,691
More than One Ethnicity	499
Total	59,221



Gender Identity

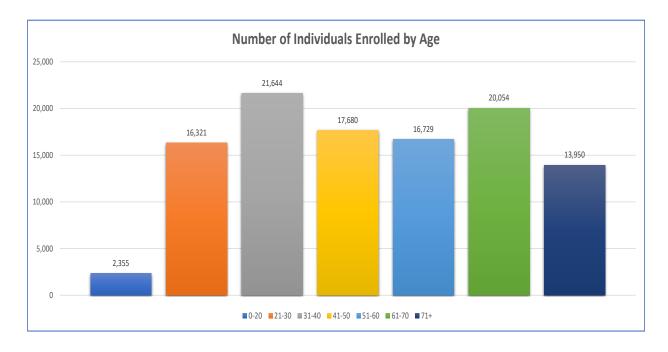
Gender Identity	
Female	35,287
Male	33,710
Trans-Male	90
Trans-Female	51
Non-Binary	97
Other (1 response or less)	18
Not Applicable	45
Two Spirit	2
Total	69,302

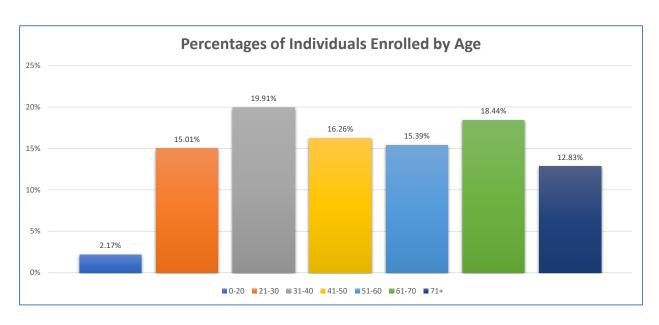


Note: The collection of the data for Gender Identity has changed during the course of several years. The specific questions used to gather this data have changed on the enrollment forms and is optional. This has resulted in data being collected in several different ways and may not always fully represent the current gender identification demographics. The current, two-part question about gender identity will help to improve this representation and meets the updated collection practices for gender identity.

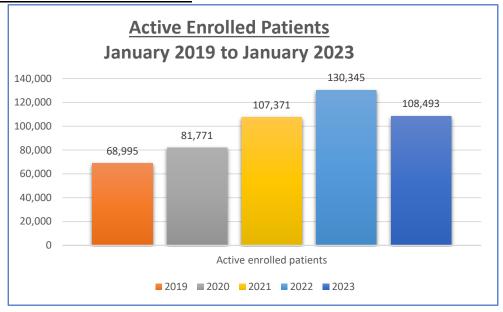
Age Ranges

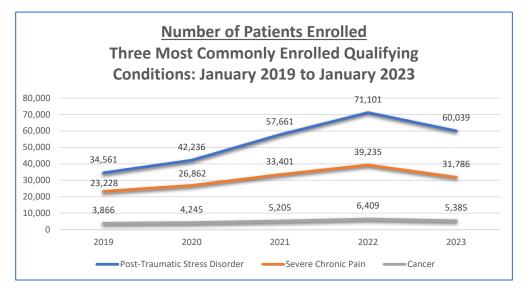
		- Caring Co
Age:	Number of Individuals Enrolled	Percentage of Individuals Enrolled
0-20	2,355	2.17%
21-30	16,321	15.01%
31-40	21,644	19.91%
41-50	17,680	16.26%
51-60	16,729	15.39%
61-70	20,054	18.44%
71+	13,950	12.83%
Total:	108,733	

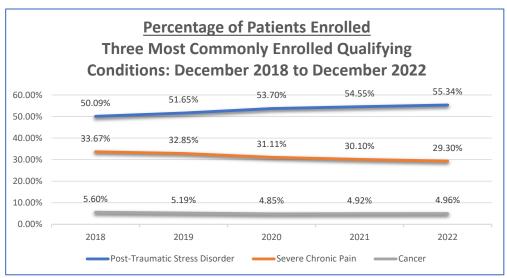




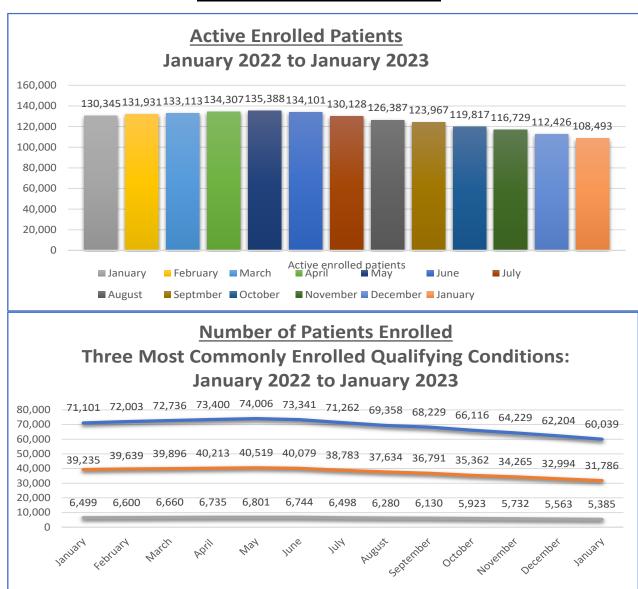
Five-Year Enrollment Trends

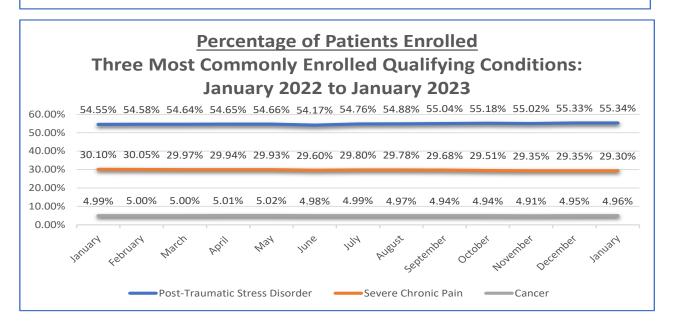






Monthly Enrollment Trends





Severe Chronic Pain

Post-Traumatic Stress Disorder